Citation: K. Hagiwara et al. (Particle Data Group), Phys. Rev. D 66, 010001 (2002) and 2003 partial update for edition 2004 (URL: http://pdg.lbl.gov)



J = 1

## THE Z BOSON

Revised January 2003 by C. Caso (University of Genova) and A. Gurtu (Tata Institute).

Precision measurements at the Z-boson resonance using electron-positron colliding beams began in 1989 at the SLC and at LEP. During 1989–95, the four CERN experiments made high-statistics studies of the Z. The availability of longitudinally polarized electron beams at the SLC since 1993 enabled a precision determination of the effective electroweak mixing angle  $\sin^2\overline{\theta}_W$  that is competitive with the CERN results on this parameter.

The Z-boson properties reported in this section may broadly be categorized as:

- The standard 'lineshape' parameters of the Z consisting of its mass,  $M_Z$ , its total width,  $\Gamma_Z$ , and its partial decay widths,  $\Gamma$ (hadrons), and  $\Gamma(\ell \overline{\ell})$  where  $\ell = e, \mu, \tau, \nu$ ;
- Z asymmetries in leptonic decays and extraction of Z couplings to charged and neutral leptons;
- The *b* and *c*-quark-related partial widths and charge asymmetries which require special techniques;
- Determination of Z decay modes and the search for modes that violate known conservation laws;
- Average particle multiplicities in hadronic Z decay;
- Z anomalous couplings.

Details on Z-parameter determination and the study of  $Z \rightarrow b\overline{b}, c\overline{c}$  at LEP and SLC are given in this note.

The standard 'lineshape' parameters of the Z are determined from an analysis of the production cross sections of these final states in  $e^+e^-$  collisions. The  $Z \to \nu \overline{\nu}(\gamma)$  state is identified directly by detecting single photon production and indirectly by subtracting the visible partial widths from the total width. Inclusion in this analysis of the forward-backward asymmetry of charged leptons,  $A_{FB}^{(0,\ell)}$ , of the  $\tau$  polarization,  $P(\tau)$ , and its forward-backward asymmetry,  $P(\tau)^{fb}$ , enables the separate determination of the effective vector  $(\overline{g}_V)$  and axial vector  $(\overline{g}_A)$  couplings of the Z to these leptons and the ratio  $(\overline{g}_V/\overline{g}_A)$  which is related to the effective electroweak mixing angle  $\sin^2\overline{\theta}_W$  (see the "Electroweak Model and Constraints on New Physics" Review).

Determination of the *b*- and *c*-quark-related partial widths and charge asymmetries involves tagging the *b* and *c* quarks. Traditionally this was done by requiring the presence of a prompt lepton in the event with high momentum and high transverse momentum (with respect to the accompanying jet). Precision vertex measurement with high-resolution detectors enabled one to do impact parameter and lifetime tagging. Neural-network techniques have also been used to classify events as *b* or non-*b* on a statistical basis using event–shape variables. Finally, the presence of a charmed meson  $(D/D^*)$  has been used to tag heavy quarks.

#### Z-parameter determination

LEP was run at energy points on and around the Z mass (88–94 GeV) constituting an energy 'scan.' The shape of the cross-section variation around the Z peak can be described by a Breit-Wigner ansatz with an energy-dependent

total width [1–3]. The **three** main properties of this distribution, viz., the **position** of the peak, the **width** of the distribution, and the **height** of the peak, determine respectively the values of  $M_Z$ ,  $\Gamma_Z$ , and  $\Gamma(e^+e^-) \times \Gamma(f\overline{f})$ , where  $\Gamma(e^+e^-)$  and  $\Gamma(f\overline{f})$  are the electron and fermion partial widths of the Z. The quantitative determination of these parameters is done by writing analytic expressions for these cross sections in terms of the parameters and fitting the calculated cross sections to the measured ones by varying these parameters, taking properly into account all the errors. Single-photon exchange  $(\sigma_{\gamma}^0)$  and  $\gamma$ -Z interference  $(\sigma_{\gamma Z}^0)$  are included, and the large  $(\sim 25 \%)$  initial-state radiation (ISR) effects are taken into account by convoluting the analytic expressions over a 'Radiator Function' [1–5] H(s, s'). Thus for the process  $e^+e^- \to f\overline{f}$ :

$$\sigma_f(s) = \int H(s, s') \ \sigma_f^0(s') \ ds' \tag{1}$$

$$\sigma_f^0(s) = \sigma_Z^0 + \sigma_\gamma^0 + \sigma_{\gamma Z}^0 \tag{2}$$

$$\sigma_{Z}^{0} = \frac{12\pi}{M_{Z}^{2}} \frac{\Gamma(e^{+}e^{-})\Gamma(f\overline{f})}{\Gamma_{Z}^{2}} \frac{s \Gamma_{Z}^{2}}{(s - M_{Z}^{2})^{2} + s^{2}\Gamma_{Z}^{2}/M_{Z}^{2}} (3)$$

$$0 - \frac{4\pi\alpha^{2}(s)}{(s - M_{Z}^{2})^{2} + s^{2}\Gamma_{Z}^{2}/M_{Z}^{2}} (4)$$

$$\sigma_{\gamma}^{0} = \frac{4\pi\alpha^{2}(s)}{3s} \ Q_{f}^{2} N_{c}^{f} \tag{4}$$

$$\sigma_{\gamma Z}^{0} = -\frac{2\sqrt{2}\alpha(s)}{3} \left(Q_{f}G_{F}N_{c}^{f}\mathcal{G}_{V}^{e}\mathcal{G}_{V}^{f}\right) \\ \times \frac{(s-M_{Z}^{2})M_{Z}^{2}}{(s-M_{Z}^{2})^{2}+s^{2}\Gamma_{Z}^{2}/M_{Z}^{2}}$$
(5)

where  $Q_f$  is the charge of the fermion,  $N_c^f = 3(1)$  for quark (lepton) and  $\mathcal{G}_V^f$  is the neutral vector coupling of the Z to the fermion-antifermion pair  $f\overline{f}$ .

HTTP://PDG.LBL.GOV Page 3 Created: 6/2/2003 17:56

Since  $\sigma_{\gamma Z}^0$  is expected to be much less than  $\sigma_Z^0$ , the LEP Collaborations have generally calculated the interference term in the framework of the Standard Model. This fixing of  $\sigma_{\gamma Z}^0$  leads to a tighter constraint on  $M_Z$  and consequently a smaller error on its fitted value.

In the above framework, the QED radiative corrections have been explicitly taken into account by convoluting over the ISR and allowing the electromagnetic coupling constant to run [9]:  $\alpha(s) = \alpha/(1 - \Delta \alpha)$ . On the other hand, weak radiative corrections that depend upon the assumptions of the electroweak theory and on the values of  $M_{\text{top}}$  and  $M_{\text{Higgs}}$  are accounted for by **absorbing them into the couplings**, which are then called the effective couplings  $\mathcal{G}_V$  and  $\mathcal{G}_A$  (or alternatively the effective parameters of the  $\star$  scheme of Kennedy and Lynn [10]).

 $\mathcal{G}_V^f$  and  $\mathcal{G}_A^f$  are complex numbers with a small imaginary part. As experimental data does not allow simultaneous extraction of both real and imaginary parts of the effective couplings, the convention  $g_A^f = \operatorname{Re}(\mathcal{G}_A^f)$  and  $g_V^f = \operatorname{Re}(\mathcal{G}_V^f)$  is used and the imaginary parts are added in the fitting code [4].

Defining

$$A_f = 2 \frac{g_V^f \cdot g_A^f}{(g_V^f)^2 + (g_A^f)^2}$$
(6)

the lowest-order expressions for the various lepton-related asymmetries on the Z pole are [6–8]  $A_{FB}^{(0,\ell)} = (3/4)A_eA_f$ ,  $P(\tau) = -A_{\tau}, P(\tau)^{fb} = -(3/4)A_e, A_{LR} = A_e$ . The full analysis takes into account the energy dependence of the asymmetries. Experimentally  $A_{LR}$  is defined as  $(\sigma_L - \sigma_R)/(\sigma_L + \sigma_R)$  where  $\sigma_{L(R)}$  are the  $e^+e^- \rightarrow Z$  production cross sections with left-(right)-handed electrons.

The definition of the partial decay width of the Z to  $f\overline{f}$ includes the effects of QED and QCD final state corrections

HTTP://PDG.LBL.GOV Page 4

as well as the contribution due to the imaginary parts of the couplings:

$$\Gamma(f\overline{f}) = \frac{G_F M_Z^3}{6\sqrt{2}\pi} N_c^f \left(\left|\mathcal{G}_A^f\right|^2 R_A^f + \left|\mathcal{G}_V^f\right|^2 R_V^f\right) + \Delta_{ew/\text{QCD}} \quad (7)$$

where  $R_V^f$  and  $R_A^f$  are radiator factors to account for final state QED and QCD corrections as well as effects due to nonzero fermion masses, and  $\Delta_{ew/QCD}$  represents the non-factorizable electroweak/QCD corrections.

#### S-matrix approach to the Z

While practically all experimental analyses of LEP/SLC data have followed the 'Breit-Wigner' approach described above, an alternative S-matrix-based analysis is also possible. The Z, like all unstable particles, is associated with a complex pole in the S matrix. The pole position is process independent and gauge invariant. The mass,  $\overline{M}_Z$ , and width,  $\overline{\Gamma}_Z$ , can be defined in terms of the pole in the energy plane via [11–14]

$$\overline{s} = \overline{M}_Z^2 - i\overline{M}_Z\overline{\Gamma}_Z \tag{8}$$

leading to the relations

$$\overline{M}_Z = M_Z / \sqrt{1 + \Gamma_Z^2 / M_Z^2}$$

$$\approx M_Z - 34.1 \text{ MeV}$$
(9)
$$\overline{\Gamma}_Z = \Gamma_Z / \sqrt{1 + \Gamma_Z^2 / M_Z^2}$$

$$\approx \Gamma_Z - 0.9 \text{ MeV} .$$
(10)

Some authors [15] choose to define the Z mass and width via

$$\overline{s} = (\overline{M}_Z - \frac{i}{2}\overline{\Gamma}_Z)^2 \tag{11}$$

HTTP://PDG.LBL.GOV

Created: 6/2/2003 17:56

which yields  $\overline{M}_Z \approx M_Z - 26$  MeV,  $\overline{\Gamma}_Z \approx \Gamma_Z - 1.2$  MeV.

The L3 and OPAL Collaborations at LEP (ACCIARRI 00Q and ACKERSTAFF 97C) have analyzed their data using the S-matrix approach as defined in Eq. (8), in addition to the conventional one. They observe a downward shift in the Z mass as expected.

## Handling the large-angle $e^+e^-$ final state

Unlike other  $f\overline{f}$  decay final states of the Z, the  $e^+e^-$  final state has a contribution not only from the s-channel but also from the t-channel and s-t interference. The full amplitude is not amenable to fast calculation, which is essential if one has to carry out minimization fits within reasonable computer time. The usual procedure is to calculate the non-s channel part of the cross section separately using the Standard Model programs ALIBABA [16] or TOPAZO [17] with the measured value of  $M_{\rm top}$ , and  $M_{\rm Higgs} = 150$  GeV and add it to the schannel cross section calculated as for other channels. This leads to two additional sources of error in the analysis: firstly, the theoretical calculation in ALIBABA itself is known to be accurate to  $\sim 0.5\%$ , and secondly, there is uncertainty due to the error on  $M_{\rm top}$  and the unknown value of  $M_{\rm Higgs}$  (100– 1000 GeV). These errors are propagated into the analysis by including them in the systematic error on the  $e^+e^-$  final state. As these errors are common to the four LEP experiments, this is taken into account when performing the LEP average.

## *Errors due to uncertainty in LEP energy determination* [18–23]

The systematic errors related to the LEP energy measurement can be classified as:

- The absolute energy scale error;
- Energy-point-to-energy-point errors due to the nonlinear response of the magnets to the exciting currents;
- Energy-point-to-energy-point errors due to possible higher-order effects in the relationship between the dipole field and beam energy;
- Energy reproducibility errors due to various unknown uncertainties in temperatures, tidal effects, corrector settings, RF status, *etc.*

Precise energy calibration was done outside normal data taking using the resonant depolarization technique. Run-time energies were determined every 10 minutes by measuring the relevant machine parameters and using a model which takes into account all the known effects, including leakage currents produced by trains in the Geneva area and the tidal effects due to gravitational forces of the Sun and the Moon. The LEP Energy Working Group has provided a covariance matrix from the determination of LEP energies for the different running periods during 1993–1995 [18].

### Choice of fit parameters

The LEP Collaborations have chosen the following primary set of parameters for fitting:  $M_Z$ ,  $\Gamma_Z$ ,  $\sigma_{hadron}^0$ , R(lepton),  $A_{FB}^{(0,\ell)}$ , where  $R(lepton) = \Gamma(hadrons)/\Gamma(lepton)$ ,  $\sigma_{hadron}^0 = 12\pi\Gamma(e^+e^-)\Gamma(hadrons)/M_Z^2\Gamma_Z^2$ . With a knowledge of these fitted parameters and their covariance matrix, any other parameter can be derived. The main advantage of these parameters is that they form the **least correlated** set of parameters, so that it becomes easy to combine results from the different LEP experiments.

HTTP://PDG.LBL.GOV Page 7 Created: 6/2/2003 17:56

Thus, the most general fit carried out to cross section and asymmetry data determines the **nine parameters**:  $M_Z$ ,  $\Gamma_Z$ ,  $\sigma_{\rm hadron}^0$ , R(e),  $R(\mu)$ ,  $R(\tau)$ ,  $A_{FB}^{(0,e)}$ ,  $A_{FB}^{(0,\mu)}$ ,  $A_{FB}^{(0,\tau)}$ . Assumption of lepton universality leads to a **five-parameter fit** determining  $M_Z$ ,  $\Gamma_Z$ ,  $\sigma_{\rm hadron}^0$ ,  $R({\rm lepton})$ ,  $A_{FB}^{(0,\ell)}$ .

## Combining results from LEP and SLC experiments

With steady increase in statistics over the years and improved understanding of the common systematic errors between LEP experiments, the procedures for combining results have evolved continuously [24]. The Line Shape Sub-group of the LEP Electroweak Working Group investigated the effects of these common errors and devised a combination procedure for the precise determination of the Z parameters from LEP experiments [25]. Using these procedures this note also gives the results after combining the final parameter sets from the four experiments and these are the results quoted as the fit results in the Z listings below. Transformation of variables leads to values of derived parameters like partial decay widths and branching ratios to hadrons and leptons. Finally, transforming the LEP combined nine parameter set to  $(M_Z, \Gamma_Z, \sigma^{\circ}_{\text{hadron}}, g^f_A)$  $g_V^f, f = e, \mu, \tau$ ) using the average values of lepton asymmetry parameters  $(A_e, A_\mu, A_\tau)$  as constraints, leads to the best fitted values of the vector and axial-vector couplings  $(g_V, g_A)$  of the charged leptons to the Z.

Brief remarks on the handling of common errors and their magnitudes are given below. The identified common errors are those coming from

(a) LEP energy calibration uncertainties, and

(b) the theoretical uncertainties in (i) the luminosity determination using small angle Bhabha scattering, (ii) estimating

the non-s channel contribution to large angle Bhabha scattering, (iii) the calculation of QED radiative effects, and (iv) the parametrization of the cross section in terms of the parameter set used.

#### Common LEP energy errors

All the collaborations incorporate in their fit the full LEP energy error matrix as provided by the LEP energy group for their intersection region [18]. The effect of these errors is separated out from that of other errors by carrying out fits with energy errors scaled up and down by ~ 10% and redoing the fits. From the observed changes in the overall error matrix the covariance matrix of the common energy errors is determined. Common LEP energy errors lead to uncertainties on  $M_Z$ ,  $\Gamma_Z$ , and  $\sigma^{\circ}_{hadron}$  of 1.7, 1.2 MeV, and 0.011 nb respectively.

## Common luminosity errors

BHLUMI 4.04 [26] is used by all LEP collaborations for small angle Bhabha scattering leading to a common uncertainty in their measured cross sections of 0.061% [27]. BHLUMI does not include a correction for production of light fermion pairs. OPAL explicitly correct for this effect and reduce their luminosity uncertainty to 0.054% which is taken fully correlated with the other experiments. The other three experiments among themselves have a common uncertainty of 0.061%.

### Common non-s channel uncertainties

The same standard model programs ALIBABA [16] and TOPAZO [17] are used to calculate the non-s channel contribution to the large angle Bhabha scattering [28]. As this contribution is a function of the Z mass, which itself is a variable in the fit, it is parametrized as a function of  $M_Z$  by each collaboration to properly track this contribution as  $M_Z$  varies

in the fit. The common errors on  $R_e$  and  $A_{FB}^{0,e}$  are 0.024 and 0.0014 respectively and are correlated between them.

#### Common theoretical uncertainties: QED

There are large initial state photon and fermion pair radiation effects near the Z resonance for which the best currently available evaluations include contributions up to  $\mathcal{O}(\alpha^3)$ . To estimate the remaining uncertainties different schemes are incorporated in the standard model programs ZFITTER [5], TOPAZ0 [17] and MIZA [29]. Comparing the different options leads to error estimates of 0.3 and 0.2 MeV on  $M_Z$  and  $\Gamma_Z$ respectively and of 0.02% on  $\sigma^{\circ}_{hadron}$ .

## Common theoretical uncertainties: parametrization of lineshape and asymmetries

To estimate uncertainties arising from ambiguities in the model-independent parametrization of the differential crosssection near the Z resonance, results from TOPAZ0 and ZFIT-TER were compared by using ZFITTER to fit the cross sections and asymmetries calculated using TOPAZ0. The resulting uncertainties on  $M_Z$ ,  $\Gamma_Z$ ,  $\sigma^{\circ}_{\text{hadron}}$ , R(lepton) and  $A_{FB}^{0,\ell}$  are 0.1 MeV, 0.1 MeV, 0.001 nb, 0.004, and 0.0001 respectively.

Thus the overall theoretical errors on  $M_Z$ ,  $\Gamma_Z$ ,  $\sigma_{\text{hadron}}^{\circ}$  are 0.3 MeV, 0.2 MeV, and 0.008 nb respectively; on each R(lepton) is 0.004 and on each  $A_{FB}^{0,\ell}$  is 0.0001. Within the set of three R(lepton)'s and the set of three  $A_{FB}^{0,\ell}$ 's the respective errors are fully correlated.

All the theory related errors mentioned above utilize standard model programs which need the Higgs mass and running electromagnetic coupling constant as inputs; uncertainties on these inputs will also lead to common errors. All LEP collaborations used the same set of inputs for standard model calculations:  $M_Z = 91.187$  GeV, the

HTTP://PDG.LBL.GOV Page 10

Fermi constant  $G_F = (1.16637 \pm 0.00001) \times 10^{-5} \text{ GeV}^{-2}$  [30],  $\alpha^{(5)}(M_Z) = 1/128.877 \pm 0.090$  [31],  $\alpha_s(M_Z) = 0.119$  [32],  $M_{\text{top}} = 174.3 \pm 5.1$  GeV [32] and  $M_{\text{Higgs}} = 150$  GeV. The only observable effect, on  $M_Z$ , is due to the variation of  $M_{\text{Higgs}}$ between 100–1000 GeV (due to the variation of the  $\gamma/Z$  interference term which is taken from the standard model):  $M_Z$ changes by +0.23 MeV per unit change in  $\log_{10} M_{\text{Higgs}}/\text{GeV}$ , which is not an error but a correction to be applied once  $M_{\text{Higgs}}$ is determined. The effect is much smaller than the error on  $M_Z$  ( $\pm 2.1$  MeV).

## Methodology of combining the LEP experimental results

The LEP experimental results actually used for combination are slightly modified from those published by the experiments (which are given in the Listings below). This has been done in order to facilitate the procedure by making the inputs more consistent. These modified results are given explicitly in Ref. 25. The main differences compared to the published results are

(a) consistent use of ZFITTER 6.23 and TOPAZ0. The published ALEPH results used ZFITTER 6.10. (b) use of the combined energy error matrix which makes a difference of 0.1 MeV on the  $M_Z$  and  $\Gamma_Z$  for L3 only as at that intersection the RF modeling uncertainties are the largest.

Thus, nine-parameter sets from all four experiments with their covariance matrices are used together with all the common errors correlations. A grand covariance matrix, V, is constructed and a combined nine-parameter set is obtained by minimizing  $\chi^2 = \Delta^T V^{-1} \Delta$ , where  $\Delta$  is the vector of residuals of the combined parameter set to the results of individual experiments.

## Study of $Z \to b\overline{b}$ and $Z \to c\overline{c}$

HTTP://PDG.LBL.GOV Page 11

In the sector of c- and b-physics the LEP experiments have measured the ratios of partial widths  $R_b = \Gamma(Z \to b\overline{b})/\Gamma(Z \to b\overline{b})/\Gamma(Z \to b\overline{b})/\Gamma(Z \to b\overline{b})$ hadrons) and  $R_c = \Gamma(Z \rightarrow c\overline{c})/\Gamma(Z \rightarrow hadrons)$  and the forward-backward (charge) asymmetries  $A_{FB}^{b\overline{b}}$  and  $A_{FB}^{c\overline{c}}$ . The final state coupling parameters  $A_b$  and  $A_c$  have been obtained from the left-right forward-backward asymmetry at SLD. Several of the analyses have also determined other quantities, in particular the semileptonic branching ratios,  $B(b \rightarrow \ell^{-})$ ,  $B(b \to c \to \ell^+)$ , and  $B(c \to \ell^+)$ , the average  $B^0 \overline{B}^0$  mixing parameter  $\overline{\chi}$  and the probabilities for a c-quark to fragment into a  $D^+$ , a  $D_s$ , a  $D^{*+}$ , or a charmed baryon. The latter measurements do not concern properties of the Z boson and hence they do not appear in the listing below. However, for completeness, we will report at the end of this minireview their values as obtained fitting the data contained in the Z section. All these quantities are correlated with the electroweak parameters, and since the mixture of b hadrons is different from the one at the  $\Upsilon(4S)$ , their values might differ from those measured at the  $\Upsilon(4S)$ .

All the above quantities are correlated to each other since:

- Several analyses (for example the lepton fits) determine more than one parameter simultaneously;
- Some of the electroweak parameters depend explicitly on the values of other parameters (for example  $R_b$  depends on  $R_c$ );
- Common tagging and analysis techniques produce common systematic uncertainties.

The LEP Electroweak Heavy Flavour Working Group has developed [33] a procedure for combining the measurements taking into account known sources of correlation. The combining procedure determines twelve parameters: the four parameters of interest in the electroweak sector,  $R_b$ ,  $R_c$ ,  $A_{FB}^{b\bar{b}}$ , and  $A_{FB}^{c\bar{c}}$  and, in addition,  $B(b \to \ell^-)$ ,  $B(b \to c \to \ell^+)$ ,  $B(c \to \ell^+)$ ,  $\overline{\chi}$ ,  $f(D^+)$ ,  $f(D_s)$ ,  $f(c_{\text{baryon}})$  and  $P(c \to D^{*+}) \times B(D^{*+} \to \pi^+ D^0)$ , to take into account their correlations with the electroweak parameters. Before the fit both the peak and off-peak asymmetries are translated to the common energy  $\sqrt{s} = 91.26$  GeV using the predicted energy dependence from ZFITTER [5].

# Summary of the measurements and of the various kinds of analysis

The measurements of  $R_b$  and  $R_c$  fall into two classes. In the first, named single-tag measurement, a method for selecting *b* and *c* events is applied and the number of tagged events is counted. The second technique, named double-tag measurement, is based on the following principle: if the number of events with a single hemisphere tagged is  $N_t$  and with both hemispheres tagged is  $N_{tt}$ , then given a total number of  $N_{had}$ hadronic Z decays one has:

$$\frac{N_t}{2N_{\text{had}}} = \varepsilon_b R_b + \varepsilon_c R_c + \varepsilon_{uds} (1 - R_b - R_c)$$
(12)

$$\frac{N_{tt}}{N_{had}} = \mathcal{C}_b \varepsilon_b^2 R_b + \mathcal{C}_c \varepsilon_c^2 R_c + \mathcal{C}_{uds} \varepsilon_{uds}^2 (1 - R_b - R_c)$$
(13)

where  $\varepsilon_b$ ,  $\varepsilon_c$ , and  $\varepsilon_{uds}$  are the tagging efficiencies per hemisphere for b, c, and light quark events, and  $C_q \neq 1$  accounts for the fact that the tagging efficiencies between the hemispheres may be correlated. In tagging the b one has  $\varepsilon_b \gg \varepsilon_c \gg \varepsilon_{uds}$ ,  $C_b \approx 1$ .

HTTP://PDG.LBL.GOV Page 13 Created: 6/2/2003 17:56

Neglecting the c and uds background and the hemisphere correlations, these equations give:

$$\varepsilon_b = 2N_{tt}/N_t \tag{14}$$

$$R_b = N_t^2 / (4N_{tt}N_{had}) . (15)$$

The double-tagging method has thus the great advantage that the tagging efficiency is directly derived from the data, reducing the systematic error of the measurement. The backgrounds, dominated by  $c\overline{c}$  events, obviously complicate this simple picture, and their level must still be inferred by other means. The rate of charm background in these analyses depends explicitly on the value of  $R_c$ . The correlations in the tagging efficiencies between the hemispheres (due for instance to correlations in momentum between the *b* hadrons in the two hemispheres) are small but nevertheless lead to further systematic uncertainties.

The measurements in the b- and c-sector can be essentially grouped in the following categories:

- Lifetime (and lepton) double-tagging measurements of  $R_b$ . These are the most precise measurements of  $R_b$  and obviously dominate the combined result. The main sources of systematics come from the charm contamination and from estimating the hemisphere b-tagging efficiency correlation. The charm rejection has been improved (and hence the systematic errors reduced) by using either the information of the secondary vertex invariant mass or the information from the energy of all particles at the secondary vertex and their rapidity;
- Analyses with  $D/D^{*\pm}$  to measure  $R_c$ . These measurements make use of several different tagging

techniques (inclusive/exclusive double tag, exclusive double tag, reconstruction of all weakly decaying charmed states) and no assumptions are made on the energy dependence of charm fragmentation;

- Lepton fits which use hadronic events with one or more leptons in the final state to measure  $A_{FB}^{b\overline{b}}$ and  $A_{FB}^{c\overline{c}}$ . Each analysis usually gives several other electroweak parameters. The dominant sources of systematics are due to lepton identification, to other semileptonic branching ratios and to the modeling of the semileptonic decay;
- Measurements of  $A_{FB}^{b\bar{b}}$  using lifetime tagged events with a hemisphere charge measurement. Their contribution to the combined result has roughly the same weight as the lepton fits;
- Analyses with  $D/D^{*\pm}$  to measure  $A_{FB}^{c\overline{c}}$  or simultaneously  $A_{FB}^{b\overline{b}}$  and  $A_{FB}^{c\overline{c}}$ ;
- Measurements of  $A_b$  and  $A_c$  from SLD, using several tagging methods (lepton, kaon,  $D/D^*$ , and vertex mass). These quantities are directly extracted from a measurement of the left-right forward-backward asymmetry in  $c\overline{c}$  and  $b\overline{b}$  production using a polarized electron beam.

## Averaging procedure

All the measurements are provided by the LEP Collaborations in the form of tables with a detailed breakdown of the systematic errors of each measurement and its dependence on other electroweak parameters.

The averaging proceeds via the following steps:

- Define and propagate a consistent set of external inputs such as branching ratios, hadron lifetimes, fragmentation models *etc.* All the measurements are also consistently checked to ensure that all use a common set of assumptions (for instance since the QCD corrections for the forward–backward asymmetries are strongly dependent on the experimental conditions, the data are corrected before combining);
- Form the full (statistical and systematic) covariance matrix of the measurements. The systematic correlations between different analyses are calculated from the detailed error breakdown in the measurement tables. The correlations relating several measurements made by the same analysis are also used;
- Take into account any explicit dependence of a measurement on the other electroweak parameters. As an example of this dependence we illustrate the case of the double-tag measurement of  $R_b$ , where c-quarks constitute the main background. The normalization of the charm contribution is not usually fixed by the data and the measurement of  $R_b$  depends on the assumed value of  $R_c$ , which can be written as:

$$R_b = R_b^{\text{meas}} + a(R_c) \frac{(R_c - R_c^{\text{used}})}{R_c} ,$$
 (16)

where  $R_b^{\text{meas}}$  is the result of the analysis which assumed a value of  $R_c = R_c^{\text{used}}$  and  $a(R_c)$  is the constant which gives the dependence on  $R_c$ ;

• Perform a  $\chi^2$  minimization with respect to the combined electroweak parameters.

After the fit the average peak asymmetries  $A_{FB}^{c\overline{c}}$  and  $A_{FB}^{b\overline{b}}$ are corrected for the energy shift from 91.26 GeV to  $M_Z$  and for QED (initial state radiation),  $\gamma$  exchange, and  $\gamma Z$  interference effects to obtain the corresponding pole asymmetries  $A_{FB}^{0,c}$  and  $A_{FB}^{0,b}$ .

This averaging procedure, using the fourteen parameters described above and applied to the data contained in the Z particle listing below, gives the following results:

$R_b^0 =$	0.21647	$1 \pm 0.00072$
$R_c^0 =$	0.1683	$\pm 0.0047$
$A_{FB}^{0,b} =$	0.0999	$\pm 0.0018$
$A_{FB}^{0,c} =$	0.0716	$\pm 0.0036$
$A_b =$	0.928	$\pm 0.031$
$A_c =$	0.666	$\pm 0.036$
$B(b \to \ell^-) =$	0.1057	$\pm 0.0021$
$\mathcal{B}(b \to c \to \ell^+) =$	0.0807	$\pm 0.0018$
$B(c \to \ell^+) =$	0.0985	$\pm 0.0034$
$\overline{\chi} =$	0.1184	$\pm 0.0042$
$f(D^+) =$	0.236	$\pm 0.016$
$f(D_s) =$	0.119	$\pm 0.025$
$f(c_{ m baryon}) =$	0.090	$\pm 0.022$
$P(c \to D^{*+}) \times \mathcal{B}(D^{*+} \to \pi^+ D^0) =$	0.1649	$\pm 0.0056$

## References

- 1. R.N. Cahn, Phys. Rev. **D36**, 2666 (1987).
- F.A. Berends *et al.*, "Z Physics at LEP 1", CERN Report 89-08 (1989), Vol. 1, eds. G. Altarelli, R. Kleiss, and C. Verzegnassi, p. 89.
- 3. A. Borrelli *et al.*, Nucl. Phys. **B333**, 357 (1990).
- D. Bardin and G. Passarino, "Upgrading of Precision Calculations for Electroweak Observables," hep-ph/9803425;
   D. Bardin, G. Passarino, and M. Grünewald, "Precision Calculation Project Report," hep-ph/9902452.
- 5. D. Bardin *et al.*, Z. Phys. C44, 493 (1989); Comp. Phys. Comm. 59, 303 (1990);
  D. Bardin *et al.*, Nucl. Phys. B351, 1 (1991); Phys. Lett. B255, 290 (1991) and CERN-TH/6443/92 (1992); Comp. Phys. Comm. 133, 229 (2001).
- M. Consoli *et al.*, "Z Physics at LEP 1", CERN Report 89-08 (1989), Vol. 1, eds. G. Altarelli, R. Kleiss, and C. Verzegnassi, p. 7.
- 7. M. Bohm *et al.*, *ibid*, p. 203.
- 8. S. Jadach et al., ibid, p. 235.
- 9. G. Burgers et al., ibid, p. 55.
- 10. D.C. Kennedy and B.W. Lynn, SLAC-PUB 4039 (1986, revised 1988).
- 11. R. Stuart, Phys. Lett. **B262**, 113 (1991).
- 12. A. Sirlin, Phys. Rev. Lett. 67, 2127 (1991).
- A. Leike, T. Riemann, and J. Rose, Phys. Lett. **B273**, 513 (1991).
- 14. See also D. Bardin *et al.*, Phys. Lett. **B206**, 539 (1988).
- S. Willenbrock and G. Valencia, Phys. Lett. **B259**, 373 (1991).
- W. Beenakker, F.A. Berends, and S.C. van der Marck, Nucl. Phys. B349, 323 (1991).
- 17. G. Montagna *et al.*, Nucl. Phys. B401, 3 (1993); Comp. Phys. Comm. 76, 328 (1993); Comp. Phys. Comm. 93, 120 (1996);

G. Montagna et al., Comp. Phys. Comm. 117, 278 (1999).

- R. Assmann *et al.* (Working Group on LEP Energy), Eur. Phys. J. C6, 187 (1999).
- R. Assmann *et al.* (Working Group on LEP Energy), Z. Phys. C66, 567 (1995).
- 20. L. Arnaudon *et al.* (Working Group on LEP Energy and LEP Collaborations), Phys. Lett. **B307**, 187 (1993).
- 21. L. Arnaudon *et al.* (Working Group on LEP Energy), CERN-PPE/92-125 (1992).
- 22. L. Arnaudon *et al.*, Phys. Lett. **B284**, 431 (1992).
- R. Bailey *et al.*, 'LEP Energy Calibration' CERN-SL 90-95.
- 24. The LEP Collaborations: ALEPH, DELPHI, L3, OPAL, the LEP Electroweak Working Group, and the SLD Heavy Flavour Group: CERN-EP/2001-098 (2001); CERN-EP/2001-021 (2001); CERN-EP/2000-016 (1999); CERN-EP/99-15 (1998); CERN-PPE/97-154 (1997); CERN-PPE/96-183 (1996); CERN-PPE/95-172 (1995); CERN-PPE/94-187 (1994); CERN-PPE/93-157 (1993).
- 25. The LEP Collaborations ALEPH, DELPHI, L3, OPAL, and the Line Shape Sub-group of the LEP Electroweak Working Group: CERN-EP/2000-153 (to be published as part of a review in Physics Reports).
- S. Jadach *et al.*, BHLUMI 4.04, Comp. Phys. Comm. 102, 229 (1997);
  S. Jadach and O. Nicrosini, Event generators for Bhabha scattering, in Physics at LEP2, CERN-96-01 Vol. 2, February 1996.
- 27. B.F.L. Ward *et al.*, Phys. Lett. **B450**, 262 (1999).
- W. Beenakker and G. Passarino, Phys. Lett. **B425**, 199 (1998).
- 29. L. Garrido et al., Z. Phys. C49, 645 (1991);
  M. Martinez and F. Teubert, Z. Phys. C65, 267 (1995), updated with results summarized in S. Jadach, B. Pietrzyk and M. Skrzypek, Phys. Lett. B456, 77 (1999) and Reports

of the working group on precision calculations for the Z resonance, CERN 95-03, ed. D. Bardin, W. Hollik, and G. Passarino, and references therein.

- T. van Ritbergen, R. Stuart, Phys. Lett. B437, 201 (1998);
   Phys. Rev. Lett. 81, 488 (1999).
- S. Eidelman and F. Jegerlehner, Z. Phys. C67, 585 (1995);
   M. Steinhauser, Phys. Lett. B249, 158 (1998).
- 32. Particle Data Group (D.E. Groom *et al.*), Eur. Phys. J. C15, 1 (2000).
- 33. The LEP Experiments: ALEPH, DELPHI, L3, and OPAL Nucl. Instrum. Methods A378, 101 (1996).

#### Z MASS

OUR FIT is obtained using the fit procedure and correlations as determined by the LEP Electroweak Working Group (see the "Note on the Z boson"). The fit is performed using the Z mass and width, the Z hadronic pole cross section, the ratios of hadronic to leptonic partial widths, and the Z pole forward-backward lepton asymmetries. This set is believed to be most free of correlations.

The Z-boson mass listed here corresponds to a Breit-Wigner resonance parameter. The value is 34 MeV greater than the real part of the position of the pole (in the energy-squared plane) in the Z-boson propagator. Also the LEP experiments have generally assumed a fixed value of the  $\gamma - Z$  interferences term based on the standard model. Keeping this term as free parameter leads to a somewhat larger error on the fitted Z mass. See ACCIARRI 00Q and ACKERSTAFF 97C for a detailed investigation of both these issues.

VALUE (GeV)	EVTS	DOCUMENT ID		TECN	COMMENT
91.1876 $\pm$ 0.0021 OUR FIT					
$91.1852 \!\pm\! 0.0030$	4.57M	<sup>1</sup> ABBIENDI	01A	OPAL	$E_{\rm cm}^{ee}$ = 88–94 GeV
$91.1863 \!\pm\! 0.0028$	4.08M	<sup>2</sup> ABREU	00F	DLPH	$E_{\rm cm}^{ee}$ = 88–94 GeV
$91.1898 \pm 0.0031$	3.96M	<sup>3</sup> ACCIARRI	<b>00</b> C	L3	<i>E</i> <sup>ee</sup> <sub>cm</sub> = 88–94 GeV
$91.1885 \!\pm\! 0.0031$	4.57M	<sup>4</sup> BARATE	<b>00</b> C	ALEP	<i>E</i> <sup>ee</sup> <sub>cm</sub> = 88–94 GeV
$\bullet \bullet \bullet$ We do not use the fo	ollowing da	ta for averages, fits	s, lin	nits, etc.	• • •
91.1875±0.0039	3.97M	<sup>5</sup> ACCIARRI	00Q	L3	<i>E</i> <sup>ee</sup> <sub>cm</sub> = LEP1 + 130–189 GeV
91.185 ±0.010		<sup>6</sup> ACKERSTAFF	<b>97</b> C	OPAL	$E_{\rm Cm}^{ee} = LEP1$ + 130–136 GeV + 161 GeV
$91.151 \pm 0.008$		<sup>7</sup> MIYABAYASHI	95	TOPZ	$E_{\rm cm}^{ee} = 57.8 {\rm GeV}$
$91.187\ \pm 0.007\ \pm 0.006$	1.16M	-	94	DLPH	Repl. by ABREU 00F
91.195 $\pm 0.006 \pm 0.007$	1.19M	<sup>8</sup> ACCIARRI	94	L3	Repl. by ACCIA- RRI 00C

91.182	$\pm 0.007$	$\pm 0.006$	1.33M	<sup>8</sup> AKERS	94 OPAL	Repl. by ABBIENDI 01A
91.187	$\pm 0.007$	$\pm 0.006$	1.27M	<sup>8</sup> BUSKULIC	94 ALEP	
91.74	±0.28	$\pm 0.93$	156	<sup>9</sup> ALITTI	92b UA2	$E_{\rm cm}^{pp}$ = 630 GeV
90.9	$\pm 0.3$	$\pm 0.2$	188	<sup>10</sup> ABE	89C CDF	$E_{cm}^{p\overline{p}}$ = 1.8 TeV
91.14	$\pm 0.12$		480	$^{11}$ ABRAMS	89b MRK2	<i>E<sup>ee</sup></i> <sub>cm</sub> = 89–93 GeV
93.1	$\pm 1.0$	$\pm 3.0$	24	<sup>12</sup> ALBAJAR	89 UA1	$E_{\rm cm}^{p\overline{p}}$ = 546,630 GeV

<sup>1</sup> ABBIENDI 01A error includes approximately 2.3 MeV due to statistics and 1.8 MeV due to LEP energy uncertainty.

- <sup>2</sup> The error includes 1.6 MeV due to LEP energy uncertainty.
- <sup>3</sup>The error includes 1.8 MeV due to LEP energy uncertainty.
- <sup>4</sup>BARATE 00C error includes approximately 2.4 MeV due to statistics, 0.2 MeV due to \_experimental systematics, and 1.7 MeV due to LEP energy uncertainty.
- <sup>5</sup> ACCIARRI 00Q interpret the s-dependence of the cross sections and lepton forwardbackward asymmetries in the framework of the S-matrix formalism. They fit to their cross section and asymmetry data at high energies, using the results of S-matrix fits to Z-peak data (ACCIARRI 00C) as constraints. The 130–189 GeV data constraints the  $\gamma/Z$ interference term. The authors have corrected the measurement for the 34.1 MeV shift with respect to the Breit-Wigner fits. The error contains a contribution of  $\pm 2.3$  MeV due to the uncertainty on the  $\gamma Z$  interference.
- <sup>6</sup> ACKERSTAFF 97C obtain this using the S-matrix formalism for a combined fit to their cross-section and asymmetry data at the Z peak (AKERS 94) and their data at 130, 136, and 161 GeV. The authors have corrected the measurement for the 34 MeV shift with respect to the Breit-Wigner fits.
- <sup>7</sup> MIYABAYASHI 95 combine their low energy total hadronic cross-section measurement with the ACTON 93D data and perform a fit using an S-matrix formalism. As expected, this result is below the mass values obtained with the standard Breit-Wigner parametrization.
- <sup>8</sup>The second error of 6.3 MeV is due to a common LEP energy uncertainty.
- <sup>9</sup> Enters fit through W/Z mass ratio given in the W Particle Listings. The ALITTI 92B systematic error (±0.93) has two contributions: one (±0.92) cancels in  $m_W/m_Z$  and one (±0.12) is noncancelling. These were added in quadrature.
- <sup>10</sup> First error of ABE 89 is combination of statistical and systematic contributions; second is mass scale uncertainty.

 $^{11}$ ABRAMS 89B uncertainty includes 35 MeV due to the absolute energy measurement.

<sup>12</sup>ALBAJAR 89 result is from a total sample of 33  $Z \rightarrow e^+e^-$  events.

#### **Z WIDTH**

OUR FIT is obtained using the fit procedure and correlations as determined by the LEP Electroweak Working Group (see the "Note on the Z boson").

VALUE (GeV)	EVTS	DOCUMENT ID	TECN	COMMENT
$2.4952 \pm 0.0023$ OUR F	T			
$2.4948 \!\pm\! 0.0041$	4.57M	<sup>13</sup> ABBIENDI	01A OPAL	<i>E</i> <sup>ee</sup> <sub>cm</sub> = 88–94 GeV
$2.4876 \!\pm\! 0.0041$	4.08M	<sup>14</sup> ABREU	00F DLPH	<i>E</i> <sup>ee</sup> <sub>cm</sub> = 88–94 GeV
$2.5024 \pm 0.0042$	3.96M	<sup>15</sup> ACCIARRI	00C L3	<i>E</i> <sup>ee</sup> <sub>cm</sub> = 88–94 GeV
$2.4951 \!\pm\! 0.0043$	4.57M	<sup>16</sup> BARATE	00c ALEP	<i>E</i> <sup>ee</sup> <sub>cm</sub> = 88–94 GeV

• • • We do not use the following data for averages, fits, limits, etc. • • •

2.5025	$5 \pm 0.0041$	. 3	.97M	<sup>17</sup> ACCIARRI	<b>00</b> Q	L3	$E_{cm}^{ee} = LEP1 + 130-189$
		$\pm 0.00451$	-	<sup>18</sup> ABREU <sup>19</sup> ABREU	94	DLPH	GeV E <sup>ee</sup> <sub>cm</sub> = 91.2 GeV Repl. by ABREU 00F
		$\pm 0.00451$		<sup>19</sup> ACCIARRI	94		Repl. by ACCIARRI 00C
2.483	$\pm 0.011$	$\pm 0.00451$	.33M	<sup>19</sup> AKERS	94	OPAL	Repl. by
2.501	$\pm 0.011$	$\pm 0.00451$	.27M	<sup>19</sup> BUSKULIC	94		ABBIENDI 01A Repl. by BARATE 00C
3.8	$\pm 0.8$	$\pm 1.0$	188	ABE	<b>89</b> C	CDF	$E_{\rm cm}^{p\overline{p}} = 1.8 \text{ TeV}$
2.42	$^{+0.45}_{-0.35}$		480	<sup>20</sup> ABRAMS	<b>89</b> B	MRK2	<i>E<sup>ee</sup></i> <sub>cm</sub> = 89–93 GeV
2.7	$^{+1.2}_{-1.0}$	$\pm 1.3$	24	<sup>21</sup> ALBAJAR	89	UA1	$E_{\rm cm}^{p\overline{p}}$ = 546,630 GeV
2.7	$\pm 2.0$	$\pm 1.0$	25	<sup>22</sup> ANSARI	87	UA2	$E_{\rm cm}^{p\overline{p}}$ = 546,630 GeV

 $^{13}\operatorname{ABBIENDI}$  01A error includes approximately 3.6 MeV due to statistics, 1 MeV due to event selection systematics, and 1.3 MeV due to LEP energy uncertainty.

<sup>14</sup> The error includes 1.2 MeV due to LEP energy uncertainty.

 $^{15}$  The error includes 1.3 MeV due to LEP energy uncertainty.

- <sup>16</sup> BARATE 00C error includes approximately 3.8 MeV due to statistics, 0.9 MeV due to experimental systematics, and 1.3 MeV due to LEP energy uncertainty.
- <sup>17</sup> ACCIARRI 00Q interpret the s-dependence of the cross sections and lepton forwardbackward asymmetries in the framework of the S-matrix formalism. They fit to their cross section and asymmetry data at high energies, using the results of S-matrix fits to Z-peak data (ACCIARRI 00C) as constraints. The 130–189 GeV data constrains the  $\gamma/Z$ interference term. The authors have corrected the measurement for the 0.9 MeV shift with respect to the Breit-Wigner fits.
- <sup>18</sup> ABREU 96R obtain this value from a study of the interference between initial and final state radiation in the process  $e^+e^- \rightarrow ~Z \rightarrow ~\mu^+\mu^-.$
- <sup>19</sup> The second error of 4.5 MeV is due to a common LEP energy uncertainty.
- $^{20}$  ABRAMS 89B uncertainty includes 50 MeV due to the miniSAM background subtraction error.  $^{21}$  ALBAJAR 89 result is from a total sample of 33  $Z 
  ightarrow e^+e^-$  events.
- <sup>22</sup> Quoted values of ANSARI 87 are from direct fit. Ratio of Z and W production gives either  $\Gamma(Z) < (1.09 \pm 0.07) \times \Gamma(W)$ , CL = 90% or  $\Gamma(Z) = (0.82^{+0.19}_{-0.14} \pm 0.06) \times \Gamma(W)$ . Assuming Standard-Model value  $\Gamma(W) = 2.65$  GeV then gives  $\Gamma(Z) < 2.89 \pm 0.19$  or  $= 2.17^{+0.50}_{-0.37} \pm 0.16$ .

_	Mode	Frac	ction $(\Gamma_i/\Gamma)$	Scale factor/ Confidence level
$\Gamma_1$	e <sup>+</sup> e <sup>-</sup>	(	3.363 ±0.004 )	%
Γ2	$\mu^+\mu^-$	(	$3.366 \pm 0.007$ )	%
Γ <sub>3</sub>	$\tau^+ \tau^-$	(	$3.370 \ \pm 0.008$ )	%
Γ <sub>4</sub>	$\ell^+\ell^-$	[a] (	3.3658±0.0023)	%
Γ <sub>5</sub>	invisible	(2	20.00 $\pm 0.06$ )	%
Γ <sub>6</sub>	hadrons	(6	$69.91 \pm 0.06$ )	%
Γ <sub>7</sub>	$(u\overline{u}+c\overline{c})/2$	(1	$10.1$ $\pm 1.1$ )	%
Г <sub>8</sub>	$(d\overline{d} + s\overline{s} + b\overline{b})/3$	(1	16.6 $\pm 0.6$ )	%
Г <sub>9</sub>	с <del>с</del>	(1	11.77 $\pm 0.33$ )	%
НТТ	P://PDG.LBL.GOV	Page 22	Created: 6	5/2/2003 17:56

#### **Z DECAY MODES**

$ \begin{array}{cccccccccccccccccccccccccccccccccccc$	=95% =95% =95% =95% =95%
$ \begin{array}{cccccccccccccccccccccccccccccccccccc$	=95% =95% =95% =95% =95%
$ \begin{array}{cccccccccccccccccccccccccccccccccccc$	=95% =95% =95% =95%
$ \begin{array}{cccccccccccccccccccccccccccccccccccc$	=95% =95% =95% =95%
$ \begin{array}{cccccccccccccccccccccccccccccccccccc$	=95% =95% =95%
$ \begin{array}{cccccccccccccccccccccccccccccccccccc$	=95% =95%
$ \begin{array}{cccc} \Gamma_{17} & \gamma \gamma & < 5.2 & \times 10^{-5}  \mathrm{CL} \\ \Gamma_{18} & \gamma \gamma \gamma & < 1.0 & \times 10^{-5}  \mathrm{CL} \end{array} $	=95%
$\Gamma_{18} \gamma \gamma \gamma$ < 1.0 $\times 10^{-5}$ CL	
	=95%
$\Gamma_{19}  \pi^{\pm} W^{\mp}$ [b] < 7 × 10 <sup>-5</sup> CL:	
$\Gamma_{20}^{-} \rho^{\pm} W^{\mp}$ [b] < 8.3 × 10 <sup>-5</sup> CL	=95%
$\Gamma_{21}  J/\psi(1S) X$ (3.51 $^{+0.23}_{-0.25}$ ) × 10 <sup>-3</sup>	S=1.1
$\Gamma_{22}  \psi(2S) X $ (1.60 ±0.29 )×10 <sup>-3</sup>	
$\Gamma_{23}  \chi_{c1}(1P) X$ (2.9 ±0.7 )×10 <sup>-3</sup>	
$\Gamma_{24}  \chi_{c2}(1P) X < 3.2 \times 10^{-3} CL$	=90%
$\Gamma_{25}  \Upsilon(1S)  X + \Upsilon(2S)  X \qquad (1.0 \pm 0.5) \times 10^{-4}$	
$+ \Upsilon(3S) X$	
$\Gamma_{26}$ $\Upsilon(1S)X$ < 4.4 $\times 10^{-5}$ CL	
$\Gamma_{27}$ $\Upsilon(2S)X$ < 1.39 $\times 10^{-4}$ CL	=95%
$\Gamma_{28}$ $\Upsilon(3S)X$ < 9.4 $\times 10^{-5}$ CL	=95%
$\Gamma_{29}  (D^0_{,}/\overline{D}^0) X \qquad (20.7 \pm 2.0) \%$	
$\Gamma_{30} D^{\pm} X$ (12.2 ±1.7 )%	
$\Gamma_{31}  D^*(2010)^{\pm} X \qquad [b]  (11.4 \pm 1.3 ) \%$	
$\Gamma_{32}  D_{s1}(2536)^{\pm} X$ (3.6 ±0.8 )×10 <sup>-3</sup>	
$\Gamma_{33}  D_{sJ}(2573)^{\pm} X$ (5.8 ±2.2 )×10 <sup>-3</sup>	
$\Gamma_{34}  D^{*\prime}(2629)^{\pm}X$ searched for	
Г <sub>35</sub> ВХ	
$\Gamma_{36}  B^*_{\mathbf{X}} \mathbf{X}$	
$\Gamma_{37} = B_s^0 X$ seen	
$\Gamma_{38} = B_c^+ X$ searched for	
$\Gamma_{39}$ anomalous $\gamma$ + hadrons [c] < 3.2 $\times 10^{-3}$ CL	=95%
$\Gamma_{40} e^+ e^- \gamma$ [c] < 5.2 × 10 <sup>-4</sup> CL	=95%
$\Gamma_{41}  \mu^+ \mu^- \gamma$ [c] < 5.6 $\times 10^{-4}$ CL:	=95%
$\Gamma_{42}  \tau^+ \tau^- \gamma$ [c] < 7.3 × 10 <sup>-4</sup> CL	=95%
$\Gamma_{43}  \ell^+  \ell^-  \gamma  \gamma$ [d] < 6.8 $\times 10^{-6}  \text{CL}_2$	=95%
$\Gamma_{44}  q  \overline{q} \gamma \gamma$ $[d] < 5.5  imes 10^{-6}  {\rm CL}^{-6}$	
$\Gamma_{45}  \nu \overline{\nu} \gamma \gamma$ [d] < 3.1 × 10 <sup>-6</sup> CL	
$\Gamma_{46} e^{\pm} \mu^{\mp}$ <i>LF</i> [ <i>b</i> ] < 1.7 × 10 <sup>-6</sup> CL	
$\Gamma_{47} e^{\pm} \tau^+$ <i>LF</i> [ <i>b</i> ] < 9.8 × 10 <sup>-6</sup> CL:	
$\Gamma_{48}  \mu^{\pm} \tau^{\mp} \qquad \qquad LF  [b] < 1.2 \qquad \times 10^{-5} \text{ CL}^{-5}$	
$\Gamma_{49} pe   L,B < 1.8   \times 10^{-6} CL$	
$\Gamma_{50} p \mu$ <i>L</i> , <i>B</i> < 1.8 × 10 <sup>-6</sup> CL	=95%

HTTP://PDG.LBL.GOV Page 23

- [a]  $\ell$  indicates each type of lepton (e,  $\mu$ , and  $\tau$ ), not sum over them.
- [b] The value is for the sum of the charge states or particle/antiparticle states indicated.
- [c] See the Particle Listings below for the  $\gamma$  energy range used in this measurement.
- [d] For  $m_{\gamma\gamma} = (60 \pm 5)$  GeV.

#### Z PARTIAL WIDTHS

## $\Gamma(e^+e^-)$

#### Γ1

For the LEP experiments, this parameter is not directly used in the overall fit but is derived using the fit results; see the 'Note on the Z Boson.'

VALUE (MeV)	EVTS	DOCUMENT ID	TECN	COMMENT
83.91 $\pm$ 0.12 OUR FIT				
$83.66 \pm 0.20$	137.0K	ABBIENDI	01A OPAL	$E_{\rm cm}^{ee}$ = 88–94 GeV
$83.54 \pm 0.27$	117.8k	ABREU	00F DLPH	$E_{\rm cm}^{ee}$ = 88–94 GeV
$84.16 \pm 0.22$	124.4k	ACCIARRI	00c L3	$E_{\rm cm}^{ee}$ = 88–94 GeV
$83.88 \pm 0.19$		BARATE	00C ALEP	$E_{\rm cm}^{ee}$ = 88–94 GeV
$82.89 \!\pm\! 1.20 \!\pm\! 0.89$		<sup>23</sup> ABE	95j SLD	$E_{\rm cm}^{ee}$ = 91.31 GeV

 $^{23}$  ABE 95J obtain this measurement from Bhabha events in a restricted fiducial region to improve systematics. They use the values 91.187 and 2.489 GeV for the Z mass and total decay width to extract this partial width.

### $\Gamma(\mu^+\mu^-)$

Γ2

This parameter is not directly used in the overall fit but is derived using the fit results; see the 'Note on the Z Boson.'

VALUE (MeV)	EVTS	DOCUMENT ID	TECN	COMMENT
83.99 $\pm$ 0.18 OUR FIT				
$84.03 \pm 0.30$	182.8K	ABBIENDI	01A OPAL	<i>E</i> <sup>ee</sup> <sub>cm</sub> = 88–94 GeV
$84.48 \pm 0.40$	157.6k	ABREU	00F DLPH	<i>E</i> <sup>ee</sup> <sub>cm</sub> = 88–94 GeV
83.95±0.44	113.4k	ACCIARRI	00C L3	<i>E</i> <sup>ee</sup> <sub>cm</sub> = 88–94 GeV
$84.02 \pm 0.28$		BARATE	00C ALEP	$E_{\rm cm}^{ee}=$ 88–94 GeV

### $\Gamma(\tau^+\tau^-)$

Гз

This parameter is not directly used in the overall fit but is derived using the fit results; see the 'Note on the Z Boson.'

VALUE (MeV)	EVTS	DOCUMENT ID	TECN	COMMENT
84.08±0.22 OUR FIT				
$83.94 \pm 0.41$	151.5K	ABBIENDI	01A OPAL	<i>E</i> <sup>ee</sup> <sub>cm</sub> = 88–94 GeV
$83.71 \pm 0.58$	104.0k	ABREU	00F DLPH	<i>E</i> <sup>ee</sup> <sub>cm</sub> = 88–94 GeV
$84.23 \pm 0.58$	103.0k	ACCIARRI	00C L3	<i>E</i> <sup>ee</sup> <sub>cm</sub> = 88–94 GeV
$84.38 \pm 0.31$		BARATE	00C ALEP	$E_{\rm cm}^{ee}=$ 88–94 GeV

Citation: K. Hagiwara et al. (Particle Data Group), Phys. Rev. D 66, 010001 (2002) and 2003 partial update for edition 2004 (URL: http://pdg.lbl.gov)

 $\Gamma(\ell^+\ell^-)$ 

Γ4

In our fit  $\Gamma(\ell^+ \ell^-)$  is defined as the partial Z width for the decay into a pair of massless charged leptons. This parameter is not directly used in the 5-parameter fit assuming lepton universality but is derived using the fit results. See the 'Note on the Z Boson.'

VALUE (MeV)	EVTS	DOCUMENT ID	TECN	COMMENT
83.984±0.086 OUR	FIT			
$83.82 \pm 0.15$	471.3K	ABBIENDI	01A OPAL	<i>E</i> <sup><i>ee</i></sup> <sub>cm</sub> = 88–94 GeV
$83.85 \pm 0.17$	379.4k	ABREU	00F DLPH	<i>E</i> <sup>ee</sup> <sub>cm</sub> = 88–94 GeV
$84.14 \hspace{0.1in} \pm 0.17$	340.8k	ACCIARRI	00C L3	$E_{\rm cm}^{ee}$ = 88–94 GeV
$84.02 \pm 0.15$	500k	BARATE	00c ALEP	<i>E</i> <sup><i>ee</i></sup> <sub>cm</sub> = 88–94 GeV

#### Γ(invisible)

Г5

We use only direct measurements of the invisible partial width using the single photon channel to obtain the average value quoted below. OUR FIT value is obtained as a difference between the total and the observed partial widths assuming lepton universality.

VALUE (MeV)	EVTS	DOCUMENT ID	TECN	COMMENT			
499.0± 1.5 OUR FIT							
503 $\pm$ 16 OUR AVER	AGE Erro	r includes scale f	actor of 1.2.				
498 $\pm 12$ $\pm 12$	1791	ACCIARRI	98G L3	<i>E</i> <sup>ee</sup> <sub>cm</sub> = 88–94 GeV			
$539$ $\pm 26$ $\pm 17$	410	AKERS	95C OPAL	$E_{\rm cm}^{ee}$ = 88–94 GeV			
$450 \pm 34 \pm 34$	258	BUSKULIC	93L ALEP	<i>E</i> <sup>ee</sup> <sub>cm</sub> = 88–94 GeV			
$540 \pm 80 \pm 40$	52	ADEVA	92 L3	<i>E</i> <sup>ee</sup> <sub>cm</sub> = 88–94 GeV			
ullet $ullet$ $ullet$ We do not use the following data for averages, fits, limits, etc. $ullet$ $ullet$							
498.1± 2.6	2	<sup>4</sup> ABBIENDI	01A OPAL	<i>E</i> <sup>ee</sup> <sub>cm</sub> = 88–94 GeV			
498.1± 3.2	2	<sup>4</sup> ABREU	00F DLPH	<i>E</i> <sup>ee</sup> <sub>cm</sub> = 88–94 GeV			
499.1± 2.9	2	<sup>4</sup> ACCIARRI	00C L3	<i>E</i> <sup>ee</sup> <sub>cm</sub> = 88–94 GeV			
499.1± 2.5	2	<sup>4</sup> BARATE	00C ALEP	<i>E</i> <sup>ee</sup> <sub>cm</sub> = 88–94 GeV			

<sup>24</sup> This is an indirect determination of  $\Gamma$ (invisible) from a fit to the visible Z decay modes.

#### Γ(hadrons)

#### Γ<sub>6</sub>

This parameter is not directly used in the 5-parameter fit assuming lepton universality, but is derived using the fit results. See the 'Note on the Z Boson.'

VALUE (MeV)	EVTS	DOCUMENT ID	TECN	COMMENT
1744.4±2.0 OUR FIT				
$1745.4 \pm 3.5$	4.10M	ABBIENDI	01A OPAL	<i>E</i> <sup>ee</sup> <sub>cm</sub> = 88–94 GeV
$1738.1 \pm 4.0$	3.70M	ABREU	00F DLPH	<i>E<sup>ee</sup></i> <sub>cm</sub> = 88–94 GeV
$1751.1 \pm 3.8$	3.54M	ACCIARRI	00C L3	<i>E<sup>ee</sup></i> <sub>cm</sub> = 88–94 GeV
$1744.0 \pm 3.4$	4.07M	BARATE	00C ALEP	<i>E</i> <sup>ee</sup> <sub>cm</sub> = 88–94 GeV

#### **Z BRANCHING RATIOS**

OUR FIT is obtained using the fit procedure and correlations as determined by the LEP Electroweak Working Group (see the "Note on the Z boson").

$\Gamma(hadrons)/\Gamma(e^+e^-)$					$\Gamma_6/\Gamma_1$
VALUE	<u>EVTS</u>	DOCUMENT ID	<u> </u>	<b>TECN</b>	COMMENT
20.804 $\pm$ 0.050 OUR FIT					
$20.902 \pm 0.084$	137.0K	<sup>25</sup> ABBIENDI	01A C	OPAL	<i>E</i> <sup>ee</sup> <sub>cm</sub> = 88–94 GeV
$20.88~\pm~0.12$	117.8k	ABREU	00f D	OLPH	$E_{\rm cm}^{ee}$ = 88–94 GeV
$20.816 \pm 0.089$	124.4k	ACCIARRI	00C L	.3	$E_{\rm cm}^{ee}$ = 88–94 GeV
$20.677 \pm 0.075$		<sup>26</sup> BARATE	00C A	ALEP	<i>E<sup>ee</sup></i> <sub>cm</sub> = 88–94 GeV
• • • We do not use the fe	ollowing d	lata for averages, fit	ts, limit	ts, etc.	• • •
$20.74~\pm~0.18$	31.4k	ABREU	94 D	DLPH	Repl. by ABREU 00F
$20.96~\pm~0.15$	38k	ACCIARRI	94 L	.3	Repl. by ACCIA- RRI 00C
$20.83~\pm~0.16$	42k	AKERS	94 C	OPAL	Repl. by ABBIENDI 01A
$20.59~\pm~0.15$	45.8k	BUSKULIC	94 A	ALEP	Repl. by BARATE 00C
27.0 $+11.7$ -8.8	12	<sup>27</sup> ABRAMS	89d N	/IRK2	<i>E<sup>ee</sup></i> <sub>cm</sub> = 89–93 GeV

<sup>25</sup> ABBIENDI 01A error includes approximately 0.067 due to statistics, 0.040 due to event selection systematics, 0.027 due to the theoretical uncertainty in *t*-channel prediction, and 0.014 due to LEP energy uncertainty.

<sup>26</sup> BARATE 00C error includes approximately 0.062 due to statistics, 0.033 due to experimental systematics, and 0.026 due to the theoretical uncertainty in *t*-channel prediction.  $^{27}$  ABRAMS 89D have included both statistical and systematic uncertainties in their quoted errors.

## $\Gamma(\text{hadrons})/\Gamma(\mu^+\mu^-)$

drons)/I ( $\mu^+\mu^-$ )  $\Gamma_6/\Gamma_2$ OUR FIT is obtained using the fit procedure and correlations as determined by the LEP Electroweak Working Group (see the "Note on the Z boson").

VALUE	EVTS DOCUMENT ID		TECN	COMMENT
20.785 $\pm$ 0.033 OUR FIT				
$20.811 \!\pm\! 0.058$	182.8K	<sup>28</sup> ABBIENDI 01	A OPAL	<i>E<sup>ee</sup></i> <sub>cm</sub> = 88–94 GeV
$20.65 \pm 0.08$	157.6k	ABREU 00	F DLPH	$E_{\rm cm}^{ee}$ = 88–94 GeV
$20.861 \!\pm\! 0.097$	113.4k		C L3	<i>E</i> <sup>ee</sup> <sub>cm</sub> = 88–94 GeV
$20.799 \!\pm\! 0.056$		<sup>29</sup> BARATE 00	C ALEP	<i>E<sup>ee</sup></i> <sub>cm</sub> = 88–94 GeV
$\bullet \bullet \bullet$ We do not use the f	ollowing d	ata for averages, fits, li	mits, etc	. • • •
$20.54 \pm 0.14$	45.6k	ABREU 94	DLPH	Repl. by ABREU 00F
$21.02 \pm 0.16$	34k	ACCIARRI 94	L3	Repl. by ACCIA-
$20.78 \pm 0.11$	57k	AKERS 94	OPAL	RRI 00C Repl. by ABBIENDI 01A
$20.83 \pm 0.15$	46.4k	BUSKULIC 94	ALEP	Repl. by BARATE 00C
$18.9 \begin{array}{c} +7.1 \\ -5.3 \end{array}$	13	<sup>30</sup> ABRAMS 89	D MRK2	$E_{\rm cm}^{ee}$ = 89–93 GeV

<sup>28</sup>ABBIENDI 01A error includes approximately 0.050 due to statistics and 0.027 due to event selection systematics.

<sup>29</sup>BARATE 00C error includes approximately 0.053 due to statistics and 0.021 due to experimental systematics.

<sup>30</sup> ABRAMS 89D have included both statistical and systematic uncertainties in their quoted errors.

Citation: K. Hagiwara et al. (Particle Data Group), Phys. Rev. D 66, 010001 (2002) and 2003 partial update for edition 2004 (URL: http://pdg.lbl.gov)

 $\Gamma( ext{hadrons})/\Gamma( au^+ au^-)$ 

 $\Gamma_6/\Gamma_3$ 

OUR FIT is obtained using the fit procedure and correlations as determined by the LEP Electroweak Working Group (see the "Note on the Z boson").

VALUE	EVTS	DOCUMENT ID	TECN	COMMENT
20.764 $\pm$ 0.045 OUR FIT				
$20.832 \!\pm\! 0.091$	151.5K	<sup>31</sup> ABBIENDI	01A OPAL	$E_{\rm cm}^{ee}$ = 88–94 GeV
$20.84 \pm 0.13$	104.0k	ABREU	00F DLPH	$E_{\rm cm}^{ee}$ = 88–94 GeV
$20.792 \!\pm\! 0.133$	103.0k	ACCIARRI	00C L3	$E_{\rm cm}^{ee}$ = 88–94 GeV
$20.707 \!\pm\! 0.062$		<sup>32</sup> BARATE	00C ALEF	<i>E</i> <sup><i>ee</i></sup> <sub>cm</sub> = 88–94 GeV
$\bullet \bullet \bullet$ We do not use the f	ollowing d	ata for averages, fit	s, limits, et	C. ● ● ●
$20.68 \pm 0.18$	25k	ABREU	94 DLPH	Repl. by ABREU 00F
$20.80 \pm 0.20$	25k	ACCIARRI	94 L3	Repl. by ACCIA- RRI 00C
$21.01 \pm 0.15$	47k	AKERS	94 OPAL	
$20.70 \pm 0.16$	45.1k	BUSKULIC	94 ALEF	
$15.2 \begin{array}{c} +4.8 \\ -3.9 \end{array}$	21	<sup>33</sup> ABRAMS	89d MRK	$E_{cm}^{ee} = 89-93 \text{ GeV}$

<sup>31</sup>ABBIENDI 01A error includes approximately 0.055 due to statistics and 0.071 due to event selection systematics.

 $^{32}$  BARATE 00C error includes approximately 0.054 due to statistics and 0.033 due to experimental systematics.

<sup>33</sup> ABRAMS 89D have included both statistical and systematic uncertainties in their quoted errors.

## $\Gamma(hadrons)/\Gamma(\ell^+\ell^-)$

 $\Gamma_6/\Gamma_4$ 

 $\ell$  indicates each type of lepton (*e*,  $\mu$ , and  $\tau$ ), not sum over them. Our fit result is obtained requiring lepton universality.

Our fit result	is obtained	i requiring lepton uni	versanty.	
VALUE	EVTS	DOCUMENT ID	TECN	COMMENT
20.767±0.025 OUR	FIT			
$20.823 \!\pm\! 0.044$	471.3K	<sup>34</sup> ABBIENDI (	01A OPAL	<i>E<sup>ee</sup></i> <sub>cm</sub> = 88–94 GeV
$20.730 \!\pm\! 0.060$	379.4k	ABREU (	00F DLPH	<i>E</i> <sup>ee</sup> <sub>cm</sub> = 88–94 GeV
$20.810 \!\pm\! 0.060$	340.8k	ACCIARRI (	00C L3	<i>E<sup>ee</sup></i> <sub>cm</sub> = 88–94 GeV
$20.725 \!\pm\! 0.039$	500k	<sup>35</sup> BARATE (	00c ALEP	<i>E</i> <sup>ee</sup> <sub>cm</sub> = 88–94 GeV
• • • We do not us	e the follo	wing data for average	es, fits, limi	ts, etc. ● ● ●
$20.62 \pm 0.10$	102k	ABREU 9	94 DLPH	Repl. by ABREU 00F
$20.93 \pm 0.10$	97k	ACCIARRI 9	94 L3	Repl. by ACCIARRI 00C
$20.835 \pm 0.086$	146k	AKERS 9	94 OPAL	Repl. by ABBIENDI 01A
$20.69 \pm 0.09$	137.3k	BUSKULIC	94 ALEP	Repl. by BARATE 00C
$18.9 \begin{array}{c} +3.6 \\ -3.2 \end{array}$	46	ABRAMS 8	89b MRK2	<i>E</i> <sup>ee</sup> <sub>cm</sub> = 89–93 GeV

<sup>34</sup> ABBIENDI 01A error includes approximately 0.034 due to statistics and 0.027 due to event selection systematics.

<sup>35</sup> BARATE 00C error includes approximately 0.033 due to statistics, 0.020 due to experimental systematics, and 0.005 due to the theoretical uncertainty in *t*-channel prediction.

#### $\Gamma(hadrons)/\Gamma_{total}$

Γ<sub>6</sub>/Γ

This parameter is not directly used in the overall fit but is derived using the fit results; see the 'Note on the Z Boson.' VALUE (%) DOCUMENT ID

#### 69.911±0.056 OUR FIT

Citation: K. Hagiwara et al. (Particle Data Group), Phys. Rev. D 66, 010001 (2002) and 2003 partial update for edition 2004 (URL: http://pdg.lbl.gov)

 $\Gamma(e^+e^-)/\Gamma_{\text{total}}$ 

VALUE (%)

This parameter is not directly used in the overall fit but is derived using the fit results; see the 'Note on the Z Boson.'

DOCUMENT ID

#### 3.3632±0.0042 OUR FIT

## $\Gamma(\mu^+\mu^-)/\Gamma_{total}$

This parameter is not directly used in the overall fit but is derived using the fit results; see the 'Note on the Z Boson. DOCUMENT ID

VALUE (%) 3.3662±0.0066 OUR FIT

## $\Gamma(\tau^+\tau^-)/\Gamma_{\text{total}}$

 $\Gamma_3/\Gamma$ This parameter is not directly used in the overall fit but is derived using the fit results; see the 'Note on the Z Boson.'

VALUE (%)

#### 3.3696±0.0083 OUR FIT

## $\Gamma(\ell^+\ell^-)/\Gamma_{total}$

 $\ell$  indicates each type of lepton (e,  $\mu$ , and au), not sum over them.

DOCUMENT ID

Our fit result assumes lepton universality.

This parameter is not directly used in the overall fit but is derived using the fit results; see the 'Note on the Z Boson.'

DOCUMENT ID

#### 3.3658±0.0023 OUR FIT

## $\Gamma(invisible)/\Gamma_{total}$

See the data, the note, and the fit result for the partial width,  $\Gamma_5$ , above.

VALUE (%)

VALUE

VALUE (%)

DOCUMENT ID 20.000±0.055 OUR FIT

 $\Gamma(\mu^+\mu^-)/\Gamma(e^+e^-)$ 

This parameter is not directly used in the overall fit but is derived using the fit results; see the 'Note on the Z Boson.' DOCUMENT ID

VALUE 1.0009±0.0028 OUR FIT

 $\Gamma(\tau^+\tau^-)/\Gamma(e^+e^-)$ 

 $\Gamma_3/\Gamma_1$ This parameter is not directly used in the overall fit but is derived using the fit results; see the 'Note on the Z Boson.'

DOCUMENT ID

1.0019±0.0032 OUR FIT

 $\Gamma_1/\Gamma$ 

 $\Gamma_2/\Gamma$ 

 $\Gamma_5/\Gamma$ 

Γ4/Γ

 $\Gamma_2/\Gamma_1$ 

#### $\Gamma((u\overline{u}+c\overline{c})/2)/\Gamma(hadrons)$

#### $\Gamma_7/\Gamma_6$

This quantity is the branching ratio of  $Z \rightarrow$  "up-type" quarks to  $Z \rightarrow$  hadrons. Except ACKERSTAFF 97T the values of  $Z \rightarrow$  "up-type" and  $Z \rightarrow$  "down-type" branchings are extracted from measurements of  $\Gamma$ (hadrons), and  $\Gamma(Z \rightarrow \gamma + \text{jets})$  where  $\gamma$  is a high-energy (>5 GeV) isolated photon. As the experiments use different procedures and slightly different values of  $M_Z$ ,  $\Gamma$ (hadrons) and  $\alpha_s$  in their extraction procedures, our average has to be taken with caution.

VALUE	DOCUMENT ID	TECN	COMMENT
$0.145 \pm 0.015$ OUR AVERAGE			
$0.160\!\pm\!0.019\!\pm\!0.019$	<sup>36</sup> ACKERSTAFF	97⊤ OPAL	<i>E</i> <sup>ee</sup> <sub>cm</sub> = 88–94 GeV
$0.137^{+0.038}_{-0.054}$	<sup>37</sup> ABREU	95x DLPH	<i>E<sup>ee</sup></i> = 88–94 GeV
$0.139 \pm 0.026$	<sup>38</sup> ACTON	93F OPAL	<i>E</i> <sup>ee</sup> <sub>cm</sub> = 88–94 GeV
$0.137 \pm 0.033$	<sup>39</sup> ADRIANI	93 L3	$E_{\rm cm}^{ee}$ = 91.2 GeV

<sup>36</sup> ACKERSTAFF 97T measure  $\Gamma_{u\overline{u}}/(\Gamma_{d\overline{d}}+\Gamma_{u\overline{u}}+\Gamma_{s\overline{s}}) = 0.258 \pm 0.031 \pm 0.032$ . To obtain this branching ratio authors use  $R_c+R_b = 0.380 \pm 0.010$ . This measurement is fully negatively correlated with the measurement of  $\Gamma_{d\overline{d}}, s\overline{s}/(\Gamma_{d\overline{d}}+\Gamma_{u\overline{u}}+\Gamma_{s\overline{s}})$  given in the next data block.

<sup>37</sup> ABREU 95x use  $M_Z = 91.187 \pm 0.009$  GeV,  $\Gamma$ (hadrons) = 1725 ± 12 MeV and  $\alpha_s = 0.123 \pm 0.005$ . To obtain this branching ratio we divide their value of  $C_{2/3} = 0.91 + 0.25$ by their value of  $(3C_{1/3} + 2C_{2/3}) = 6.66 \pm 0.05$ .

 $^{38}\,\rm ACTON$  93F use the LEP 92 value of  $\Gamma(\rm hadrons)=1740\pm12$  MeV and  $\alpha_s=0.122^{+0.006}_{-0.005}.$ 

<sup>39</sup> ADRIANI 93 use  $M_Z = 91.181 \pm 0.022$  GeV,  $\Gamma$ (hadrons) = 1742 ± 19 MeV and  $\alpha_s = 0.125 \pm 0.009$ . To obtain this branching ratio we divide their value of  $C_{2/3} = 0.92 \pm 0.22$  by their value of  $(3C_{1/3} + 2C_{2/3}) = 6.720 \pm 0.076$ .

### $\Gamma((d\overline{d} + s\overline{s} + b\overline{b})/3)/\Gamma(hadrons)$

 $\Gamma_8/\Gamma_6$ 

This quantity is the branching ratio of  $Z \rightarrow$  "down-type" quarks to  $Z \rightarrow$  hadrons. Except ACKERSTAFF 97T the values of  $Z \rightarrow$  "up-type" and  $Z \rightarrow$  "down-type" branchings are extracted from measurements of  $\Gamma$ (hadrons), and  $\Gamma(Z \rightarrow \gamma + \text{jets})$  where  $\gamma$  is a high-energy (>5 GeV) isolated photon. As the experiments use different procedures and slightly different values of  $M_Z$ ,  $\Gamma$ (hadrons) and  $\alpha_s$  in their extraction procedures, our average has to be taken with caution.

VALUE	<u>DOCUMENT ID</u>		TECN	COMMENT
$0.237 \pm 0.009$ OUR AVERAGE				
$0.230\!\pm\!0.010\!\pm\!0.010$	<sup>40</sup> ACKERSTAFF	<b>97</b> ⊤	OPAL	<i>E</i> <sup>ee</sup> <sub>cm</sub> = 88–94 GeV
$0.243^{+0.036}_{-0.026}$	<sup>41</sup> ABREU	95X	DLPH	$E_{\rm cm}^{ee}$ = 88–94 GeV
$0.241 \pm 0.017$	<sup>42</sup> ACTON	93F	OPAL	$E_{\rm cm}^{ee}$ = 88–94 GeV
$0.243 \pm 0.022$	<sup>43</sup> ADRIANI	93	L3	$E_{\rm Cm}^{ee}$ = 91.2 GeV

<sup>40</sup> ACKERSTAFF 97T measure  $\Gamma_{d\overline{d},s\overline{s}}/(\Gamma_{d\overline{d}}+\Gamma_{u\overline{u}}+\Gamma_{s\overline{s}}) = 0.371 \pm 0.016 \pm 0.016$ . To obtain this branching ratio authors use  $R_c+R_b = 0.380 \pm 0.010$ . This measurement is fully negatively correlated with the measurement of  $\Gamma_{u\overline{u}}/(\Gamma_{d\overline{d}}+\Gamma_{u\overline{u}}+\Gamma_{s\overline{s}})$  presented in the previous data block.

<sup>41</sup> ABREU 95X use  $M_Z = 91.187 \pm 0.009$  GeV,  $\Gamma$ (hadrons) = 1725 ± 12 MeV and  $\alpha_s = 0.123 \pm 0.005$ . To obtain this branching ratio we divide their value of  $C_{1/3} = 1.62 \substack{+0.24 \\ -0.17}$  by their value of  $(3C_{1/3} + 2C_{2/3}) = 6.66 \pm 0.05$ .

 $^{42}\rm\,ACTON$  93F use the LEP 92 value of  $\Gamma(\rm hadrons)=1740\pm12~MeV$  and  $\alpha_s=0.122^{+0.006}_{-0.005}.$ 

<sup>43</sup> ADRIANI 93 use  $M_Z = 91.181 \pm 0.022$  GeV,  $\Gamma$ (hadrons) = 1742 ± 19 MeV and  $\alpha_s = 0.125 \pm 0.009$ . To obtain this branching ratio we divide their value of  $C_{1/3} = 1.63 \pm 0.15$  by their value of  $(3C_{1/3} + 2C_{2/3}) = 6.720 \pm 0.076$ .

#### $R_{c} = \Gamma(c\overline{c})/\Gamma(hadrons)$

#### **Γ**9/Γ<sub>6</sub>

OUR FIT is obtained by a simultaneous fit to several *c*- and *b*-quark measurements as explained in the "Note on the *Z* boson." As a cross check we have also performed a weighted average of the  $R_c$  measurements. Taking into account the various common systematic errors, we obtain  $R_c = 0.1679 \pm 0.0059$ .

The Standard Model predicts  $R_c = 0.1723$  for  $m_t = 174.3$  GeV and  $M_H = 150$  GeV.

VALUE	DOCUMENT ID	TECN	COMMENT
0.1683±0.0047 OUR FIT			
$0.1665 \pm 0.0051 \pm 0.0081$	<sup>44</sup> ABREU	00 DLPH	<i>E<sup>ee</sup></i> = 88–94 GeV
$0.1698 \!\pm\! 0.0069$			<i>E<sup>ee</sup></i> = 88–94 GeV
$0.180\ \pm 0.011\ \pm 0.013$	<sup>46</sup> ACKERSTAFF	98e OPAL	<i>E<sup>ee</sup></i> = 88–94 GeV
$0.167\ \pm 0.011\ \pm 0.012$	<sup>47</sup> ALEXANDER	96r OPAL	<i>E<sup>ee</sup></i> = 88–94 GeV
$\bullet \bullet \bullet$ We do not use the	following data for a	verages, fits,	limits, etc. • • •
$0.1675 \!\pm\! 0.0062 \!\pm\! 0.0103$	<sup>48</sup> BARATE	98t ALEP	Repl. by BARATE 00B
$0.1689 \pm 0.0095 \pm 0.0068$	<sup>49</sup> BARATE	98⊤ ALEP	Repl. by BARATE 00B
$0.1623 \pm 0.0085 \pm 0.0209$	<sup>50</sup> ABREU	95d DLPH	<i>E<sup>ee</sup></i> <sub>cm</sub> = 88–94 GeV
$0.142\ \pm 0.008\ \pm 0.014$	<sup>51</sup> AKERS	950 OPAL	Repl. by ACKERSTAFF 98E
$0.165\ \pm 0.005\ \pm 0.020$	<sup>52</sup> BUSKULIC	94g ALEP	Repl. by BARATE 00B

- <sup>44</sup> ABREU 00 obtain this result properly combining the measurement from the  $D^{*+}$  production rate ( $R_c = 0.1610 \pm 0.0104 \pm 0.0077 \pm 0.0043$  (BR)) with that from the overall charm counting ( $R_c = 0.1692 \pm 0.0047 \pm 0.0063 \pm 0.0074$  (BR)) in  $c\overline{c}$  events. The systematic error includes an uncertainty of  $\pm 0.0054$  due to the uncertainty on the charmed hadron branching fractions.
- <sup>45</sup> BARATE 00B use exclusive decay modes to independently determine the quantities  $R_c \times f(c \rightarrow X)$ ,  $X = D^0$ ,  $D^+$ ,  $D_s^+$ , and  $\Lambda_c$ . Estimating  $R_c \times f(c \rightarrow \Xi_c / \Omega_c) = 0.0034$ , they simply sum over all the charm decays to obtain  $R_c = 0.1738 \pm 0.0047 \pm 0.0088 \pm 0.0075$ (BR). This is combined with all previous ALEPH measurements (BARATE 98T and BUSKULIC 94G,  $R_c = 0.1681 \pm 0.0054 \pm 0.0062$ ) to obtain the quoted value.

<sup>46</sup> ACKERSTAFF 98E use an inclusive/exclusive double tag. In one jet  $D^{*\pm}$  mesons are exclusively reconstructed in several decay channels and in the opposite jet a slow pion (opposite charge inclusive  $D^{*\pm}$ ) tag is used. The *b* content of this sample is measured by the simultaneous detection of a lepton in one jet and an inclusively reconstructed  $D^{*\pm}$  meson in the opposite jet. The systematic error includes an uncertainty of  $\pm 0.006$ due to the external branching ratios.

<sup>47</sup> ALEXANDER 96R obtain this value via direct charm counting, summing the partial contributions from  $D^0$ ,  $D^+$ ,  $D_s^+$ , and  $\Lambda_c^+$ , and assuming that strange-charmed baryons account for the 15% of the  $\Lambda_c^+$  production. An uncertainty of ±0.005 due to the uncertainties in the charm hadron branching ratios is included in the overall systematics.

<sup>48</sup> BARATE 98T perform a simultaneous fit to the *p* and  $p_T$  spectra of electrons from hadronic *Z* decays. The semileptonic branching ratio  $B(c \rightarrow e)$  is taken as  $0.098 \pm 0.005$  and the systematic error includes an uncertainty of  $\pm 0.0084$  due to this.

 $^{49}$  BARATE 98T obtain this result combining two double-tagging techniques. Searching for a *D* meson in each hemisphere by full reconstruction in an exclusive decay mode gives

 $R_c = 0.173 \pm 0.014 \pm 0.0009$ . The same tag in combination with inclusive identification using the slow pion from the  $D^{*+} \rightarrow D^0 \pi^+$  decay in the opposite hemisphere yields  $R_c = 0.166 \pm 0.012 \pm 0.009$ . The  $R_b$  dependence is given by  $R_c = 0.1689 - 0.023 \times (R_b - 0.2159)$ . The three measurements of BARATE 98T are combined with BUSKULIC 94G to give the average  $R_c = 0.1681 \pm 0.0054 \pm 0.0062$ .

- <sup>50</sup> ABREU 95D perform a maximum likelihood fit to the combined p and  $p_T$  distributions of single and dilepton samples. The second error includes an uncertainty of  $\pm 0.0124$  due to models and branching ratios.
- <sup>51</sup> AKERS 950 use the presence of a  $D^{*\pm}$  to tag  $Z \rightarrow c\overline{c}$  with  $D^* \rightarrow D^0 \pi$  and  $D^0 \rightarrow K\pi$ . They measure  $P_c * \Gamma(c\overline{c})/\Gamma(\text{hadrons})$  to be  $(1.006 \pm 0.055 \pm 0.061) \times 10^{-3}$ , where  $P_c$  is the product branching ratio  $B(c \rightarrow D^*)B(D^* \rightarrow D^0\pi)B(D^0 \rightarrow K\pi)$ . Assuming that  $P_c$  remains unchanged with energy, they use its value  $(7.1 \pm 0.5) \times 10^{-3}$  determined at CESR/PETRA to obtain  $\Gamma(c\overline{c})/\Gamma(\text{hadrons})$ . The second error of AKERS 950 includes an uncertainty of  $\pm 0.011$  from the uncertainty on  $P_c$ .
- <sup>52</sup> BUSKULIC 94G perform a simultaneous fit to the *p* and  $p_T$  spectra of both single and dilepton events.

#### $R_{b} = \Gamma(b\overline{b})/\Gamma(hadrons)$

#### $\Gamma_{10}/\Gamma_6$

OUR FIT is obtained by a simultaneous fit to several *c*- and *b*-quark measurements as explained in the "Note on the *Z* boson." As a cross check we have also performed a weighted average of the  $R_b$  measurements taking into account the various common systematic errors. For  $R_c = 0.1683$  (as given by OUR FIT above), we obtain  $R_b$ = 0.21623 ± 0.00076. For an expected Standard Model value of  $R_c = 0.1723$ , our weighted average gives  $R_b = 0.21614 \pm 0.00076$ .

The Standard Model predicts  $R_b=0.21581$  for  $m_t=174.3~{\rm GeV}$  and  $M_H=150~{\rm GeV}.$ 

VALUE	DOCUMENT ID		TECN	COMMENT
0.21647±0.00072 OUR FIT				
$0.2174\ \pm 0.0015\ \pm 0.0028$	<sup>53</sup> ACCIARRI	00	L3	<i>E</i> <sup>ee</sup> <sub>cm</sub> = 89–93 GeV
$0.2178 \ \pm 0.0011 \ \pm 0.0013$	<sup>54</sup> ABBIENDI	<b>99</b> B	OPAL	$E_{\rm cm}^{ee}$ = 88–94 GeV
$0.21634 \pm 0.00067 \pm 0.00060$	<sup>55</sup> ABREU	<b>99</b> B	DLPH	$E_{\rm cm}^{ee}=$ 88–94 GeV
$0.2142\ \pm 0.0034\ \pm 0.0015$	<sup>56</sup> ABE	<b>98</b> D	SLD	$E_{\rm cm}^{ee}$ = 91.2 GeV
$0.2159\ \pm 0.0009\ \pm 0.0011$	<sup>57</sup> BARATE	97F	ALEP	<i>E</i> <sup>ee</sup> <sub>cm</sub> = 88–94 GeV
$\bullet$ $\bullet$ We do not use the follo	wing data for avera	ges, f	its, limi	ts, etc. ● ● ●
$0.2175 \ \pm 0.0014 \ \pm 0.0017$	<sup>58</sup> ACKERSTAFF	<b>97</b> K	OPAL	Repl. by ABBIENDI 99B
$0.2167 \ \pm 0.0011 \ \pm 0.0013$	<sup>59</sup> BARATE	97E	ALEP	<i>E</i> <sup>ee</sup> <sub>cm</sub> = 88–94 GeV
$0.229 \pm 0.011$	<sup>60</sup> ABE	96E	SLD	Repl. by ABE 98D
$0.2216\ \pm 0.0016\ \pm 0.0021$	<sup>61</sup> ABREU	96	DLPH	Repl. by ABREU 99B
$0.2145\ \pm 0.0089\ \pm 0.0067$	<sup>62</sup> ABREU	<b>95</b> D	DLPH	<i>E</i> <sup>ee</sup> <sub>cm</sub> = 88–94 GeV
$0.219 \pm 0.006 \pm 0.005$	<sup>63</sup> BUSKULIC	<b>94</b> G	ALEP	$E_{\rm cm}^{ee}=$ 88–94 GeV
$0.251 \ \pm 0.049 \ \pm 0.030$	<sup>64</sup> JACOBSEN	91	MRK2	$E_{\rm cm}^{ee} = 91 { m GeV}$
F.2				

<sup>53</sup> ACCIARRI 00 obtain this result using a double-tagging technique, with a high  $p_T$  lepton tag and an impact parameter tag in opposite hemispheres.

<sup>54</sup> ABBIENDI 99B tag Z → bb decays using leptons and/or separated decay vertices. The b-tagging efficiency is measured directly from the data using a double-tagging technique.
<sup>55</sup> ABREU 99B obtain this result combining in a multivariate analysis several tagging methods (impact parameter and secondary vertex reconstruction, complemented by event shape variables). For R<sub>c</sub> different from its Standard Model value of 0.172, R<sub>b</sub> varies as -0.024×(R<sub>c</sub>-0.172).

- <sup>56</sup> ABE 98D use a double tag based on 3D impact parameter with reconstruction of secondary vertices. The charm background is reduced by requiring the invariant mass at the secondary vertex to be above 2 GeV. The systematic error includes an uncertainty of  $\pm 0.0002$  due to the uncertainty on  $R_c$ .
- <sup>57</sup> BARATE 97F combine the lifetime-mass hemisphere tag (BARATE 97E) with event shape information and lepton tag to identify  $Z \rightarrow b\overline{b}$  candidates. They further use *c* and *u d s*-selection tags to identify the background. For  $R_c$  different from its Standard Model value of 0.172,  $R_b$  varies as  $-0.019 \times (R_c 0.172)$ .
- <sup>58</sup> ACKERSTAFF 97K use lepton and/or separated decay vertex to tag independently each hemisphere. Comparing the numbers of single- and double-tagged events, they determine the *b*-tagging efficiency directly from the data.
- $^{59}$  BARATE 97E combine a lifetime tag with a mass cut based on the mass difference between c hadrons and b hadrons. Included in BARATE 97F.
- <sup>60</sup> ABE 96E obtain this value by combining results from three different *b*-tagging methods (2D impact parameter, 3D impact parameter, and 3D displaced vertex).
- <sup>61</sup>ÅBREU 96 obtain this result combining several analyses (double lifetime tag, mixed tag and multivariate analysis). This value is obtained assuming  $R_c = \Gamma(c \overline{c})/\Gamma(\text{hadrons}) = 0.172$ . For a value of  $R_c$  different from this by an amount  $\Delta R_c$  the change in the value is given by  $-0.087 \cdot \Delta R_c$ .
- <sup>62</sup> ABREU 95D perform a maximum likelihood fit to the combined p and  $p_T$  distributions of single and dilepton samples. The second error includes an uncertainty of  $\pm 0.0023$  due to models and branching ratios.
- <sup>63</sup>BUSKULIC 94G perform a simultaneous fit to the p and  $p_T$  spectra of both single and dilepton events.
- <sup>64</sup> JACOBSEN 91 tagged  $b\overline{b}$  events by requiring coincidence of  $\geq$  3 tracks with significant impact parameters using vertex detector. Systematic error includes lifetime and decay uncertainties (±0.014).

#### $\Gamma(b\overline{b}b\overline{b})/\Gamma(hadrons)$

 $\Gamma_{11}/\Gamma_6$ 

VALUE (units 10 <sup>-4</sup> )	DOCUMENT ID	TECN	COMMENT
5.2±1.9 OUR AVERAGE			
$3.6 \pm 1.7 \pm 2.7$	<sup>65</sup> ABBIENDI	01G OPAL	<i>E</i> <sup>ee</sup> <sub>cm</sub> = 88–94 GeV
$6.0\!\pm\!1.9\!\pm\!1.4$	<sup>66</sup> ABREU	99∪ DLPH	<i>E</i> <sup>ee</sup> <sub>cm</sub> = 88–94 GeV

<sup>65</sup> ABBIENDI 01G use a sample of four-jet events from hadronic Z decays. To enhance the  $b\overline{b}b\overline{b}$  signal, at least three of the four jets are required to have a significantly detached secondary vertex.

<sup>66</sup>ABREU 99U force hadronic Z decays into 3 jets to use all the available phase space and require a *b* tag for every jet. This decay mode includes primary and secondary 4*b* production, *e.g.*, from gluon splitting to  $b\overline{b}$ .

$\Gamma(ggg)/\Gamma(hadrons)$						$\Gamma_{12}/\Gamma_6$
VALUE	CL%	DOCUMENT ID	Т	ECN	COMMENT	
<1.6 × 10 <sup>-2</sup>	95	67 ABREU	96s D	DLPH	$E_{cm}^{ee} = 88-94$	GeV

<sup>67</sup> This branching ratio is slightly dependent on the jet-finder algorithm. The value we quote is obtained using the JADE algorithm, while using the DURHAM algorithm ABREU 96S obtain an upper limit of  $1.5 \times 10^{-2}$ .

$\Gamma(\pi^0\gamma)/\Gamma_{ ext{total}}$					Г <sub>13</sub> /Г
VALUE	<u>CL%</u>	DOCUMENT ID	7	TECN	COMMENT
<5.2 × 10 <sup>-5</sup>	95	<sup>68</sup> ACCIARRI	95G L	L3	<i>E</i> <sup>ee</sup> <sub>cm</sub> = 88–94 GeV
$< 5.5  imes 10^{-5}$	95	ABREU	94b C	DLPH	<i>E</i> <sup>ee</sup> <sub>cm</sub> = 88–94 GeV
$< 2.1 \times 10^{-4}$	95	DECAMP	92 A	ALEP	<i>E</i> <sup>ee</sup> <sub>cm</sub> = 88–94 GeV
$< 1.4 \times 10^{-4}$	95	AKRAWY	91F (	OPAL	$E_{\rm cm}^{ee}$ = 88–94 GeV
HTTP://PDG.LB	L.GOV	Page 32		Cre	ated: 6/2/2003 17:56

 $^{68}$  This limit is for both decay modes  $Z \to ~\pi^0 \, \gamma /\gamma \, \gamma$  which are indistinguishable in ACCIA-RRI 95G.

KKI 95G.					
$\Gamma(\eta\gamma)/\Gamma_{ ext{total}}$					Г <sub>14</sub> /Г
VALUE	<u>CL%</u>	DOCUMENT ID			COMMENT
$< 7.6 \times 10^{-5}$	95	ACCIARRI	<b>95</b> G	L3	$E_{\rm cm}^{ee}$ = 88–94 GeV
$< 8.0 \times 10^{-5}$	95	ABREU	<b>94</b> B	DLPH	$E_{\rm cm}^{ee}$ = 88–94 GeV
<5.1 × 10 <sup>=5</sup>	95	DECAMP	92	ALEP	$E_{\rm cm}^{ee}$ = 88–94 GeV
$< 2.0 \times 10^{-4}$	95	AKRAWY	91F	OPAL	$E_{\rm Cm}^{ee}$ = 88–94 GeV
$\Gamma(\omega\gamma)/\Gamma_{ ext{total}}$					Γ <sub>15</sub> /Ι
VALUE	<u>CL%</u>	DOCUMENT ID		TECN	COMMENT
<6.5 × 10 <sup>-4</sup>	95	ABREU	<b>94</b> B	DLPH	$E_{\rm cm}^{ee}$ = 88–94 GeV
$\Gamma(\eta'(958)\gamma)/\Gamma_{\text{total}}$					Г <sub>16</sub> /I
VALUE	<u>CL%</u>	DOCUMENT ID			
<4.2 × 10 <sup>-5</sup>	95	DECAMP	92	ALEP	$E_{\rm cm}^{ee}$ = 88–94 GeV
<b>Γ(γγ)/Γ<sub>total</sub></b> This decay would	violate the	e Landau-Yang th	eorem	1.	Γ <sub>17</sub> /Ι
VALUE	<u>CL%</u>	DOCUMENT ID			COMMENT
<5.2 × 10 <sup>-5</sup>	95	<sup>69</sup> ACCIARRI	<b>95</b> G	L3	<i>E<sup>ee</sup></i> = 88–94 GeV
$< 5.5 \times 10^{-5}$	95	ABREU	<b>94</b> B	DLPH	$E_{\rm cm}^{ee} = 88-94 {\rm GeV}$
$< 1.4 \times 10^{-4}$	95	AKRAWY	91F	OPAL	$E_{\rm cm}^{ee}$ = 88–94 GeV
<sup>69</sup> This limit is for both RRI 95G.	i decay mo	odes $Z \to \pi^0 \gamma / \gamma$	$\gamma  wh$	ich are i	ndistinguishable in ACCIA
$\Gamma(\gamma\gamma\gamma)/\Gamma_{ ext{total}}$					Γ <sub>18</sub> /Ι
VALUE	<u>CL%</u>	DOCUMENT ID			
<1.0 × 10 <sup>-5</sup>	95	<sup>70</sup> ACCIARRI	<b>95</b> C		<i>E</i> <sup><i>ee</i></sup> <sub>cm</sub> = 88–94 GeV
$< 1.7 \times 10^{-5}$	95	<sup>70</sup> ABREU			<i>E</i> <sup>ee</sup> <sub>cm</sub> = 88–94 GeV
$< 6.6 \times 10^{-5}$	95	AKRAWY		OPAL	<i>E</i> <sup><i>ee</i></sup> <sub>cm</sub> = 88–94 GeV
<sup>70</sup> Limit derived in the	context of	f composite Z mc	del.		
Γ(π <sup>±</sup> W <sup>∓</sup> )/Γ <sub>total</sub> The value is for th	ne sum of	the charge states	indica	ated.	Γ <sub>19</sub> /Ι
VALUE	<u>CL%</u>	DOCUMENT ID			COMMENT
<7 × 10 <sup>-5</sup>	95	DECAMP	92	ALEP	<i>E</i> <sup>ee</sup> <sub>cm</sub> = 88–94 GeV
$\Gamma( ho^{\pm} W^{\mp}) / \Gamma_{ ext{total}}$					Г <sub>20</sub> /І

The value is for the sum of the charge states indicated.						
VALUE	<u>CL%</u>	DOCUMENT ID		TECN	COMMENT	
<8.3 × 10 <sup>-5</sup>	95	DECAMP	92	ALEP	<i>E</i> <sup>ee</sup> <sub>cm</sub> = 88–94 GeV	

HTTP://PDG.LBL.GOV Page 33

Citation: K. Hagiwara et al. (Particle Data Group), Phys. Rev. D 66, 010001 (2002) and 2003 partial update for edition 2004 (URL: http://pdg.lbl.gov)

$\Gamma(J/\psi(1S)X)/\Gamma_{total}$ $\Gamma_{21}/\Gamma$							
VALUE (units $10^{-3}$ )	EVTS	DOCUMENT ID	TECN	COMMENT			
<b>3.51</b> +0.23 OUR AVERAGE Error includes scale factor of 1.1.							
$3.21\!\pm\!0.21\!+\!0.19\\-0.28$	553			<i>E</i> <sup>ee</sup> <sub>cm</sub> = 88–94 GeV			
$3.9 \ \pm 0.2 \ \pm 0.3$	511	<sup>72</sup> ALEXANDER	96b OPAL	<i>E</i> <sup><i>ee</i></sup> <sub>cm</sub> = 88–94 GeV			
$3.73\!\pm\!0.39\!\pm\!0.36$	153	<sup>73</sup> ABREU	94p DLPH	<i>E</i> <sup>ee</sup> <sub>cm</sub> = 88–94 GeV			
• • We do not use the following data for averages, fits, limits, etc. • •							
$3.40\!\pm\!0.23\!\pm\!0.27$	441	<sup>74</sup> ACCIARRI	97J L3	Repl. by ACCIARRI 99F			
<sup>71</sup> ACCIARRI 99F combine $\mu^+\mu^-$ and $e^+e^-J/\psi(1S)$ decay channels. The branching ratio for prompt $J/\psi(1S)$ production is measured to be $(2.1 \pm 0.6 \pm 0.4 \substack{+0.4 \\ -0.2}$ (theor.))×10 <sup>-4</sup> . <sup>72</sup> ALEXANDER 96B identify $J/\psi(1S)$ from the decays into lepton pairs. $(4.8 \pm 2.4)$ % of							
this branching ratio is due to prompt $J/\psi(1S)$ production (ALEXANDER 96N). <sup>73</sup> Combining $\mu^+\mu^-$ and $e^+e^-$ channels and taking into account the common systematic errors. $(7.7^{+6.3}_{-5.4})\%$ of this branching ratio is due to prompt $J/\psi(1S)$ production.							
<sup>74</sup> ACCIARRI 97J combine $\mu^+\mu^-$ and $e^+e^- J/\psi(1S)$ decay channels and take into account the common systematic error.							
$\Gamma(\psi(2S)X)/\Gamma_{ ext{total}}$				Г <sub>22</sub> /Г			
VALUE (units $10^{-3}$ )	EVTS	DOCUMENT ID	TECN				
$\frac{VALUE \text{ (units } 10^{-3})}{1.60 \pm 0.29 \text{ OUR AVER}}$	AGE			<u>COMMENT</u>			
$\frac{VALUE \text{ (units } 10^{-3})}{1.60 \pm 0.29 \text{ OUR AVER}}$ 1.6 $\pm 0.5 \pm 0.3$	<b>AGE</b> 39	<sup>75</sup> ACCIARRI	97J L3	$\frac{COMMENT}{E_{cm}^{ee} = 88-94 \text{ GeV}}$			
$\frac{VALUE \text{ (units } 10^{-3})}{1.60 \pm 0.29 \text{ OUR AVER}}$	AGE 39 46.9	<sup>75</sup> ACCIARRI <sup>76</sup> ALEXANDER	97ј L3 96в OPAL	$\frac{COMMENT}{E_{cm}^{ee} = 88-94 \text{ GeV}}$ $E_{cm}^{ee} = 88-94 \text{ GeV}$			
$\frac{VALUE \text{ (units } 10^{-3})}{1.60 \pm 0.29 \text{ OUR AVER}}$ 1.6 $\pm 0.5 \pm 0.3$	<b>AGE</b> 39	<sup>75</sup> ACCIARRI	97ј L3 96в OPAL	$\frac{COMMENT}{E_{cm}^{ee} = 88-94 \text{ GeV}}$			
VALUE (units $10^{-3}$ ) <b>1.60±0.29 OUR AVER</b> 1.6 ±0.5 ±0.3         1.6 ±0.3 ±0.2         1.60±0.73±0.33 <sup>75</sup> ACCIARRI 97J mea         = $\mu$ , $e$ ).	AGE 39 46.9 5.4 sure this	<ul> <li><sup>75</sup> ACCIARRI</li> <li><sup>76</sup> ALEXANDER</li> <li><sup>77</sup> ABREU</li> <li>branching ratio via</li> </ul>	97J L3 96B OPAL 94P DLPH the decay ch	$COMMENT$ $E_{Cm}^{ee} = 88-94 \text{ GeV}$ $E_{Cm}^{ee} = 88-94 \text{ GeV}$ $E_{Cm}^{ee} = 88-94 \text{ GeV}$ annel $\psi(2S) \rightarrow \ell^+ \ell^-$ ( $\ell$			
$\frac{VALUE \text{ (units } 10^{-3}\text{)}}{1.60 \pm 0.29 \text{ OUR AVER}}$ 1.6 ±0.5 ±0.3 1.6 ±0.3 ±0.2 1.60±0.73±0.33 <sup>75</sup> ACCIARRI 97J mea = $\mu$ , e). <sup>76</sup> ALEXANDER 96B $J/\psi \pi^+ \pi^-$ , with J	AGE 39 46.9 5.4 sure this measure $/\psi \rightarrow \ell^-$	75 ACCIARRI 76 ALEXANDER 77 ABREU branching ratio via this branching ra $+ \ell^{-}$ .	97J L3 96B OPAL 94P DLPH the decay ch tio via the	$COMMENT$ $E_{Cm}^{ee} = 88-94 \text{ GeV}$ $E_{Cm}^{ee} = 88-94 \text{ GeV}$ $E_{Cm}^{ee} = 88-94 \text{ GeV}$ annel $\psi(2S) \rightarrow \ell^+ \ell^-$ ( $\ell$ decay channel $\psi(2S) \rightarrow$			
$\frac{VALUE \text{ (units } 10^{-3}\text{)}}{1.60 \pm 0.29 \text{ OUR AVER}}$ 1.6 ±0.5 ±0.3 1.6 ±0.3 ±0.2 1.60±0.73±0.33 <sup>75</sup> ACCIARRI 97J mea = $\mu$ , e). <sup>76</sup> ALEXANDER 96B $J/\psi \pi^+ \pi^-$ , with J	AGE 39 46.9 5.4 sure this measure $/\psi \rightarrow \ell^-$	75 ACCIARRI 76 ALEXANDER 77 ABREU branching ratio via this branching ra $+ \ell^{-}$ .	97J L3 96B OPAL 94P DLPH the decay ch tio via the	$COMMENT$ $E_{Cm}^{ee} = 88-94 \text{ GeV}$ $E_{Cm}^{ee} = 88-94 \text{ GeV}$ $E_{Cm}^{ee} = 88-94 \text{ GeV}$ annel $\psi(2S) \rightarrow \ell^+ \ell^-$ ( $\ell$			
$\frac{VALUE \text{ (units } 10^{-3})}{1.60 \pm 0.29 \text{ OUR AVER}}$ $1.6 \pm 0.5 \pm 0.3$ $1.6 \pm 0.3 \pm 0.2$ $1.60 \pm 0.73 \pm 0.33$ $75 \text{ ACCIARRI } 97 \text{ J mea}$ $= \mu, e).$ $76 \text{ ALEXANDER } 96 \text{ B}$ $J/\psi \pi^{+} \pi^{-}, \text{ with } J$ $77 \text{ ABREU } 94 \text{ P measur}$ $J/\psi \rightarrow \mu^{+} \mu^{-}.$ $\Gamma(\chi_{c1}(1P)X)/\Gamma_{\text{total}}$	AGE 39 46.9 5.4 sure this measure $/\psi \rightarrow \ell^-$ re this bra	75 ACCIARRI 76 ALEXANDER 77 ABREU branching ratio via this branching ra $+ \ell^{-}$ .	97J L3 96B OPAL 94P DLPH the decay ch tio via the	$COMMENT$ $E_{Cm}^{ee} = 88-94 \text{ GeV}$ $E_{Cm}^{ee} = 88-94 \text{ GeV}$ $E_{Cm}^{ee} = 88-94 \text{ GeV}$ annel $\psi(2S) \rightarrow \ell^+ \ell^-$ ( $\ell$ decay channel $\psi(2S) \rightarrow$			
$\frac{VALUE \text{ (units } 10^{-3})}{1.60 \pm 0.29 \text{ OUR AVER}}$ 1.6 ±0.29 OUR AVER 1.6 ±0.3 ±0.2 1.60±0.73±0.33 <sup>75</sup> ACCIARRI 97J mea = $\mu$ , e). <sup>76</sup> ALEXANDER 96B $J/\psi \pi^+ \pi^-$ , with J <sup>77</sup> ABREU 94P measur $J/\psi \rightarrow \mu^+ \mu^-$ . $\Gamma(\chi_{c1}(1P)X)/\Gamma_{total}$ $VALUE \text{ (units } 10^{-3})$	AGE 39 46.9 5.4 sure this measure $/\psi \rightarrow \ell^-$ re this bra	75 ACCIARRI 76 ALEXANDER 77 ABREU branching ratio via this branching ra $+ \ell^{-}$ .	97J L3 96B OPAL 94P DLPH the decay ch tio via the tay channel $\psi$	$\frac{COMMENT}{E_{cm}^{ee} = 88-94 \text{ GeV}}$ $E_{cm}^{ee} = 88-94 \text{ GeV}$ $E_{cm}^{ee} = 88-94 \text{ GeV}$ annel $\psi(2S) \rightarrow \ell^+ \ell^-$ ( $\ell$ decay channel $\psi(2S) \rightarrow$ $(2S) \rightarrow J/\psi \pi^+ \pi^-$ , with			
$\frac{VALUE \text{ (units } 10^{-3})}{1.60 \pm 0.29 \text{ OUR AVER}}$ $1.6 \pm 0.5 \pm 0.3$ $1.6 \pm 0.3 \pm 0.2$ $1.60 \pm 0.73 \pm 0.33$ $^{75} \text{ ACCIARRI } 97 \text{ J mea}$ $= \mu, e).$ $^{76} \text{ ALEXANDER } 96 \text{ B}$ $J/\psi \pi^{+} \pi^{-}, \text{ with } J$ $^{77} \text{ ABREU } 94 \text{ P measur}$ $J/\psi \rightarrow \mu^{+} \mu^{-}.$ $\Gamma(\chi_{c1}(1P)X)/\Gamma_{\text{total}}$ $\frac{VALUE \text{ (units } 10^{-3})}{2.9 \pm 0.7 \text{ OUR AVERAGE}}$	AGE 39 46.9 5.4 sure this measure $/\psi \rightarrow \ell^-$ re this bra	<sup>75</sup> ACCIARRI <sup>76</sup> ALEXANDER <sup>77</sup> ABREU branching ratio via this branching ra this branching ra $+ \ell -$ . unching ratio via dec	97J L3 96B OPAL 94P DLPH the decay ch tio via the tay channel $\psi$ <u>TECN</u>	$\frac{COMMENT}{E_{cm}^{ee} = 88-94 \text{ GeV}}$ $E_{cm}^{ee} = 88-94 \text{ GeV}$ $E_{cm}^{ee} = 88-94 \text{ GeV}$ annel $\psi(2S) \rightarrow \ell^+ \ell^-$ ( $\ell$ decay channel $\psi(2S) \rightarrow$ $(2S) \rightarrow J/\psi \pi^+ \pi^-$ , with $\Gamma_{23}/\Gamma$ <u>COMMENT</u>			
$\frac{VALUE \text{ (units } 10^{-3})}{1.60 \pm 0.29 \text{ OUR AVER}}$ 1.6 ±0.2 <b>9 OUR AVER</b> 1.6 ±0.3 ±0.2 1.60±0.73±0.33 75 ACCIARRI 97J mea = $\mu$ , $e$ ). 76 ALEXANDER 96B $J/\psi \pi^+ \pi^-$ , with $J_\mu$ 77 ABREU 94P measur $J/\psi \rightarrow \mu^+ \mu^-$ . <b>Г</b> ( $\chi_{c1}(1P)X$ )/ <b>Г</b> <sub>total</sub> VALUE (units 10^{-3}) 2.9±0.7 OUR AVERAGE 2.7±0.6±0.5	AGE 39 46.9 5.4 sure this measure $/\psi \rightarrow \ell^-$ re this bra	<sup>75</sup> ACCIARRI <sup>76</sup> ALEXANDER <sup>77</sup> ABREU branching ratio via this branching ra $t_{\ell^-}$ . anching ratio via dec <u>DOCUMENT ID</u> <sup>78</sup> ACCIARRI	97J L3 96B OPAL 94P DLPH the decay ch tio via the tay channel $\psi$ <u>TECN</u> 97J L3	$\frac{COMMENT}{E_{cm}^{ee} = 88-94 \text{ GeV}}$ $E_{cm}^{ee} = 88-94 \text{ GeV}$ $E_{cm}^{ee} = 88-94 \text{ GeV}$ annel $\psi(2S) \rightarrow \ell^+ \ell^-$ ( $\ell$ decay channel $\psi(2S) \rightarrow$ $(2S) \rightarrow J/\psi \pi^+ \pi^-$ , with $\Gamma_{23}/\Gamma$ $\frac{COMMENT}{E_{cm}^{ee} = 88-94 \text{ GeV}}$			
$\frac{VALUE \text{ (units } 10^{-3})}{1.60 \pm 0.29 \text{ OUR AVER}}$ $1.6 \pm 0.5 \pm 0.3$ $1.6 \pm 0.3 \pm 0.2$ $1.60 \pm 0.73 \pm 0.33$ $^{75} \text{ ACCIARRI } 97 \text{ J mea}$ $= \mu, e).$ $^{76} \text{ ALEXANDER } 96 \text{ B}$ $J/\psi \pi^{+} \pi^{-}, \text{ with } J$ $^{77} \text{ ABREU } 94 \text{ P measur}$ $J/\psi \rightarrow \mu^{+} \mu^{-}.$ $\Gamma(\chi_{c1}(1P)X)/\Gamma_{\text{total}}$ $\frac{VALUE \text{ (units } 10^{-3})}{2.9 \pm 0.7 \text{ OUR AVERAGE}}$	AGE 39 46.9 5.4 sure this measure $/\psi \rightarrow \ell^-$ re this bra	<sup>75</sup> ACCIARRI <sup>76</sup> ALEXANDER <sup>77</sup> ABREU branching ratio via this branching ra this branching ra $+ \ell -$ . unching ratio via dec	97J L3 96B OPAL 94P DLPH the decay ch tio via the tay channel $\psi$ <u>TECN</u> 97J L3	$\frac{COMMENT}{E_{cm}^{ee} = 88-94 \text{ GeV}}$ $E_{cm}^{ee} = 88-94 \text{ GeV}$ $E_{cm}^{ee} = 88-94 \text{ GeV}$ annel $\psi(2S) \rightarrow \ell^+ \ell^-$ ( $\ell$ decay channel $\psi(2S) \rightarrow$ $(2S) \rightarrow J/\psi \pi^+ \pi^-$ , with $\Gamma_{23}/\Gamma$ <u>COMMENT</u>			

with  $J/\psi \rightarrow \ell^+ \ell^-$  ( $\ell = \mu$ , e). The  $M(\ell^+ \ell^- \gamma) - M(\ell^+ \ell^-)$  mass difference spectrum is fitted with two gaussian shapes for  $\chi_{c1}$  and  $\chi_{c2}$ . <sup>79</sup> This branching ratio is measured via the decay channel  $\chi_{c1} \rightarrow J/\psi + \gamma$ , with  $J/\psi \rightarrow I^+$ 

 $\mu^{+}\mu^{-}$ .

$\Gamma(\chi_{c2}(1P)X)/\Gamma_{total}$		DOCUMENT ID		TECN	<b>Г24</b> /
/ <u>ALUE</u> <3.2 × 10 <sup>—3</sup>	<u> </u>				$\frac{COMMENT}{E_{cm}^{ee}} = 88-94 \text{ GeV}$
					$\rightarrow J/\psi + \gamma$ , with $J/\psi$ -
$\ell \mid \ell  (\ell = \mu, e).$ two gaussian shapes	I he $M(\ell$ for $\chi_{c1}$	and $\chi_{c2}$ .	mass	differer	nce spectrum is fitted wit
				г <i>(</i>	
		,			$\Gamma = (\Gamma_{26} + \Gamma_{27} + \Gamma_{28})/$
ALUE (units 10 <sup>-4</sup> )		DOCUMENT ID		TECN	COMMENT
	6.4				<i>E<sup>ee</sup></i> <sub>cm</sub> = 88–94 GeV
					three lowest bound states
through its decay in of $\pm 0.2$ due to the	to e⊤ e⁻ producti	and $\mu^{+}\mu^{-}$ . The ion mechanism.	systen	natic er	ror includes an uncertaint
					- /
$\Gamma(\Upsilon(1S)X)/\Gamma_{total}$          	<u>ci a</u>			TECH	Γ <sub>26</sub> /
<u>ALUE</u>	<u> </u>	82 ACCIADDI	005	<u>TECN</u>	COMMENT
<sup>82</sup> ACCIARRI 99F sear	ch for $\gamma$	(1 <i>S</i> ) through its dee	cay int	to $\ell^+ \ell^-$	$\ell = e \text{ or } \mu$ ).
$\Gamma(\Upsilon(2S)X)/\Gamma_{total}$					Γ <sub>27</sub> /
ALUE	<u>CL%</u>	<u>DOCUMENT ID</u> <sup>83</sup> ACCIARRI		TECN	COMMENT
<13.9 × 10 <sup>—5</sup>	95	<sup>83</sup> ACCIARRI	<b>97</b> R	L3	<i>E</i> <sup>ee</sup> <sub>cm</sub> = 88–94 GeV
<sup>83</sup> ACCIARRI 97R sear					
$-(\gamma(2S)Y)/\Gamma$					Г <sub>28</sub> /
$\Gamma(\Upsilon(3S)X)/\Gamma_{total}$	<u>CL%</u>	DOCUMENT ID		TECN	/
<9.4 × 10 <sup>-5</sup>	<u> </u>				$E_{\rm cm}^{ee} = 88-94 {\rm GeV}$
<sup>84</sup> ACCIARRI 97R sear					•
			cay in	τοειε	$(\ell = e \text{ or } \mu).$
$\overline{((D^0/\overline{D}^0)X)}/\Gamma(h)$	adrons)				Г <sub>29</sub> /Г
/ALUE		DOCUMENT ID			
).296±0.019±0.021					<i>E</i> <sup><i>ee</i></sup> <sub>cm</sub> = 88–94 GeV
<sup>85</sup> The $(D^0/\overline{D}^0)$ stat corrected result (see	es in AE the erra	3REU 931 are detect atum of ABREU 931	ted by ).	/ the <i>K</i>	$\pi$ decay mode. This is
$(D^{\pm}X)/\Gamma(hadrons)$	.)				Г <sub>30</sub> /Г
VALUE	EVTS	DOCUMENT ID		TECN	
).174±0.016±0.018	539				$E_{\rm cm}^{ee} = 88-94 {\rm GeV}$
					/ mode. This is a correcte
result (see the errat	um of A	BREU 931).	enn	n uecay	indue. This is a correcte
	hadron	s)			Г <sub>31</sub> /Г
		C . I	indica	ited.	
The value is for t	he sum o	-			CONMENT
The value is for t	he sum c <u>EVTS</u>	DOCUMENT ID		TECN	
	he sum c <u>EVTS</u>	-	facto	<u>TECN</u> r of 1.3	

HTTP://PDG.LBL.GOV Page 35

 $^{87}D^*(2010)^{\pm}$  in ABREU 93I are reconstructed from  $D^0\pi^{\pm}$ , with  $D^0 \rightarrow K^-\pi^+$ . The new CLEO II measurement of  $B(D^{*\pm} \rightarrow D^0\pi^{\pm}) = (68.1 \pm 1.6)$  % is used. This is a corrected result (see the erratum of ABREU 93I).

<sup>88</sup> DECAMP 91J report B( $D^*(2010)^+ \rightarrow D^0 \pi^+$ ) B( $D^0 \rightarrow K^- \pi^+$ )  $\Gamma(D^*(2010)^{\pm} X)$ /  $\Gamma(hadrons) = (5.11 \pm 0.34) \times 10^{-3}$ . They obtained the above number assuming B( $D^0 \rightarrow K^- \pi^+$ ) = (3.62 ± 0.34 ± 0.44)% and B( $D^*(2010)^+ \rightarrow D^0 \pi^+$ ) = (55 ± 4)%. We have rescaled their original result of 0.26 ± 0.05 taking into account the new CLEO II branching ratio B( $D^*(2010)^+ \rightarrow D^0 \pi^+$ ) = (68.1 ± 1.6)%.

## $\Gamma(D_{s1}(2536)^{\pm}X)/\Gamma(hadrons)$

 $\begin{array}{c|c} D_{s1}(2536)^{\pm} \text{ is an expected orbitally-excited state of the } D_s \text{ meson.} \\ \hline \hline VALUE(\%) & \underline{EVTS} & \underline{DOCUMENT ID} & \underline{TECN} & \underline{COMMENT} \\ \hline \textbf{0.52\pm0.09\pm0.06} & 92 & 89 \end{array} \\ \hline \text{HEISTER} & 02\text{B} \text{ ALEP} & \underline{F_{cm}^{ee}} = 88-94 \text{ GeV} \end{array}$ 

<sup>89</sup> HEISTER 02B reconstruct this meson in the decay modes  $D_{s1}(2536)^{\pm} \rightarrow D^{*\pm} K^0$  and  $D_{s1}(2536)^{\pm} \rightarrow D^{*0} K^{\pm}$ . The quoted branching ratio assumes that the decay width of the  $D_{s1}(2536)$  is saturated by the two measured decay modes.

## $\Gamma(D_{sJ}(2573)^{\pm}X)/\Gamma(hadrons)$

 $D_{s,J}(2573)^{\pm}$  is an expected orbitally-excited state of the  $D_s$  meson. <u>VALUE (%)</u> <u>EVTS</u> <u>DOCUMENT ID</u> <u>TECN</u> <u>COMMENT</u> **0.83 \pm 0.29 + 0.07 0.64** 90 HEISTER 02B ALEP  $E_{cm}^{ee} = 88-94$  GeV

<sup>90</sup> HEISTER 02B reconstruct this meson in the decay mode  $D_{s,J}(2573)^{\pm} \rightarrow D^0 K^{\pm}$ . The quoted branching ratio assumes that the detected decay mode represents 45% of the full decay width.

## $\Gamma(D^{*'}(2629)^{\pm}X)/\Gamma(hadrons)$

Г<sub>34</sub>/Г<sub>6</sub>

 $D^{*\prime}(2629)^\pm$  is a predicted radial excitation of the  $D^*(2010)^\pm$  meson.

VALUEDOCUMENT IDTECNCOMMENTsearched for91ABBIENDI01NOPAL $E_{cm}^{ee} = 88-94$  GeV91ABBIENDI01Nsearched for the decay mode $D^{*'}(2629)^{\pm} \rightarrow D^{*\pm}\pi^{+}\pi^{-}$  with $D^{*+} \rightarrow D^{0}\pi^{+}$ , and  $D^{0} \rightarrow K^{-}\pi^{+}$ . They quote a 95% CL limit for  $Z \rightarrow D^{*'}(2629)^{\pm} \times B(D^{*'}(2629)^{+} \rightarrow D^{*+}\pi^{+}\pi^{-}) < 3.1 \times 10^{-3}$ .

$\Gamma(B_s^0 X) / \Gamma(hadrons)$				Г <sub>37</sub> /Г <sub>6</sub>
VALUE	DOCUMENT ID	TECN	COMMENT	
seen	<sup>92</sup> ABREU	92м DLPH	<i>E</i> <sup><i>ee</i></sup> <sub>cm</sub> = 88–94	GeV
seen	<sup>93</sup> АСТОN	92N OPAL	$E_{cm}^{ee} = 88-94$	GeV
seen	<sup>94</sup> BUSKULIC	92e ALEP	<i>E</i> <sup>ee</sup> <sub>cm</sub> = 88–94	GeV

<sup>92</sup> ABREU 92M reported value is  $\Gamma(B_s^0 X) * B(B_s^0 \to D_s \mu \nu_\mu X) * B(D_s \to \phi \pi) / \Gamma(hadrons)$ = (18 ± 8) × 10<sup>-5</sup>.

<sup>93</sup> ACTON 92N find evidence for  $B_s^0$  production using  $D_s - \ell$  correlations, with  $D_s^+ \to \phi \pi^+$ and  $K^*(892) K^+$ . Assuming  $R_b$  from the Standard Model and averaging over the *e* and  $\mu$  channels, authors measure the product branching fraction to be  $f(\overline{b} \to B_s^0) \times B(B_s^0 \to D_s^- \ell^+ \nu_\ell X) \times B(D_s^- \to \phi \pi^-) = (3.9 \pm 1.1 \pm 0.8) \times 10^{-4}$ .

<sup>94</sup> BUSKULIC 92E find evidence for  $B_s^0$  production using  $D_s^{-\ell}$  correlations, with  $D_s^+ \rightarrow \phi \pi^+$  and  $K^*(892) K^+$ . Using  $B(D_s^+ \rightarrow \phi \pi^+) = (2.7 \pm 0.7)\%$  and summing up the

HTTP://PDG.LBL.GOV

 $\Gamma_{32}/\Gamma_6$ 

 $\Gamma_{33}/\Gamma_6$ 

e and  $\mu$  channels, the weighted average product branching fraction is measured to be B( $\overline{b} \rightarrow B_{s}^{0}$ )×B( $B_{s}^{0} \rightarrow D_{s}^{-}\ell^{+}\nu_{\ell}X$ ) = 0.040 ± 0.011<sup>+0.010</sup><sub>-0.012</sub>.

$\Gamma(B_c^+X)/\Gamma(hadrons)$			Г <sub>38</sub> /Г
VALUE	DOCUMENT ID	TECN	COMMENT
searched for	<sup>95</sup> ACKERSTAFF	980 OPAL	<i>E<sup>ee</sup></i> <sub>cm</sub> = 88–94 GeV
searched for	<sup>96</sup> ABREU	97e DLPH	<i>E</i> <sup>ee</sup> <sub>cm</sub> = 88–94 GeV
searched for	<sup>97</sup> BARATE	97h ALEP	<i>E</i> <sup><i>ee</i></sup> <sub>cm</sub> = 88–94 GeV

<sup>95</sup> ACKERSTAFF 980 searched for the decay modes  $B_c \rightarrow J/\psi \pi^+$ ,  $J/\psi a_1^+$ , and  $J/\psi \ell^+ \nu_{\ell}$ , with  $J/\psi \rightarrow \ell^+ \ell^-$ ,  $\ell = e, \mu$ . The number of candidates (background) for the three decay modes is 2 (0.63 ± 0.2), 0 (1.10 ± 0.22), and 1 (0.82 ± 0.19) respectively. Interpreting the  $2B_c \rightarrow J/\psi \pi^+$  candidates as signal, they report  $\Gamma(B_c^+ X) \times B(B_c \rightarrow J/\psi \pi^+)/\Gamma(hadrons) = (3.8^{+5.0}_{-2.4} \pm 0.5) \times 10^{-5}$ . Interpreted as background, the 90% CL bounds are  $\Gamma(B_c^+ X) * B(B_c \rightarrow J/\psi \pi^+)/\Gamma(hadrons) < 1.06 \times 10^{-4}$ ,  $\Gamma(B_c^+ X) * B(B_c \rightarrow J/\psi a_1^+)/\Gamma(hadrons) < 5.29 \times 10^{-4}$ ,  $\Gamma(B_c^+ X) * B(B_c \rightarrow J/\psi \ell^+ \nu_{\ell})/\Gamma(hadrons) < 6.96 \times 10^{-5}$ .

96 ABREU 97E searched for the decay modes  $B_c \rightarrow J/\psi \pi^+$ ,  $J/\psi \ell^+ \nu_\ell$ , and  $J/\psi (3\pi)^+$ , with  $J/\psi \rightarrow \ell^+ \ell^-$ ,  $\ell = e, \mu$ . The number of candidates (background) for the three decay modes is 1 (1.7), 0 (0.3), and 1 (2.3) respectively. They report the following 90% CL limits:  $\Gamma(B_c^+ X) * B(B_c \rightarrow J/\psi \pi^+)/\Gamma(\text{hadrons}) < (1.05-0.84) \times 10^{-4}$ ,  $\Gamma(B_c^+ X) * B(B_c \rightarrow J/\psi \pi^+)/\Gamma(\text{hadrons}) < (1.05-0.84) \times 10^{-4}$ ,  $\Gamma(B_c^+ X) * B(B_c \rightarrow J/\psi \ell \nu_\ell)/\Gamma(\text{hadrons}) < (5.8-5.0) \times 10^{-5}$ ,  $\Gamma(B_c^+ X) * B(B_c \rightarrow J/\psi (3\pi)^+)/\Gamma(\text{hadrons}) < (1.75 \times 10^{-4})$ , where the ranges are due to the predicted  $B_c$  lifetime (0.4-1.4) ps.

<sup>97</sup>BARATE 97H searched for the decay modes  $B_c \rightarrow J/\psi \pi^+$  and  $J/\psi \ell^+ \nu_\ell$  with  $J/\psi \rightarrow \ell^+ \ell^-$ ,  $\ell = e,\mu$ . The number of candidates (background) for the two decay modes is 0 (0.44) and 2 (0.81) respectively. They report the following 90% CL limits:  $\Gamma(B_c^+ X) * B(B_c \rightarrow J/\psi \pi^+)/\Gamma(\text{hadrons}) < 3.6 \times 10^{-5}$  and  $\Gamma(B_c^+ X) * B(B_c \rightarrow J/\psi \pi^+)/\Gamma(\text{hadrons}) < 3.6 \times 10^{-5}$  and  $\Gamma(B_c^+ X) * B(B_c \rightarrow J/\psi \ell^+ \nu_\ell)/\Gamma(\text{hadrons}) < 5.2 \times 10^{-5}$ .

## $\Gamma(B^*X)/[\Gamma(BX) + \Gamma(B^*X)]$

#### $\Gamma_{36}/(\Gamma_{35}+\Gamma_{36})$

As the experiments assume different values of the *b*-baryon contribution, our average should be taken with caution. If we assume a common baryon production fraction of  $(10.1^{+3.9}_{-3.1})\%$  as given in the 1998 edition of this *Review* OUR AVERAGE becomes 0.74  $\pm$  0.04.

VALUE	<b>EVTS</b>	DOCUMENT ID	TECN	COMMENT
0.75 ±0.04 OUR AVE	RAGE			
$0.760\!\pm\!0.036\!\pm\!0.083$		<sup>98</sup> ACKERSTAFF	97M OPAL	<i>E</i> <sup><i>ee</i></sup> <sub>cm</sub> = 88–94 GeV
$0.771\!\pm\!0.026\!\pm\!0.070$		<sup>99</sup> BUSKULIC	96D ALEP	<i>E</i> <sup>ee</sup> <sub>cm</sub> = 88–94 GeV
$0.72 \ \pm 0.03 \ \pm 0.06$		<sup>100</sup> ABREU	95r DLPH	<i>E</i> <sup>ee</sup> <sub>cm</sub> = 88–94 GeV
$0.76\ \pm 0.08\ \pm 0.06$	1378	<sup>101</sup> ACCIARRI	95b L3	<i>E</i> <sup><i>ee</i></sup> <sub>cm</sub> = 88–94 GeV

<sup>98</sup> ACKERSTAFF 97M use an inclusive *B* reconstruction method and assume a  $(13.2 \pm 4.1)\%$  *b*-baryon contribution. The value refers to a *b*-flavored meson mixture of  $B_u$ ,  $B_d$ , and  $B_s$ .

<sup>99</sup> BUSKULIC 96D use an inclusive reconstruction of *B* hadrons and assume a  $(12.2 \pm 4.3)\%$  *b*-baryon contribution. The value refers to a *b*-flavored mixture of  $B_u$ ,  $B_d$ , and  $B_s$ .

- <sup>100</sup> ABREU 95R use an inclusive B-reconstruction method and assume a (10 ± 4)% b-baryon contribution. The value refers to a b-flavored meson mixture of  $B_u$ ,  $B_d$ , and  $B_s$ .
  <sup>101</sup> ACCIARRI 95B assume a 9.4% b-baryon contribution. The value refers to a b-flavored mixture of  $B_u$ ,  $B_d$ , and  $B_s$ .

$\Gamma$ (anomalous $\gamma$ + has	adrons),	/Γ <sub>total</sub> Γ <sub>39</sub> /Γ
Limits on additi bremsstrahlung.	onal sour	rces of prompt photons beyond expectations for final-state
-	<u>CL%</u>	DOCUMENT ID TECN COMMENT
<3.2 × 10 <sup>-3</sup>	95	<sup>102</sup> AKRAWY 90J OPAL $E_{cm}^{ee}$ = 88–94 GeV
<sup>102</sup> AKRAWY 90J repo distribution and us	ort $\Gamma(\gamma X)$ e E $(\gamma) >$	) $<~$ 8.2 MeV at 95%CL. They assume a three-body $\gammaq\overline{q}$ > 10 GeV.
$\Gamma(e^+ e^- \gamma) / \Gamma_{ ext{total}}$		Г <sub>40</sub> /Г
VALUE	<u>CL%</u>	DOCUMENT ID TECN COMMENT
<5.2 × 10 <sup>-4</sup>	95	$\frac{DOCUMENT ID}{103} \text{ ACTON} \qquad 91B \text{ OPAL}  \frac{COMMENT}{E_{cm}^{ee}} = 91.2 \text{ GeV}$
		ated photons with $E\!\!>\!\!2\%$ of beam energy (> 0.9 GeV).
$\Gamma(\mu^+\mu^-\gamma)/\Gamma_{total}$		
<u>VALUE</u> <5.6 × 10 <sup>-4</sup>	<u> </u>	$\frac{DOCUMENT ID}{104} \text{ ACTON} \qquad 91B \text{ OPAL}  \frac{COMMENT}{E_{cm}^{ee}} = 91.2 \text{ GeV}$
	d for isola	ated photons with $E>2\%$ of beam energy (> 0.9 GeV).
$\Gammaig( au^+ au^-\gammaig)/\Gamma_{ ext{total}}$		Γ <sub>42</sub> /Γ
VALUE	<u> </u>	$\frac{DOCUMENT ID}{105 \text{ ACTON}} \frac{TECN}{91B} OPAL \frac{COMMENT}{E_{cm}^{ee}} = 91.2 \text{ GeV}$
<sup>105</sup> ACTON 91B looke	d for isola	ated photons with $E>2\%$ of beam energy (> 0.9 GeV).
$\Gamma(\ell^+\ell^-\gamma\gamma)/\Gamma_{ ext{total}}$ The value is the	sum ovei	$\Gamma_{43}/\Gamma$ r $\ell = e, μ, τ.$
VALUE	<u>CL%</u>	DOCUMENT ID TECN COMMENT
<6.8 × 10 <sup>—6</sup>	95	<sup>106</sup> ACTON 93E OPAL $E_{cm}^{ee}$ = 88–94 GeV
$^{106}$ For $m_{\gamma\gamma}^{}=$ 60 $\pm$ 9	5 GeV.	
$\Gamma(q \overline{q} \gamma \gamma) / \Gamma_{ ext{total}}$		Γ <sub>44</sub> /Γ
VALUE	<u>CL%</u>	
	95	$107$ ACTON 93E OPAL $E_{cm}^{ee}$ = 88–94 GeV
$^{107}$ For $m_{\gamma\gamma}^{}=$ 60 $\pm$ 9	5 GeV.	
$\Gamma( u \overline{ u} \gamma \gamma) / \Gamma_{total}$		Γ <sub>45</sub> /Γ
	<u>CL%</u>	
<3.1 × 10 <sup>-6</sup>	95	<sup>108</sup> ACTON 93E OPAL $E_{cm}^{ee}$ = 88–94 GeV
$^{108}$ For $m_{\gamma\gamma}^{}=$ 60 $\pm$ 5	5 GeV.	
	<b>)</b> amily nur	$\Gamma_{46}/\Gamma_1$ mber conservation. The value is for the sum of the charge
states indicated. <u>VALUE</u>	<u>CL%</u>	DOCUMENT ID TECN COMMENT
	90	ALBAJAR 89 UA1 $E_{\rm cm}^{p\overline{p}}$ = 546,630 GeV
HTTP://PDG.LBL	.GOV	Page 38 Created: 6/2/2003 17:56

 $\Gamma(e^{\pm}\mu^{\mp})/\Gamma_{\text{total}}$ 

Γ46/Γ

Test of lepton family number conservation. The value is for the sum of the charge states indicated.

VALUE	<u>CL%</u>	DOCUMENT ID	TECN	COMMENT
$< 2.5 \times 10^{-6}$	95	ABREU	97c DLPH	<i>E<sup>ee</sup></i> <sub>cm</sub> = 88–94 GeV
<1.7 × 10 <sup>—6</sup>	95	AKERS	95w OPAL	<i>E</i> <sup>ee</sup> <sub>cm</sub> = 88–94 GeV
$< 0.6 \times 10^{-5}$	95	ADRIANI	931 L3	<i>E</i> <sup>ee</sup> <sub>cm</sub> = 88–94 GeV
$< 2.6 \times 10^{-5}$	95	DECAMP	92 ALEP	<i>E</i> <sup>ee</sup> <sub>cm</sub> = 88–94 GeV

 $\Gamma(e^{\pm}\tau^{\mp})/\Gamma_{\text{total}} \qquad I_{47/I}$ Test of lepton family number conservation. The value is for the sum of the charge states indicated.

CL%	DOCUMENT ID	TECN	COMMENT
95	ABREU	97c DLPH	<i>E<sup>ee</sup></i> <sub>cm</sub> = 88–94 GeV
95	AKERS	95W OPAL	<i>E</i> <sup>ee</sup> <sub>cm</sub> = 88–94 GeV
95	ADRIANI	931 L3	<i>E</i> <sup>ee</sup> <sub>cm</sub> = 88–94 GeV
95	DECAMP	92 ALEP	<i>E<sup>ee</sup></i> <sub>cm</sub> = 88–94 GeV
	95 95 95	95ABREU95AKERS95ADRIANI	95ABREU97CDLPH95AKERS95wOPAL95ADRIANI93iL3

## $\Gamma(\mu^{\pm}\tau^{\mp})/\Gamma_{\text{total}}$

Γ<sub>48</sub>/Γ

Test of lepton family number conservation. The value is for the sum of the charge states indicated.

VALUE	<u>CL%</u>	DOCUMENT ID	7	TECN	COMMENT
<1.2 × 10 <sup>-5</sup>	95	ABREU	97C E	DLPH	<i>E<sup>ee</sup></i> <sub>cm</sub> = 88–94 GeV
$< 1.7 \times 10^{-5}$	95	AKERS	95W (	OPAL	$E_{\rm cm}^{ee}$ = 88–94 GeV
$< 1.9  imes 10^{-5}$	95	ADRIANI	931 L	_3	<i>E</i> <sup>ee</sup> <sub>cm</sub> = 88–94 GeV
$< 1.0 \times 10^{-4}$	95	DECAMP	92 A	ALEP	$E_{\rm cm}^{ee}$ = 88–94 GeV

## $\Gamma(pe)/\Gamma_{total}$

## Γ49/Γ

Test of baryon number and lepton number conservations. Charge conjugate states are implied.

VALUE	CL%	DOCUMENT ID		TECN	COMMENT
<1.8 × 10 <sup>-6</sup>	95	<sup>109</sup> ABBIENDI	991	OPAL	<i>E<sup>ee</sup></i> <sub>cm</sub> = 88–94 GeV

<sup>109</sup> ABBIENDI 991 give the 95%CL limit on the partial width  $\Gamma(Z^0 \rightarrow pe) < 4.6$  KeV and we have transformed it into a branching ratio.

## $\Gamma(p\mu)/\Gamma_{\text{total}}$

### $\Gamma_{50}/\Gamma$

Test of baryon number and lepton number conservations. Charge conjugate states are implied.

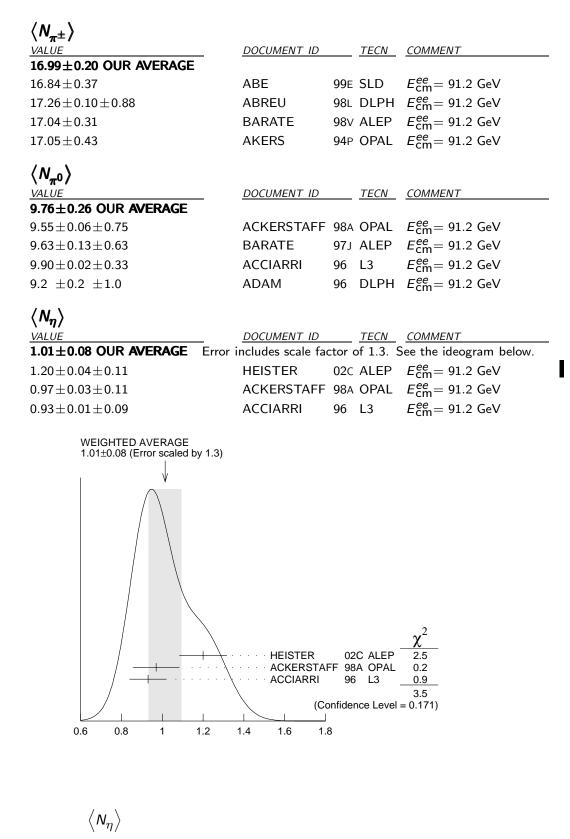
VALUE	CL%	DOCUMENT ID		TECN	COMMENT
<1.8 × 10 <sup>-6</sup>	95	<sup>110</sup> ABBIENDI	991	OPAL	<i>E<sup>ee</sup></i> <sub>cm</sub> = 88–94 GeV

<sup>110</sup>ABBIENDI 991 give the 95%CL limit on the partial width  $\Gamma(Z^0 \rightarrow p\mu) < 4.4$  KeV and we have transformed it into a branching ratio.

### AVERAGE PARTICLE MULTIPLICITIES IN HADRONIC Z DECAY

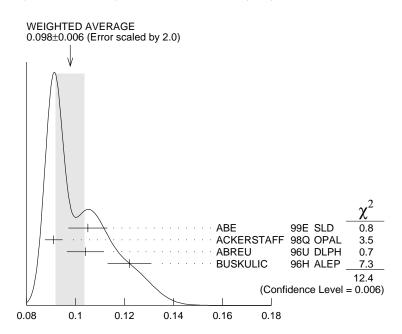
Summed over particle and antiparticle, when appropriate.

$\langle N_{\gamma} \rangle$			
VALUE	DOCUMENT ID	TECN	COMMENT
$20.97 \pm 0.02 \pm 1.15$	ACKERSTAFF 98A	OPAL	$E_{\rm cm}^{ee}$ = 91.2 GeV
HTTP://PDG.LBL.GOV	Page 39	Cre	ated: 6/2/2003 17:56



$\langle N_{\rho^{\pm}} \rangle$	
VALUE	DOCUMENT ID <u>TECN</u> COMMENT
2.40±0.06±0.43	ACKERSTAFF 98A OPAL $E_{cm}^{ee}$ = 91.2 GeV
$\langle N_{\rho^0} \rangle$	
VALUE	DOCUMENT ID TECN COMMENT
1.24±0.10 OUR AVERAGE E	rror includes scale factor of 1.1.
$1.19 \pm 0.10$	ABREU 99J DLPH $E_{cm}^{ee} =$ 91.2 GeV
$1.45 \pm 0.06 \pm 0.20$	BUSKULIC 96н ALEP $E_{cm}^{ee}=$ 91.2 GeV
$\langle N_{\omega} \rangle$	
VALUE	DOCUMENT ID <u>TECN</u> COMMENT
$1.02\pm0.06$ OUR AVERAGE	
$1.00 \pm 0.03 \pm 0.06$	HEISTER 02C ALEP $E_{cm}^{ee} =$ 91.2 GeV
$1.04 \pm 0.04 \pm 0.14$	ACKERSTAFF 98A OPAL <i>E</i> <sup>ee</sup> <sub>cm</sub> = 91.2 GeV
$1.17 \pm 0.09 \pm 0.15$	ACCIARRI 97D L3 $E_{\rm cm}^{ee} = 91.2  {\rm GeV}$
$\langle N_{\eta'} \rangle$	
VALUE	DOCUMENT ID <u>TECN</u> COMMENT
0.17 $\pm$ 0.05 OUR AVERAGE	Error includes scale factor of 2.4.
$0.14\ \pm 0.01\ \pm 0.02$	ACKERSTAFF 98A OPAL $E_{cm}^{ee} =$ 91.2 GeV
$0.25 \pm 0.04$	<sup>111</sup> ACCIARRI 97D L3 $E_{cm}^{ee}$ = 91.2 GeV
• • • We do not use the follow	ing data for averages, fits, limits, etc. $ullet$ $ullet$
$0.068 \!\pm\! 0.018 \!\pm\! 0.016$	<sup>112</sup> BUSKULIC 92D ALEP $E_{cm}^{ee}$ = 91.2 GeV
<sup>111</sup> ACCIARRI 97D obtain this v and $\eta' \rightarrow \rho^0 \gamma$ . <sup>112</sup> BUSKULIC 92D obtain this	value averaging over the two decay channels $\eta'  o \pi^+ \pi^-$ value for x> 0.1.
$\langle N_{f_0(980)} \rangle$	
<u>VALUE</u> 0.147±0.011 OUR AVERAGE	DOCUMENT ID <u>TECN</u> COMMENT
$0.147 \pm 0.011$ OUR AVERAGE	ABREU 99」DLPH <i>Eee</i> 91.2 GeV
$0.141 \pm 0.007 \pm 0.011$	ACKERSTAFF 98Q OPAL $E_{cm}^{ee}$ = 91.2 GeV
$\langle N_{a_0(980)^{\pm}} \rangle$	
VALUE	DOCUMENT ID TECN COMMENT
0.27±0.04±0.10	ACKERSTAFF 98A OPAL $E_{cm}^{ee}$ = 91.2 GeV
$\langle N_{\phi} \rangle$	
VALUE	DOCUMENT ID TECN COMMENT
0.098±0.006 OUR AVERAGE	
$0.105 \pm 0.008$	ABE 99E SLD $E_{cm}^{ee} = 91.2 \text{ GeV}$
$0.091\!\pm\!0.002\!\pm\!0.003$	ACKERSTAFF 98Q OPAL $E_{cm}^{ee} = 91.2 \text{ GeV}$
$0.104 \pm 0.003 \pm 0.007$	ABREU 960 DLPH $E_{cm}^{ee} = 91.2 \text{ GeV}$
	2
$0.122\!\pm\!0.004\!\pm\!0.008$	BUSKULIC 96H ALEP $E_{cm}^{ee} = 91.2 \text{ GeV}$

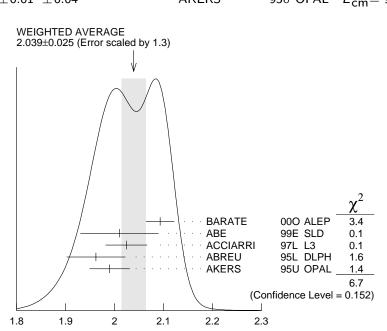
HTTP://PDG.LBL.GOV Page 41



 $\left< \mathbf{N}_{\phi} \right>$ 

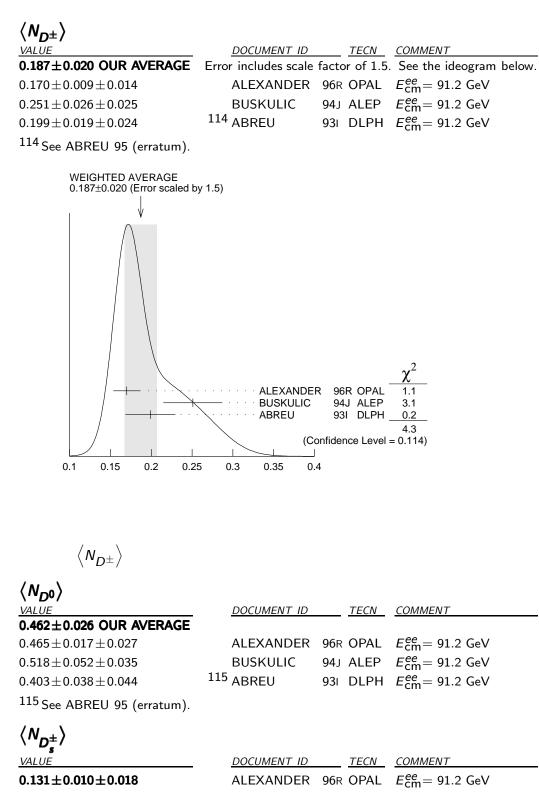
〈Ν <sub>f2(1270)</sub> 〉				
VALUE	DOCUMENT ID		TECN	COMMENT
$0.169 \pm 0.025$ OUR AVERAGE	Error includes scale	facto	or of 1.4.	
$0.214 \pm 0.038$	ABREU	99J	DLPH	$E_{\rm cm}^{ee}$ = 91.2 GeV
$0.155\!\pm\!0.011\!\pm\!0.018$	ACKERSTAFF	98Q	OPAL	$E_{\rm cm}^{ee}$ = 91.2 GeV
$\langle N_{f_2'(1525)} \rangle$				
VALUE	DOCUMENT ID		TECN	COMMENT
$0.012 \pm 0.006$	ABREU	99J	DLPH	$E_{\rm cm}^{ee}$ = 91.2 GeV
$\langle N_{\kappa^{\pm}} \rangle$				
			TECN	COMMENT
<u>VALUE</u> 2.25±0.05 OUR AVERAGE	<u>DOCUMENT ID</u>		TECN	COMMENT
2.22+0.16	ABE	005	SID	<i>E<sup>ee</sup></i> <sub>cm</sub> = 91.2 GeV
$2.21 \pm 0.05 \pm 0.05$	ABREU			$E_{\rm cm}^{ee} = 91.2 {\rm GeV}$
$2.26 \pm 0.12$	BARATE			$E_{\rm cm}^{ee} = 91.2 {\rm GeV}$
$2.42 \pm 0.13$	AKERS	<b>94</b> P	OPAL	<i>E</i> <sup>ee</sup> <sub>cm</sub> = 91.2 GeV
$\langle N_{\kappa^0} \rangle$				
VALUE	DOCUMENT ID		TECN	COMMENT
$2.039\pm0.025$ OUR AVERAGE	Error includes scale	facto	or of 1.3.	See the ideogram below.
$2.093 \!\pm\! 0.004 \!\pm\! 0.029$	BARATE	000	ALEP	$E_{\rm cm}^{ee} = 91.2  { m GeV}$
$2.01 \pm 0.08$	ABE	99E	SLD	$E_{\rm cm}^{ee}$ = 91.2 GeV
$2.024\!\pm\!0.006\!\pm\!0.042$	ACCIARRI	97L	L3	$E_{\rm cm}^{ee}$ = 91.2 GeV

$1.962\!\pm\!0.022\!\pm\!0.056$	ABREU	95L DLPH	$E_{ m cm}^{ee}=$ 91.2 GeV
$1.99\ \pm 0.01\ \pm 0.04$	AKERS	950 OPAL	$E_{\rm cm}^{ee} = 91.2  {\rm GeV}$



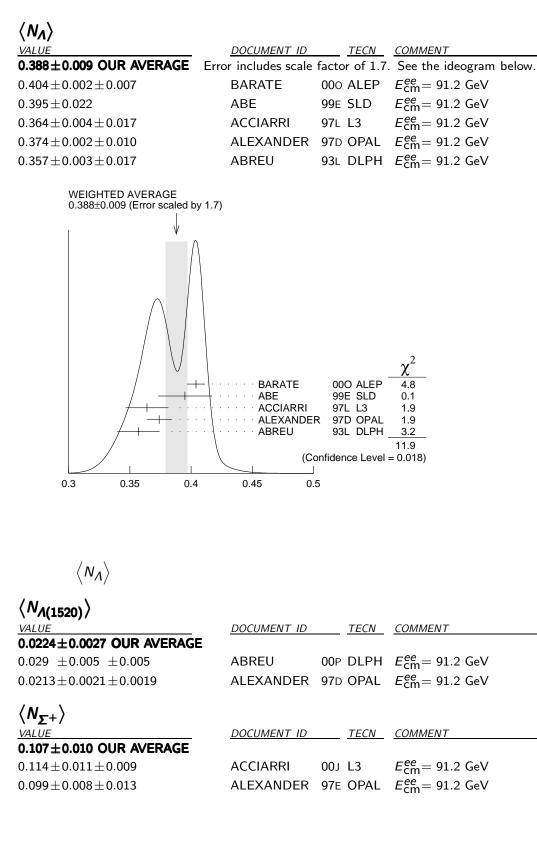
$$\left< {\it N}_{{\it K}^0} \right>$$

$\langle N_{K^*(892)^{\pm}} \rangle$				
VALUE	DOCUMENT ID		TECN	COMMENT
0.72 $\pm$ 0.05 OUR AVERAGE				
$0.712\!\pm\!0.031\!\pm\!0.059$	ABREU	95L	DLPH	E <sup>ee</sup> <sub>cm</sub> = 91.2 GeV
$0.72 \pm 0.02 \pm 0.08$	ACTON	93	OPAL	<i>E</i> <sup><i>ee</i></sup> <sub>cm</sub> = 91.2 GeV
$\langle N_{K^*(892)^0} \rangle$				
VALUE	DOCUMENT ID		TECN	COMMENT
$0.739 \pm 0.022$ OUR AVERAGE				
$0.707 \pm 0.041$	ABE	99e	SLD	$E_{\rm cm}^{ee}=$ 91.2 GeV
$0.74\ \pm 0.02\ \pm 0.02$	ACKERSTAFF	97s	OPAL	$E_{\rm cm}^{ee}$ = 91.2 GeV
$0.77 \pm 0.02 \pm 0.07$	ABREU	<b>96</b> U	DLPH	$E_{\rm cm}^{ee}$ = 91.2 GeV
$0.83\ \pm 0.01\ \pm 0.09$	BUSKULIC	96H	ALEP	$E_{\rm cm}^{ee}$ = 91.2 GeV
$0.97\ \pm 0.18\ \pm 0.31$	ABREU	93	DLPH	$E_{\rm cm}^{ee}$ = 91.2 GeV
$\langle N_{\kappa_2^*(1430)} \rangle$				
VALUE	DOCUMENT ID		TECN	COMMENT
0.073±0.023	ABREU	99J	DLPH	$E_{\rm cm}^{ee} = 91.2  { m GeV}$
$\bullet \bullet \bullet$ We do not use the following d	lata for averages	, fits	, limits,	etc. • • •
$0.19 \pm 0.04 \pm 0.06$ 113	AKERS	95X	OPAL	<i>E</i> <sup>ee</sup> <sub>cm</sub> = 91.2 GeV
$^{113}\mathrm{AKERS}$ 95X obtain this value for	<i>r x&lt;</i> 0.3.			



VALUE	DOCUMENT ID		TECN	<u>COMMENT</u>
0.183 $\pm$ 0.008 OUR AVERAG				
$0.1854 \pm 0.0041 \pm 0.0091$	<sup>116</sup> ACKERSTAFF			
$0.187 \pm 0.015 \pm 0.013$				$E_{\rm cm}^{ee}$ = 91.2 GeV
$0.171 \pm 0.012 \pm 0.016$	<sup>117</sup> ABREU	931	DLPH	$E_{\rm cm}^{ee}$ = 91.2 GeV
$^{116}$ ACKERSTAFF 98E system branching ratios B( $D^{*+} \rightarrow 0.0012$ . $^{117}$ See ABREU 95 (erratum).	atic error includes a $D^0 \pi^+$ ) = 0.683 $\pm$ 0.	n unc .014 a	ertainty nd B( <i>D</i>	$(0.0000)$ of $\pm 0.0069$ due to the $(0.0000)$ or $(0.0000)$ $K^- \pi^+) = 0.0383$
$\langle N_{D_{s1}(2536)^+} \rangle$				
VALUE (units $10^{-3}$ )	DOCUMENT ID		TECN	COMMENT
• • • We do not use the follow	ing data for averages	, fits,	limits,	etc. • • •
$2.9^{+0.7}_{-0.6}\pm0.2$	<sup>118</sup> ACKERSTAFF	97W	OPAL	<i>E</i> <sup>ee</sup> <sub>cm</sub> = 91.2 GeV
$^{118}$ ACKERSTAFF 97W obtain width is saturated by the D		and w	ith the	assumption that its deca
$\langle N_{B^*} \rangle$				
VALUE	DOCUMENT ID 119 ABREU		TECN	COMMENT
$0.28 \pm 0.01 \pm 0.03$				
<sup>119</sup> ABREU 95R quote this valu	ie for a flavor-average	ed exc	ited sta	te.
$\langle N_{J/\psi(1S)} \rangle$				
			TECN	COMMENT
	DOCUMENT ID			
0.0056±0.0003±0.0004	120 ALEXANDER	<b>96</b> B	OPAL	$E_{\rm cm}^{ee}$ = 91.2 GeV
0.0056±0.0003±0.0004	120 ALEXANDER	<b>96</b> B	OPAL	$E_{\rm cm}^{ee}$ = 91.2 GeV
0.0056±0.0003±0.0004	120 ALEXANDER	<b>96</b> B	OPAL	$E_{\rm cm}^{ee}$ = 91.2 GeV
$0.0056 \pm 0.0003 \pm 0.0004$ <sup>120</sup> ALEXANDER 96B identify $\langle N_{\psi(2S)} \rangle$	$120$ $\overline{ m ALEXANDER}$ $J/\psi(1S)$ from the de	96B cays ii	OPAL nto lep <sup>.</sup>	$E_{\rm Cm}^{ee}$ = 91.2 GeV ton pairs.
<sup>120</sup> ALEXANDER 96B identify $\langle N_{\psi(2S)} \rangle$	$120$ ALEXANDER $J/\psi(1S)$ from the de	96B cays ii	OPAL nto lep <sup>.</sup> <u>TECN</u>	<i>E<sup>ee</sup></i> = 91.2 GeV ton pairs. <u>COMMENT</u>
0.0056±0.0003±0.0004 <sup>120</sup> ALEXANDER 96B identify ( <i>N</i> <sub>ψ</sub> (2 <i>S</i> )) <i>VALUE</i>	$120$ ALEXANDER $J/\psi(1S)$ from the de	96B cays ii	OPAL nto lep <sup>.</sup> <u>TECN</u>	$E_{\rm Cm}^{ee}$ = 91.2 GeV ton pairs.
0.0056±0.0003±0.0004 <sup>120</sup> ALEXANDER 96B identify ( <i>N</i> <sub>ψ</sub> (2 <i>S</i> )) <i>VALUE</i>	$120$ ALEXANDER $J/\psi(1S)$ from the de	96B cays ii	OPAL nto lep <sup>.</sup> <u>TECN</u>	<i>E<sup>ee</sup></i> = 91.2 GeV ton pairs. <u>COMMENT</u>
0.0056 $\pm$ 0.0003 $\pm$ 0.0004 <sup>120</sup> ALEXANDER 96B identify $\langle N_{\psi(2S)} \rangle$ VALUE 0.0023 $\pm$ 0.0004 $\pm$ 0.0003 $\langle N_{P} \rangle$ VALUE	$120$ ALEXANDER $J/\psi(1S)$ from the de	968 cays in 968	OPAL nto lep <sup>.</sup> <u>TECN</u> OPAL	$\overline{E_{cm}^{ee}} = 91.2 \text{ GeV}$ ton pairs. $\underline{COMMENT}$ $\overline{E_{cm}^{ee}} = 91.2 \text{ GeV}$
0.0056±0.0003±0.0004 $1^{20}$ ALEXANDER 96B identify $\langle N_{\psi(2S)} \rangle$ VALUE 0.0023±0.0004±0.0003 $\langle N_{p} \rangle$ VALUE 1.04±0.04 OUR AVERAGE	120 ALEXANDER $J/\psi(1S)$ from the de <u>DOCUMENT ID</u> ALEXANDER <u>DOCUMENT ID</u>	968 cays ii 968	OPAL nto lep <u>TECN</u> OPAL <u>TECN</u>	$E_{cm}^{ee} = 91.2 \text{ GeV}$ ton pairs. $\frac{COMMENT}{E_{cm}^{ee}} = 91.2 \text{ GeV}$ <u>COMMENT</u>
0.0056±0.0003±0.0004 $1^{20}$ ALEXANDER 96B identify $\langle N_{\psi(2S)} \rangle$ VALUE 0.0023±0.0004±0.0003 $\langle N_{p} \rangle$ VALUE 1.04±0.04 OUR AVERAGE 1.03±0.13	120 ALEXANDER $J/\psi(1S)$ from the de <u>DOCUMENT ID</u> ALEXANDER <u>DOCUMENT ID</u> ABE	968 cays ii 968 998	OPAL nto lep <u>TECN</u> OPAL <u>TECN</u> SLD	$E_{cm}^{ee} = 91.2 \text{ GeV}$ ton pairs. $\underline{COMMENT}$ $E_{cm}^{ee} = 91.2 \text{ GeV}$ $\underline{COMMENT}$ $E_{cm}^{ee} = 91.2 \text{ GeV}$
0.0056±0.0003±0.0004 <sup>120</sup> ALEXANDER 96B identify ⟨ <i>N</i> ψ(2S)⟩ <u>VALUE</u> 0.0023±0.0004±0.0003 ⟨ <i>N</i> <sub>P</sub> ⟩ <u>VALUE</u> 1.04±0.04 OUR AVERAGE 1.03±0.13 1.08±0.04±0.03	120 ALEXANDER $J/\psi(1S)$ from the de <u>DOCUMENT ID</u> ALEXANDER <u>DOCUMENT ID</u> ABE ABREU	968 cays ii 968 998	OPAL nto lep <u>TECN</u> OPAL <u>TECN</u> SLD DLPH	$E_{cm}^{ee} = 91.2 \text{ GeV}$ ton pairs. $\underline{COMMENT}$ $E_{cm}^{ee} = 91.2 \text{ GeV}$ $\underline{COMMENT}$ $E_{cm}^{ee} = 91.2 \text{ GeV}$ $E_{cm}^{ee} = 91.2 \text{ GeV}$
0.0056±0.0003±0.0004 <sup>120</sup> ALEXANDER 96B identify ⟨ <i>N</i> ψ(2S)⟩ VALUE 0.0023±0.0004±0.0003 ⟨ <i>N</i> <sub>P</sub> ⟩ VALUE 1.04±0.04 OUR AVERAGE 1.03±0.13 1.08±0.04±0.03 1.00±0.07	120 ALEXANDER $J/\psi(1S)$ from the de <u>DOCUMENT ID</u> ALEXANDER <u>DOCUMENT ID</u> ABE ABE ABREU BARATE	968 cays ii 968 998 98L 98V	OPAL nto lep <u>TECN</u> OPAL <u>TECN</u> SLD DLPH ALEP	$\overline{E_{cm}^{ee}} = 91.2 \text{ GeV}$ ton pairs. $\overline{COMMENT}$ $\overline{E_{cm}^{ee}} = 91.2 \text{ GeV}$ $\overline{COMMENT}$ $\overline{E_{cm}^{ee}} = 91.2 \text{ GeV}$ $\overline{E_{cm}^{ee}} = 91.2 \text{ GeV}$ $\overline{E_{cm}^{ee}} = 91.2 \text{ GeV}$
0.0056±0.0003±0.0004 $1^{20}$ ALEXANDER 96B identify $\langle N_{\psi(2S)} \rangle$ <u>VALUE</u> 0.0023±0.0004±0.0003 $\langle N_{P} \rangle$ <u>VALUE</u> 1.04±0.04 OUR AVERAGE 1.03±0.13 1.08±0.04±0.03 1.00±0.07 0.92±0.11	120 ALEXANDER $J/\psi(1S)$ from the de <u>DOCUMENT ID</u> ALEXANDER <u>DOCUMENT ID</u> ABE ABREU	968 cays ii 968 998 98L 98V	OPAL nto lep <u>TECN</u> OPAL <u>TECN</u> SLD DLPH ALEP	$E_{cm}^{ee} = 91.2 \text{ GeV}$ ton pairs. $\underline{COMMENT}$ $E_{cm}^{ee} = 91.2 \text{ GeV}$ $\underline{COMMENT}$ $E_{cm}^{ee} = 91.2 \text{ GeV}$ $E_{cm}^{ee} = 91.2 \text{ GeV}$
0.0056±0.0003±0.0004 $1^{20}$ ALEXANDER 96B identify $\langle N_{\psi(2S)} \rangle$ VALUE 0.0023±0.0004±0.0003 $\langle N_{P} \rangle$ VALUE 1.04±0.04 OUR AVERAGE $1.03\pm0.13$ $1.08\pm0.04\pm0.03$ $1.00\pm0.07$	120 ALEXANDER $J/\psi(1S)$ from the de <u>DOCUMENT ID</u> ALEXANDER <u>DOCUMENT ID</u> ABE ABE ABREU BARATE AKERS	968 cays ii 968 998 98↓ 98↓ 98↓	OPAL nto lep <u>TECN</u> OPAL SLD DLPH ALEP OPAL	$E_{cm}^{ee} = 91.2 \text{ GeV}$ ton pairs. $\frac{COMMENT}{E_{cm}^{ee}} = 91.2 \text{ GeV}$ $\frac{COMMENT}{E_{cm}^{ee}} = 91.2 \text{ GeV}$ $E_{cm}^{ee} = 91.2 \text{ GeV}$ $E_{cm}^{ee} = 91.2 \text{ GeV}$ $E_{cm}^{ee} = 91.2 \text{ GeV}$
0.0056±0.0003±0.0004 $1^{20}$ ALEXANDER 96B identify $\langle N_{\psi(2S)} \rangle$ VALUE 0.0023±0.0004±0.0003 $\langle N_{P} \rangle$ VALUE 1.04±0.04 OUR AVERAGE $1.03\pm0.13$ $1.08\pm0.04\pm0.03$ $1.00\pm0.07$ $0.92\pm0.11$ $\langle N_{\Delta(1232)++} \rangle$ VALUE	120 ALEXANDER $J/\psi(1S)$ from the de DOCUMENT ID ALEXANDER DOCUMENT ID ABE ABE ABREU BARATE AKERS DOCUMENT ID	968 cays ii 968 980 981 98∨ 94P	OPAL nto lep TECN OPAL SLD DLPH ALEP OPAL TECN	$\overline{E_{cm}^{ee}} = 91.2 \text{ GeV}$ ton pairs. $\overline{COMMENT}$ $\overline{E_{cm}^{ee}} = 91.2 \text{ GeV}$ $\overline{COMMENT}$ $\overline{E_{cm}^{ee}} = 91.2 \text{ GeV}$ $\overline{E_{cm}^{ee}} = 91.2 \text{ GeV}$ $\overline{E_{cm}^{ee}} = 91.2 \text{ GeV}$ $\overline{E_{cm}^{ee}} = 91.2 \text{ GeV}$ $\overline{E_{cm}^{ee}} = 91.2 \text{ GeV}$
0.0056±0.0003±0.0004 $1^{20}$ ALEXANDER 96B identify $\langle N_{\psi(2S)} \rangle$ <u>VALUE</u> 0.0023±0.0004±0.0003 $\langle N_{P} \rangle$ <u>VALUE</u> 1.04±0.04 OUR AVERAGE 1.03±0.13 1.08±0.04±0.03 1.00±0.07 0.92±0.11	120 ALEXANDER $J/\psi(1S)$ from the de DOCUMENT ID ALEXANDER DOCUMENT ID ABE ABE ABREU BARATE AKERS DOCUMENT ID	968 cays ii 968 998 980 980 94P	OPAL nto lep OPAL OPAL SLD DLPH ALEP OPAL <i>TECN</i> c of 2.4	$\overline{E_{cm}^{ee}} = 91.2 \text{ GeV}$ ton pairs. $\overline{COMMENT}$ $\overline{E_{cm}^{ee}} = 91.2 \text{ GeV}$ $\overline{COMMENT}$ $\overline{E_{cm}^{ee}} = 91.2 \text{ GeV}$ $\overline{E_{cm}^{ee}} = 91.2 \text{ GeV}$ $\overline{E_{cm}^{ee}} = 91.2 \text{ GeV}$ $\overline{E_{cm}^{ee}} = 91.2 \text{ GeV}$ $\overline{E_{cm}^{ee}} = 91.2 \text{ GeV}$

HTTP://PDG.LBL.GOV Page 45



Citation: K. Ha http://pdg.lbl.gov)

$\langle N_{\Sigma^{-}} \rangle$				
VALUE	DOCUMENT ID		TECN	COMMENT
0.082±0.007 OUR AVERAGE				
$0.081 \pm 0.002 \pm 0.010$	ABREU			<i>E</i> <sup>ee</sup> <sub>cm</sub> = 91.2 GeV
$0.083 \pm 0.006 \pm 0.009$	ALEXANDER	97E	OPAL	$E_{\rm cm}^{ee}$ = 91.2 GeV
$\langle N_{\Sigma^+ + \Sigma^-} \rangle$				
VALUE	DOCUMENT ID		TECN	COMMENT
$0.181 \pm 0.018$ OUR AVERAGE				
$0.182\!\pm\!0.010\!\pm\!0.016$	<sup>121</sup> ALEXANDER	97E	OPAL	$E_{\rm cm}^{ee}$ = 91.2 GeV
$0.170\!\pm\!0.014\!\pm\!0.061$	ABREU	950	DLPH	$E_{\rm cm}^{ee}$ = 91.2 GeV
$^{121}{ m We}$ have combined the value	ues of $\langle N_{\Sigma^+}  angle$ and	$\langle N_{\Sigma^{-}}$	$\rangle$ from	ALEXANDER 97E addin
the statistical and systemat	ic errors of the two	final	states se	eparately in quadrature.
isospin symmetry is assumed	d this value become	s 0.17	$4 \pm 0.0$	$10 \pm 0.015.$
$\langle N_{\Sigma^0} \rangle$				
	DOCUMENT ID		TECN	COMMENT
0.076±0.010 OUR AVERAGE		001	1.2	
$0.095 \pm 0.015 \pm 0.013$	ACCIARRI			$E_{\rm cm}^{ee} = 91.2  {\rm GeV}$
$0.071 \pm 0.012 \pm 0.013$				$E_{\rm cm}^{ee} = 91.2 {\rm GeV}$
$0.070 \pm 0.010 \pm 0.010$	ADAM	<b>96</b> B	DLPH	$E_{\rm cm}^{ee} = 91.2  {\rm GeV}$
$\langle N_{(\Sigma^++\Sigma^-+\Sigma^0)/3} \rangle$				
<b>(2 + + 2 - + 2 • )/3/</b> VALUE	DOCUMENT ID		TECN	COMMENT
0.084±0.005±0.008				<i>E</i> <sup><i>ee</i></sup> <sub>cm</sub> = 91.2 GeV
$\langle N_{\Sigma(1385)^+} \rangle$				
<b>\``∠(1385)†</b> / VALUE	DOCUMENT ID		TECN	COMMENT
0.0239±0.0009±0.0012				$E_{\rm cm}^{ee} = 91.2  {\rm GeV}$
$\langle N_{\Sigma(1385)^{-}} \rangle$			TECN	CONTRACT
	DOCUMENT ID			<u>COMMENT</u>
VALUE		' u/n	OPAL	$E_{\rm cm}^{\rm ccm} = 91.2 {\rm GeV}$
	ALEXANDER	510		
<u>VALUE</u> 0.0240±0.0010±0.0014	ALEXANDER	510		
$\frac{VALUE}{0.0240 \pm 0.0010 \pm 0.0014}$ $\langle N_{\Sigma(1385)^{+} + \Sigma(1385)^{-}} \rangle$			TECN	COMMENT
<u>VALUE</u> 0.0240±0.0010±0.0014	DOCUMENT ID			
$\frac{VALUE}{0.0240 \pm 0.0010 \pm 0.0014}$ $\left< N_{\Sigma(1385)^{+} + \Sigma(1385)^{-}} \right>$ VALUE	<u>DOCUMENT ID</u> E Error includes so	cale fa	ctor of 1	

<b>\'™=-/</b> VALUE	DOCUMENT ID	TECN	COMMENT
0.0258±0.0009 OUR AVERAGE			
$0.0259 \pm 0.0004 \pm 0.0009$	ALEXANDER	97d OPAL	$E_{\rm cm}^{ee}$ = 91.2 GeV
$0.0250 \pm 0.0009 \pm 0.0021$	ABREU	950 DLPH	$E_{\rm cm}^{ee} = 91.2  { m GeV}$

HTTP://PDG.LBL.GOV Page 47

⟨ <i>N<sub>Ξ(1530)</sub></i> ₀⟩			
VALUE	DOCUMENT ID	TECN	COMMENT
0.0053±0.0013 OUR AVERAGE	Error includes sca	le factor of 3	3.2.
$0.0068 \!\pm\! 0.0005 \!\pm\! 0.0004$	ALEXANDER	97d OPAL	$E_{\rm cm}^{ee} = 91.2  {\rm GeV}$
$0.0041 \pm 0.0004 \pm 0.0004$	ABREU	950 DLPH	$E_{\rm cm}^{ee}$ = 91.2 GeV
$\langle N_{O^-} \rangle$			
VALUE	DOCUMENT ID	TECN	COMMENT
0.00164±0.00028 OUR AVERAC	Æ		
$0.0018 \pm 0.0003 \pm 0.0002$	ALEXANDER	97d OPAL	$E_{\rm cm}^{ee} = 91.2  {\rm GeV}$
$0.0014 \pm 0.0002 \pm 0.0004$	ADAM	96b DLPH	$E_{\rm cm}^{ee}$ = 91.2 GeV
$\langle N_{\Lambda_c^+} \rangle$			
VALUE	DOCUMENT ID	TECN	COMMENT
0.078±0.012±0.012	ALEXANDER	96r OPAL	$E_{\rm cm}^{ee}=$ 91.2 GeV
(N <sub>charged</sub> )			
VALUE	DOCUMENT ID	TECN	COMMENT
21.07 $\pm$ 0.11 OUR AVERAGE			
$21.21 \pm 0.01 \pm 0.20$	ABREU	99 DLPH	$E_{\rm cm}^{ee} = 91.2 {\rm GeV}$
$21.05 \pm 0.20$	AKERS	95z OPAL	$E_{\rm cm}^{ee} = 91.2  {\rm GeV}$
$20.91 \pm 0.03 \pm 0.22$	BUSKULIC	95r ALEP	$E_{\rm cm}^{ee}$ = 91.2 GeV
21.40±0.43	ACTON	92b OPAL	$E_{\rm cm}^{ee} = 91.2  {\rm GeV}$
$20.71\!\pm\!0.04\!\pm\!0.77$	ABREU		$E_{\rm cm}^{ee} = 91.2  {\rm GeV}$
20.7 ±0.7	ADEVA	91  L3	$E_{\rm cm}^{ee} = 91.2  {\rm GeV}$
$20.1 \ \pm 1.0 \ \pm 0.9$	ABRAMS		$E_{\rm cm}^{ee} = 91.1 {\rm GeV}$

## **Z HADRONIC POLE CROSS SECTION**

OUR FIT is obtained using the fit procedure and correlations as determined by the LEP Electroweak Working Group (see the "Note on the Z boson"). This quantity is defined as

$$\sigma_{h}^{0} = \frac{12\pi}{M_{Z}^{2}} \frac{\Gamma(e^{+}e^{-})\Gamma(\text{hadrons})}{\Gamma_{Z}^{2}}$$

It is one of the parameters used in the Z lineshape fit.

VALUE (nb)	EVTS	DOCUMENT ID	TECN	COMMENT
41.541±0.037 OUR FI	Г			
$41.501\!\pm\!0.055$	4.10M	<sup>122</sup> ABBIENDI	01A OPAL	<i>E<sup>ee</sup></i> <sub>cm</sub> = 88–94 GeV
$41.578 \!\pm\! 0.069$	3.70M	ABREU	00F DLPH	<i>E</i> <sup>ee</sup> <sub>cm</sub> = 88–94 GeV
$41.535 \!\pm\! 0.055$	3.54M	ACCIARRI	00C L3	<i>E<sup>ee</sup></i> <sub>cm</sub> = 88–94 GeV
$41.559 \!\pm\! 0.058$	4.07M	<sup>123</sup> BARATE	00C ALEP	$E_{\rm cm}^{ee}$ = 88–94 GeV

• • • We do not use the following data for averages, fits, limits, etc. • • •

$41.23 \pm 0.20$	1.05M	ABREU	94 DLPH	Repl. by ABREU 00F
$41.39 \pm 0.26$	1.09M	ACCIARRI	94 L3	Repl. by ACCIARRI 00C
$41.70 \pm 0.23$	1.19M	AKERS	94 OPAL	Repl. by
				ABBIENDI 01A
$41.60 \hspace{0.1in} \pm 0.16$	1.27M	BUSKULIC	94 ALEP	Repl. by BARATE 00C
42 ±4	450	ABRAMS	89b MRK2	$E_{cm}^{ee} = 89.2 - 93.0 \text{ GeV}$

<sup>122</sup> ABBIENDI 01A error includes approximately 0.031 due to statistics, 0.033 due to event selection systematics, 0.029 due to uncertainty in luminosity measurement, and 0.011 due to LEP energy uncertainty.

<sup>123</sup> BARATE 00C error includes approximately 0.030 due to statistics, 0.026 due to experimental systematics, and 0.025 due to uncertainty in luminosity measurement.

#### Z VECTOR COUPLINGS TO CHARGED LEPTONS

These quantities are the effective vector couplings of the Z to charged leptons. Their magnitude is derived from a measurement of the Z line-shape and the forward-backward lepton asymmetries as a function of energy around the Z mass. The relative sign among the vector to axial-vector couplings is obtained from a measurement of the Z asymmetry parameters,  $A_e$ ,  $A_\mu$ , and  $A_\tau$ . By convention the sign of  $g^e_A$  is fixed to be negative (and opposite to that of  $g^{\nu_e}$  obtained using  $\nu_e$  scattering measurements). The fit values quoted below correspond to global nine- or five-parameter fits to lineshape, lepton forward-backward asymmetry, and  $A_e$ ,  $A_\mu$ , and  $A_\tau$  measurements. See "Note on the Z boson" for details.

## gV

VALUE	EVTS	DOCUMENT ID	TECN	<u>COMMENT</u>
$-0.03816 \pm 0.00047$ C	OUR FIT			
$-0.0346 \pm 0.0023$	137.0K	<sup>124</sup> ABBIENDI	010 OPAL	<i>E</i> <sup>ee</sup> <sub>cm</sub> = 88–94 GeV
$-0.0412 \pm 0.0027$	124.4k	<sup>125</sup> ACCIARRI	00C L3	<i>E</i> <sup>ee</sup> <sub>cm</sub> = 88–94 GeV
$-0.0400 \pm 0.0037$		BARATE	00c ALEP	<i>E</i> <sup>ee</sup> <sub>cm</sub> = 88–94 GeV
$-0.0414 \pm 0.0020$		<sup>126</sup> ABE	95j SLD	$E_{\rm cm}^{ee}$ = 91.31 GeV

<sup>124</sup> ABBIENDI 010 use their measurement of the  $\tau$  polarization in addition to the lineshape and forward-backward lepton asymmetries.

 $^{125}\,\rm ACCIARRI$  00C use their measurement of the  $\tau$  polarization in addition to forward-backward lepton asymmetries.

<sup>126</sup> ABE 95J obtain this result combining polarized Bhabha results with the  $A_{LR}$  measurement of ABE 94C. The Bhabha results alone give  $-0.0507 \pm 0.0096 \pm 0.0020$ .

$g^{\mu}_{V}$				
VALUE	<u>EVTS</u>	DOCUMENT ID	TECN	COMMENT
$-0.0367 \pm 0.0023$ OUR	FIT			
$-0.0388 \substack{+\ 0.0060 \\ -\ 0.0064}$	182.8K <sup>12</sup>	<sup>7</sup> ABBIENDI	010 OPAL	<i>E</i> <sup>ee</sup> <sub>cm</sub> = 88–94 GeV
$-0.0386 \pm 0.0073$	113.4k <sup>128</sup>	<sup>8</sup> ACCIARRI	00C L3	<i>E</i> <sup>ee</sup> <sub>cm</sub> = 88–94 GeV
$-0.0362\!\pm\!0.0061$		BARATE	00C ALEP	<i>E</i> <sup>ee</sup> <sub>cm</sub> = 88–94 GeV
• • • We do not use th	e following o	data for averages	, fits, limits	, etc. ● ● ●
$-0.0413 \pm 0.0060$	66143 12	<sup>9</sup> ABBIENDI	01ĸ OPAL	$E_{\rm Cm}^{ee}$ = 89–93 GeV

<sup>127</sup> ABBIENDI 010 use their measurement of the  $\tau$  polarization in addition to the lineshape and forward-backward lepton asymmetries.

 $^{128}$  ACCIARRI 00C use their measurement of the  $\tau$  polarization in addition to forwardbackward lepton asymmetries.

<sup>129</sup> ABBIENDI 01K obtain this from an angular analysis of the muon pair asymmetry which takes into account effects of initial state radiation on an event by event basis and of initial-final state interference.

₿V				
VALUE	EVTS	DOCUMENT ID	TECN	COMMENT
$-0.0366 \pm 0.0010$ OUR	FIT			
$-0.0365 \!\pm\! 0.0023$	151.5K	<sup>130</sup> ABBIENDI	010 OPAL	$E_{\rm cm}^{ee}$ = 88–94 GeV
$-0.0384 \!\pm\! 0.0026$	103.0k	<sup>131</sup> ACCIARRI	00C L3	<i>E</i> <sup>ee</sup> <sub>cm</sub> = 88–94 GeV
$-0.0361\!\pm\!0.0068$		BARATE	00C ALEP	$E_{\rm cm}^{ee}=$ 88–94 GeV

<sup>130</sup> ABBIENDI 010 use their measurement of the  $\tau$  polarization in addition to the lineshape and forward-backward lepton asymmetries.

 $^{131}\,\mathrm{ACCIARRI}$  00C use their measurement of the  $\tau$  polarization in addition to forward-backward lepton asymmetries.

0 V				
VALUE	EVTS	DOCUMENT ID	TECN	COMMENT
-0.03783±0.00041 O	UR FIT			
$-0.0358 \pm 0.0014$	471.3K	<sup>132</sup> ABBIENDI	010 OPAL	<i>E</i> <sup>ee</sup> <sub>cm</sub> = 88–94 GeV
$-0.0397 \pm 0.0020$	379.4k	<sup>133</sup> ABREU	00F DLPH	<i>E</i> <sup>ee</sup> <sub>cm</sub> = 88–94 GeV
$-0.0397 \pm 0.0017$	340.8k	<sup>134</sup> ACCIARRI	00C L3	<i>E<sup>ee</sup></i> <sub>cm</sub> = 88–94 GeV
$-0.0383\ \pm 0.0018$	500k	BARATE	00C ALEP	<i>E</i> <sup><i>ee</i></sup> <sub>cm</sub> = 88–94 GeV

<sup>132</sup> ABBIENDI 010 use their measurement of the  $\tau$  polarization in addition to the lineshape and forward-backward lepton asymmetries.

133 Using forward-backward lepton asymmetries.

٣T

el.

 $^{134}\,\mathrm{ACCIARRI}$  00C use their measurement of the  $\tau$  polarization in addition to forward-backward lepton asymmetries.

#### Z AXIAL-VECTOR COUPLINGS TO CHARGED LEPTONS

These quantities are the effective axial-vector couplings of the Z to charged leptons. Their magnitude is derived from a measurement of the Z line-shape and the forward-backward lepton asymmetries as a function of energy around the Z mass. The relative sign among the vector to axial-vector couplings is obtained from a measurement of the Z asymmetry parameters,  $A_e$ ,  $A_{\mu}$ , and  $A_{\tau}$ . By convention the sign of  $g^e_A$  is fixed to be negative (and opposite to that of  $g^{\nu_e}$  obtained using  $\nu_e$  scattering measurements). The fit values quoted below correspond to global nine- or five-parameter fits to lineshape, lepton forward-backward asymmetry, and  $A_e$ ,  $A_{\mu}$ , and  $A_{\tau}$  measurements. See "Note on the Z boson" for details.

g <sup>e</sup> A				
VALUE	EVTS	DOCUMENT ID	TECN	COMMENT
$-0.50111\pm0.00035$ O	UR FIT			
$-0.50062\!\pm\!0.00062$	137.0K	<sup>135</sup> ABBIENDI	010 OPAL	<i>E</i> <sup>ee</sup> <sub>cm</sub> = 88–94 GeV
$-0.5015 \pm 0.0007$	124.4k	<sup>136</sup> ACCIARRI	00C L3	<i>E</i> <sup>ee</sup> <sub>cm</sub> = 88–94 GeV
$-0.50166 \pm 0.00057$		BARATE	00C ALEP	$E_{\rm cm}^{ee}$ = 88–94 GeV
$-0.4977 \pm 0.0045$		<sup>137</sup> ABE	95j SLD	<i>E</i> <sup>ee</sup> <sub>cm</sub> = 91.31 GeV
HTTP://PDG.LBL	.GOV	Page 50	Cre	ated: 6/2/2003 17:56

- $^{135}\,{\rm ABBIENDI}$  010 use their measurement of the  $\tau$  polarization in addition to the lineshape and forward-backward lepton asymmetries.
- $^{136}\,\rm ACCIARRI$  00C use their measurement of the  $\tau$  polarization in addition to forward-backward lepton asymmetries.
- <sup>137</sup> ABE 95J obtain this result combining polarized Bhabha results with the  $A_{LR}$  measurement of ABE 94C. The Bhabha results alone give  $-0.4968 \pm 0.0039 \pm 0.0027$ .

$g^{\mu}_{A}$						
VALUE	EVTS		DOCUMENT ID		TECN	COMMENT
$-0.50120\pm0.00054$ O	UR FIT					
$-0.50117 \!\pm\! 0.00099$	182.8K		ABBIENDI	010	OPAL	<i>E</i> <sup>ee</sup> <sub>cm</sub> = 88–94 GeV
$-0.5009 \pm 0.0014$	113.4k	139	ACCIARRI	<b>00</b> C	L3	<i>E</i> <sup>ee</sup> <sub>cm</sub> = 88–94 GeV
$-0.50046 \pm 0.00093$			BARATE	<b>00</b> C	ALEP	<i>E<sup>ee</sup></i> = 88–94 GeV
• • • We do not use t	he followi	ng d	lata for averages	s, fits	, limits,	etc. • • •
$-0.520 \pm 0.015$	66143	140	ABBIENDI	01ĸ	OPAL	<i>E<sup>ee</sup></i> = 89–93 GeV
<ul> <li><sup>138</sup> ABBIENDI 010 use their measurement of the τ polarization in addition to the lineshape and forward-backward lepton asymmetries.</li> <li><sup>139</sup> ACCIARRI 00C use their measurement of the τ polarization in addition to forward-backward lepton asymmetries.</li> <li><sup>140</sup> ABBIENDI 01κ obtain this from an angular analysis of the muon pair asymmetry which takes into account effects of initial state radiation on an event by event basis and of initial-final state interference.</li> </ul>						
g <sub>A</sub>						
<u>VALUE</u> -0.50204±0.00064 O	<u>EVTS</u>		DOCUMENT ID		TECN	COMMENT
$-0.50165 \pm 0.00124$	151.5K	141		010	ΟΡΑΙ	<i>Eee</i> = 88–94 GeV
$-0.5023 \pm 0.0017$	103.0k		ACCIARRI	00C		$E_{\rm cm}^{ee} = 88-94 \text{ GeV}$
$-0.50216 \pm 0.00100$	100.00		BARATE		ALEP	
<ul> <li><sup>141</sup> ABBIENDI 010 use their measurement of the τ polarization in addition to the lineshape and forward-backward lepton asymmetries.</li> <li><sup>142</sup> ACCIARRI 00C use their measurement of the τ polarization in addition to forward-backward lepton asymmetries.</li> </ul>						
$g^{\ell}_{A}$						
VALUE	<u>EVTS</u>		DOCUMENT ID		TECN	COMMENT
<i>.</i> .	UR FIT				<u>TECN</u>	<u>COMMENT</u>
VALUE		143	<u>DOCUMENT ID</u> ABBIENDI			<u>COMMENT</u> E <sup>ee</sup> <sub>cm</sub> = 88–94 GeV
<u>VALUE</u> -0.50123±0.00026 O	UR FIT		ABBIENDI ABREU	010	OPAL	$E_{cm}^{ee}$ = 88–94 GeV $E_{cm}^{ee}$ = 88–94 GeV
<u>VALUE</u> − <b>0.50123±0.00026 O</b> −0.50089±0.00045	<b>UR FIT</b> 471.3K		ABBIENDI	010	OPAL DLPH	<i>E<sup>ee</sup></i> <sub>cm</sub> = 88–94 GeV

 $-0.50150 \pm 0.00046$  500k BARATE 00C ALEP  $E_{\rm Cm}^{ee} = 88-94$  GeV <sup>143</sup> ABBIENDI 010 use their measurement of the  $\tau$  polarization in addition to the lineshape

and forward-backward lepton asymmetries.

 $^{144}\,\rm ACCIARRI$  00C use their measurement of the  $\tau$  polarization in addition to forward-backward lepton asymmetries.

### Z COUPLINGS TO NEUTRAL LEPTONS

These quantities are the effective couplings of the Z to neutral leptons.  $\nu_e e$  and  $\nu_\mu e$  scattering results are combined with  $g^e_A$  and  $g^e_V$  measure-

ments at the Z mass to obtain  $g^{\nu_e}$  and  $g^{\nu_{\mu}}$  following NOVIKOV 93C.

<b>V</b> ALUE	DOCUMENT ID		TECN	COMMENT
0.528±0.085	<sup>145</sup> VILAIN	94	CHM2	From $\nu_{\mu} e$ and $\nu_{e} e$ scattering
$^{145}$ VILAIN 94 derive this va $1.05^{+0.15}_{-0.18}$ .	lue from their value	of	$g^{ u \mu}$ and	d their ratio $g^{ u} e/g^{ u} \mu =$
$g^{\nu\mu}$			TECN	COMMENT
<u>VALUE</u> 0.502±0.017	<u>DOCUMENT ID</u> 146 VILAIN	0/	<u>TECN</u>	<u>COMMENT</u>
0.302 ± 0.017	VILAIN	94	CHIVIZ	From $ u_{\mu}$ e scattering

<sup>146</sup> VILAIN 94 derive this value from their measurement of the couplings  $g_A^{e\nu\mu} = -0.503 \pm 0.017$  and  $g_V^{e\nu\mu} = -0.035 \pm 0.017$  obtained from  $\nu_\mu e$  scattering. We have re-evaluated this value using the current PDG values for  $g_A^e$  and  $g_V^e$ .

### Z ASYMMETRY PARAMETERS

For each fermion-antifermion pair coupling to the  ${\cal Z}$  these quantities are defined as

$$A_{f} = rac{2g_{V}^{f}g_{A}^{f}}{(g_{V}^{f})^{2} + (g_{A}^{f})^{2}}$$

where  $g_V^f$  and  $g_A^f$  are the effective vector and axial-vector couplings. For their relation to the various lepton asymmetries see the 'Note on the Z Boson.'



 $\sigma^{\nu}e$ 

Using polarized beams, this quantity can also be measured as  $(\sigma_L - \sigma_R)/(\sigma_L + \sigma_R)$ , where  $\sigma_L$  and  $\sigma_R$  are the  $e^+e^-$  production cross sections for Z bosons produced with left-handed and right-handed electrons respectively.

VALUE	EVTS	DOCUMENT ID	TECN	COMMENT
0.1515 ±0.0019 OUR AV	ERAGE			
$0.1454\ \pm 0.0108\ \pm 0.0036$		<sup>147</sup> ABBIENDI	010 OPAL	$E_{\rm cm}^{ee}$ = 88–94 GeV
$0.1516\ \pm 0.0021$	559000	<sup>148</sup> ABE	018 SLD	$E_{\rm cm}^{ee}$ = 91.24 GeV
$0.1504 \ \pm 0.0068 \ \pm 0.0008$		<sup>149</sup> HEISTER	01 ALEP	$E_{\rm cm}^{ee}$ = 88–94 GeV
$0.1382\ \pm 0.0116\ \pm 0.0005$		<sup>150</sup> ABREU	00e DLPH	<i>E</i> <sup>ee</sup> <sub>cm</sub> = 88–94 GeV
$0.1678\ \pm 0.0127\ \pm 0.0030$	137092	<sup>151</sup> ACCIARRI	98н L3	$E_{\rm cm}^{ee}$ = 88–94 GeV
$0.162 \pm 0.041 \pm 0.014$	89838	<sup>152</sup> ABE	97 SLD	$E_{\rm cm}^{ee} =$ 91.27 GeV
$0.202  \pm 0.038  \pm 0.008$		<sup>153</sup> ABE	95j SLD	$E_{\rm Cm}^{ee} = 91.31 \; { m GeV}$

• • • We do not use the following data for averages, fits, limits, etc. • • •

			-	-		
0.15138	$3 \pm 0.00216$	ô	537000	<sup>154</sup> ABE	00b SLD	Repl. by ABE 01B
0.152	$\pm 0.012$			<sup>155</sup> ABE	97N SLD	Repl. by ABE 01B
0.129	$\pm 0.014$	$\pm 0.005$	89075	<sup>156</sup> ALEXANDER	96∪ OPAL	Repl. by ABBI-
0.136	$\pm 0.027$	$\pm 0.003$		<sup>151</sup> ABREU	951 DLPH	ENDI 010 Repl. by ABREU 00E
0.129	$\pm 0.016$	$\pm 0.005$	33000	<sup>157</sup> BUSKULIC	95Q ALEP	Repl. by HEIS-
0.157	$\pm 0.020$	$\pm 0.005$	86000	<sup>151</sup> ACCIARRI	94e L3	TER 01 Repl. by ACCIA- RRI 98н

<sup>147</sup>ABBIENDI 010 fit for  $A_e$  and  $A_{\tau}$  from measurements of the  $\tau$  polarization at varying  $\tau$  production angles. The correlation between  $A_e$  and  $A_{\tau}$  is less than 0.03.

<sup>148</sup> ABE 01B use the left-right production and left-right forward-backward decay asymmetries in leptonic Z decays to obtain a value of 0.1544  $\pm$  0.0060. This is combined with leftright production asymmetry measurement using hadronic Z decays (ABE 00B) to obtain the quoted value.

- <sup>149</sup> HEISTER 01 obtain this result fitting the  $\tau$  polarization as a function of the polar production angle of the  $\tau$ .
- <sup>150</sup> ABREU 00E obtain this result fitting the  $\tau$  polarization as a function of the polar  $\tau$  production angle. This measurement is a combination of different analyses (exclusive  $\tau$  decay modes, inclusive hadronic 1-prong reconstruction, and a neural network analysis).
- $^{151}$  Derived from the measurement of forward-backward  $\tau$  polarization asymmetry.

<sup>152</sup> ABE 97 obtain this result from a measurement of the observed left-right charge asymmetry,  $A_Q^{\rm obs} = 0.225 \pm 0.056 \pm 0.019$ , in hadronic Z decays. If they combine this value of  $A_Q^{\rm obs}$  with their earlier measurement of  $A_{LR}^{\rm obs}$  they determine  $A_e$  to be 0.1574  $\pm$  0.0197  $\pm$  0.0067 independent of the beam polarization.

<sup>153</sup>ABE 95J obtain this result from polarized Bhabha scattering.

<sup>154</sup> ABE 00B obtain this value measuring the left-right Z boson cross-section asymmetry. This is equivalent to an effective weak mixing angle of  $\sin^2\theta_W^{\text{eff}} = 0.23097 \pm 0.00027$ .

- $^{155}$  ABE 97N obtain this direct measurement using the left-right cross section asymmetry and the left-right forward-backward asymmetry in leptonic decays of the Z boson obtained with a polarized electron beam.
- <sup>156</sup> ALEXANDER 96U measure the  $\tau$ -lepton polarization and the forward-backward polarization asymmetry.
- $^{157}\,\rm BUSKULIC$  95Q obtain this result fitting the  $\tau\,$  polarization as a function of the polar  $\tau\,$  production angle.

## $A_{\mu}$

This quantity is directly extracted from a measurement of the left-right forwardbackward asymmetry in  $\mu^+\mu^-$  production at SLC using a polarized electron beam. This double asymmetry eliminates the dependence on the *Z*-*e*-*e* coupling parameter  $A_e$ .

VALUE	EVTS	DOCUMEN	T IDTECN	COMMENT	
$0.142 \pm 0.015$	16844	<sup>158</sup> ABE	018 SLD	<i>E</i> <sup>ee</sup> <sub>cm</sub> = 91.24 GeV	
• • • We do not use	the follow	ing data for ave	rages, fits, limits,	etc. • • •	
$0.102 \pm 0.034$	3788	<sup>159</sup> ABE	97N SLD	Repl. by ABE 01B	

<sup>158</sup>ABE 01B obtain this direct measurement using the left-right production and left-right forward-backward polar angle asymmetries in  $\mu^+\mu^-$  decays of the Z boson obtained with a polarized electron beam.

 $^{159}\,{\rm ABE}$  97N obtain this direct measurement using the left-right cross section asymmetry and the left-right forward-backward asymmetry in  $\mu^+\,\mu^-$  decays of the Z boson obtained with a polarized electron beam.

#### $A_{\tau}$

The LEP Collaborations derive this quantity from the measurement of the au polarization in  $Z \rightarrow \tau^+ \tau^-$ . The SLD Collaboration directly extracts this quantity from its measured left-right forward-backward asymmetry in  $Z \rightarrow \tau^+ \tau^-$  produced using a polarized  $e^-$  beam. This double asymmetry eliminates the dependence on the Z-e-e coupling parameter  $A_{\rho}$ .

1 01	C			
VALUE	<u>EVTS</u>	DOCUMENT ID	TECN	COMMENT
0.143 $\pm$ 0.004 OUR AVE	RAGE			
$0.1456 \!\pm\! 0.0076 \!\pm\! 0.0057$	144810	<sup>160</sup> ABBIENDI	010 OPAL	$E_{\rm cm}^{ee}$ = 88–94 GeV
$0.136\ \pm 0.015$	16083	<sup>161</sup> ABE	01b SLD	$E_{\rm Cm}^{ee} = 91.24  { m GeV}$
$0.1451\!\pm\!0.0052\!\pm\!0.0029$		<sup>162</sup> HEISTER	01 ALEP	$E_{\rm cm}^{ee}$ = 88–94 GeV
$0.1359\!\pm\!0.0079\!\pm\!0.0055$	105000	<sup>163</sup> ABREU	00e DLPH	$E_{\rm cm}^{ee}$ = 88–94 GeV
$0.1476 \!\pm\! 0.0088 \!\pm\! 0.0062$	137092	ACCIARRI	98H L3	$E_{\rm cm}^{ee}$ = 88–94 GeV
• • • We do not use the fo	ollowing o	lata for averages, fit	ts, limits, etc	. • • •
$0.195 \pm 0.034$	3748	<sup>164</sup> ABE	97N SLD	Repl. by ABE 01B
$0.134 \ \pm 0.009 \ \pm 0.010$	89075	<sup>165</sup> ALEXANDER	960 OPAL	Repl. by ABBI- ENDI 010
$0.148\ \pm 0.017\ \pm 0.014$		ABREU	951 DLPH	Repl. by ABREU 00E
$0.136 \ \pm 0.012 \ \pm 0.009$	33000	<sup>166</sup> BUSKULIC	95Q ALEP	Repl. by HEIS- TER 01
0.150 ±0.013 ±0.009	86000	ACCIARRI	94E L3	Repl. by ACCIA- RRI 98H

<sup>160</sup> ABBIENDI 010 fit for  $A_e$  and  $A_{\tau}$  from measurements of the  $\tau$  polarization at varying  $\tau$  production angles. The correlation between  $A_e$  and  $A_{\tau}$  is less than 0.03.

 $^{161}$ ABE 01B obtain this direct measurement using the left-right production and left-right forward-backward polar angle asymmetries in  $\tau^+\tau^-$  decays of the Z boson obtained with a polarized electron beam.

- $^{162}\,{\sf HEISTER}$  01 obtain this result fitting the  $\tau$  polarization as a function of the polar production angle of the  $\tau$ .
- $^{163}$  ABREU 00E obtain this result fitting the au polarization as a function of the polar au production angle. This measurement is a combination of different analyses (exclusive  $\tau$  decay modes, inclusive hadronic 1-prong reconstruction, and a neural network analysis).
- $^{164}$  ABE 97N obtain this direct measurement using the left-right cross section asymmetry and the left-right forward-backward asymmetry in  $\tau^+ \tau^-$  decays of the Z boson obtained with a polarized electron beam.
- $^{165}$  ALEXANDER 96U measure the au-lepton polarization and the forward-backward polarization asymmetry.
- $^{166}$  BUSKULIC 95Q obtain this result fitting the  $au\,$  polarization as a function of the polar  $au\,$ production angle.

#### As

The SLD Collaboration directly extracts this quantity by a simultaneous fit to four measured s-quark polar angle distributions corresponding to two states of  $e^-$  polarization (positive and negative) and to the  $K^+K^-$  and  $K^\pm K^0_S$  strange particle tagging modes in the hadronic final states.

VALUE	EVTS	<u>DOCUMENT ID</u>	TECN	<u>COMMENT</u>
0.895±0.066±0.062	2870	<sup>167</sup> ABE	00D SLD	$E_{\rm Cm}^{ee}$ = 91.2 GeV

 $^{167}$  ABE 00D tag  $Z \rightarrow s\overline{s}$  events by an absence of B or D hadrons and the presence in each hemisphere of a high momentum  $K^{\pm}$  or  $K^0_{\varsigma}$ .

### Ac

This quantity is directly extracted from a measurement of the left-right forwardbackward asymmetry in  $c\overline{c}$  production at SLC using polarized electron beam. This double asymmetry eliminates the dependence on the *Z*-*e*-*e* coupling parameter  $A_e$ . OUR FIT is obtained by a simultaneous fit to several *c*- and *b*-quark measurements as explained in the note "The *Z* Boson."

VALUE	DOCUMENT ID	TECN	COMMENT
$0.666 \pm 0.036$ OUR FIT			
$0.583 \pm 0.055 \pm 0.055$	<sup>168</sup> ABE	02G SLD	<i>E</i> <sup>ee</sup> <sub>cm</sub> = 91.24 GeV
$0.688 \pm 0.041$	<sup>169</sup> ABE	01C SLD	$E_{\rm cm}^{ee}=$ 91.25 GeV
• • • We do not use the follow	ving data for average	es, fits, limits	s, etc. ● ● ●
$0.642\!\pm\!0.110\!\pm\!0.063$	<sup>170</sup> ABE	990 SLD	Repl. by ABE 02G
$0.73 \ \pm 0.22 \ \pm 0.10$	<sup>171</sup> ABE,K	95 SLD	Repl. by ABE 01C

<sup>168</sup> ABE 02G tag *b* and *c* quarks through their semileptonic decays into electrons and muons. A maximum likelihood fit is performed to extract simultaneously  $A_b$  and  $A_c$ .

<sup>169</sup> ABE 01C tag  $Z \rightarrow c\overline{c}$  events using two techniques: exclusive reconstruction of  $D^{*+}$ ,  $D^+$ and  $D^0$  mesons and the soft pion tag for  $D^{*+} \rightarrow D^0 \pi^+$ . The large background from D mesons produced in  $b\overline{b}$  events is separated efficiently from the signal using precision vertex information. When combining the  $A_c$  values from these two samples, care is taken to avoid double counting of events common to the two samples, and common systematic errors are properly taken into account.

<sup>170</sup> ABE 990 tag *b* and *c* quarks through their semileptonic decays into electrons and muons. A maximum likelihood fit is performed to extract simultaneously  $A_b$  and  $A_c$ .

<sup>171</sup> ABE,K 95 tag  $Z \rightarrow c \overline{c}$  events using  $D^{*+}$  and  $D^+$  meson production. To take care of the  $b\overline{b}$  contamination in their analysis they use  $A_b^D = 0.64 \pm 0.11$  (which is  $A_b$  from  $D^*/D$  tagging). This is obtained by starting with a Standard Model value of 0.935, assigning it an estimated error of  $\pm 0.105$  to cover LEP and SLD measurements, and finally taking into account  $B-\overline{B}$  mixing  $(1-2\chi_{mix} = 0.72 \pm 0.09)$ .

#### Ab

This quantity is directly extracted from a measurement of the left-right forwardbackward asymmetry in  $b\overline{b}$  production at SLC using polarized electron beam. This double asymmetry eliminates the dependence on the Z-e-e coupling parameter  $A_e$ . OUR FIT is obtained by a simultaneous fit to several c- and b-quark measurements as explained in the note "The Z Boson."

VALUE	EVTS	DOCUMENT ID		TECN	COMMENT	
0.928±0.031 OUR FIT						
$0.919\!\pm\!0.030\!\pm\!0.024$		<sup>172</sup> ABE	<b>0</b> 2G	SLD	<i>E</i> <sup>ee</sup> <sub>cm</sub> = 91.24 GeV	
$0.855 \!\pm\! 0.088 \!\pm\! 0.102$	7473	<sup>173</sup> ABE	99L	SLD	<i>E<sup>ee</sup></i> <sub>cm</sub> = 91.27 GeV	
$0.911\!\pm\!0.045\!\pm\!0.045$	11092	<sup>174</sup> ABE	981	SLD	<i>E</i> <sup>ee</sup> <sub>cm</sub> = 91.27 GeV	
$\bullet$ $\bullet$ We do not use the following data for averages, fits, limits, etc. $\bullet$ $\bullet$						

0.910±0.068±0.037 <sup>175</sup> ABE 990 SLD Repl. by ABE 02G

 $^{172}\,{\sf ABE}$  02G tag b and c quarks through their semileptonic decays into electrons and muons. A maximum likelihood fit is performed to extract simultaneously  $A_b$  and  $A_c.$ 

<sup>173</sup>ABE 99L obtain an enriched sample of  $b\overline{b}$  events tagging with an inclusive vertex mass cut. For distinguishing b and  $\overline{b}$  quarks they use the charge of identified  $K^{\pm}$ .

 $^{174}$  ABE 981 obtain an enriched sample of  $b\overline{b}$  events tagging with an inclusive vertex mass cut. A momentum-weighted track charge is used to identify the sign of the charge of the underlying *b* quark.

<sup>175</sup> ABE 990 tag *b* and *c* quarks through their semileptonic decays into electrons and muons. A maximum likelihood fit is performed to extract simultaneously  $A_b$  and  $A_c$ .

HTTP://PDG.LBL.GOV

## TRANSVERSE SPIN CORRELATIONS IN $Z \rightarrow \tau^+ \tau^-$

The correlations between the transverse spin components of  $\tau^+ \tau^-$  produced in Z decays may be expressed in terms of the vector and axial-vector couplings:

$$C_{TT} = \frac{|g_A^{\tau}|^2 - |g_V^{\tau}|^2}{|g_A^{\tau}|^2 + |g_V^{\tau}|^2}$$
$$C_{TN} = -2\frac{|g_A^{\tau}||g_V^{\tau}|}{|g_A^{\tau}|^2 + |g_V^{\tau}|^2}\sin(\Phi_{g_V^{\tau}} - \Phi_{g_A^{\tau}})$$

 $C_{TT}$  refers to the transverse-transverse (within the collision plane) spin correlation and  $C_{TN}$  refers to the transverse-normal (to the collision plane) spin correlation.

The longitudinal au polarization  $P_{ au}$  (=  $-A_{ au}$ ) is given by:

$$P_{\tau} = -2 \frac{|g_A^{\tau}||g_V^{\tau}|}{|g_A^{\tau}|^2 + |g_V^{\tau}|^2} \cos(\Phi_{g_V^{\tau}} - \Phi_{g_A^{\tau}})$$

Here  $\Phi$  is the phase and the phase difference  $\Phi_{g_V^{\tau}} - \Phi_{g_A^{\tau}}$  can be obtained using both the measurements of  $C_{TN}$  and  $P_{\tau}$ .

VALUE	<u>EVTS</u>	DOCUMENT ID	TECN	COMMENT		
$1.01\pm0.12$ OUR AVERA	<b>AGE</b>					
$0.87 \!\pm\! 0.20 \! \substack{+0.10 \\ -0.12}$	9.1k	ABREU	97G DLPH	$E_{\rm cm}^{ee}$ = 91.2 GeV		
$1.06\!\pm\!0.13\!\pm\!0.05$	120k	BARATE	97d ALEP	<i>E</i> <sup><i>ee</i></sup> <sub>cm</sub> = 91.2 GeV		
C <sub>TN</sub>						
VALUE	<u>EVTS</u>	DOCUMENT ID	TECN	COMMENT		
$0.08 {\pm} 0.13 {\pm} 0.04$	120k <sup>176</sup>	<sup>6</sup> BARATE	97D ALEP	$E_{\rm Cm}^{ee}=$ 91.2 GeV		
<sup>176</sup> BARATE 97D combine their value of $C_{TN}$ with the world average $P_{\tau} = -0.140 \pm 0.007$ to obtain $\tan(\Phi_{g_V^{\tau}} - \Phi_{g_A^{\tau}}) = -0.57 \pm 0.97$ .						

## FORWARD-BACKWARD $e^+e^- \rightarrow f \overline{f}$ CHARGE ASYMMETRIES

These asymmetries are experimentally determined by tagging the respective lepton or quark flavor in  $e^+\,e^-$  interactions. Details of heavy flavor (c- or b-quark) tagging at LEP are described in the note on "The Z Boson." The Standard Model predictions for LEP data have been (re)computed using the ZFITTER package (version 6.36) with input parameters  $M_Z=91.187~{\rm GeV},~M_{\rm top}=174.3~{\rm GeV},~M_{\rm Higgs}=150~{\rm GeV},~\alpha_s=0.119,~\alpha^{(5)}~(M_Z)=1/128.877$  and the Fermi constant  $G_F=1.16637\times10^{-5}~{\rm GeV}^{-2}$  (see the note on "The Z Boson" for references). For non-LEP data the Standard Model predictions are as given by the authors of the respective publications.

—  $A_{FB}^{(0,e)}$  CHARGE ASYMMETRY IN  $e^+e^- \rightarrow e^+e^-$  —

OUR FIT is obtained using the fit procedure and correlations as determined by the LEP Electroweak Working Group (see the "Note on the Z boson"). For the Z peak, we report the pole asymmetry defined by  $(3/4)A_e^2$  as determined by the nine-parameter fit to cross-section and lepton forward-backward asymmetry data.

ASYMMETRY (%)	STD. MODEL	$\sqrt{s}$ (GeV)	DOCUMENT ID	TECN
1.45±0.25 OUR FIT				
$0.89 \pm 0.44$	1.57	91.2	<sup>177</sup> ABBIENDI	01A OPAL
$1.71 \pm 0.49$	1.57	91.2	ABREU	00F DLPH
$1.06 \pm 0.58$	1.57	91.2	ACCIARRI	00C L3
$1.88 \pm 0.34$	1.57	91.2	<sup>178</sup> BARATE	00C ALEP
$\bullet \bullet \bullet$ We do not use the foll	owing data fo	or averages,	fits, limits, etc. $\bullet$	• •
$2.5 \pm 0.9$	1.57	91.2	ABREU	94 DLPH
$1.04 \pm 0.92$	1.57	91.2	ACCIARRI	94 L3
$0.62 \pm 0.80$	1.57	91.2	AKERS	94 OPAL
$1.85 \pm 0.66$	1.57	91.2	BUSKULIC	94 ALEP
177				

<sup>177</sup> ABBIENDI 01A error includes approximately 0.38 due to statistics, 0.16 due to event selection systematics, and 0.18 due to the theoretical uncertainty in *t*-channel prediction.
<sup>178</sup> BARATE 00C error includes approximately 0.31 due to statistics, 0.06 due to experimental systematics, and 0.13 due to the theoretical uncertainty in *t*-channel prediction.

## – $A^{(0,\mu)}_{FB}$ CHARGE ASYMMETRY IN $e^+e^- o \mu^+\mu^-$ ----

OUR FIT is obtained using the fit procedure and correlations as determined by the LEP Electroweak Working Group (see the "Note on the Z boson"). For the Z peak, we report the pole asymmetry defined by  $(3/4)A_eA_\mu$  as determined by the nine-parameter fit to cross-section and lepton forward-backward asymmetry data.

ASYMMETRY (%)	STD. MODEL	$\sqrt{s}$ (GeV)	DOCUMENT ID	TECN
1.69 ± 0.13 OUR FIT				
$1.59\pm$ 0.23	1.57	91.2	<sup>179</sup> ABBIENDI	01A OPAL
$1.65\pm$ 0.25	1.57	91.2	ABREU	00F DLPH
$1.88\pm$ 0.33	1.57	91.2	ACCIARRI	00C L3
$1.71\pm$ 0.24	1.57	91.2	<sup>180</sup> BARATE	00C ALEP
HTTP://PDG.LBL.GOV		Page 57	Created:	6/2/2003 17:56

• • • We do not use the following data for averages, fits, limits, etc. • • •

• • • vve do not use the follow	ving data for	averages,			•	
9 ±30	-1.3	20	181	ABREU	95M	DLPH
$7 \pm 26$	-8.3	40	181	ABREU	95M	DLPH
$-11 \pm 33$	-24.1	57	181	ABREU	95M	DLPH
$-62 \pm 17$	-44.6	69	181	ABREU	95M	DLPH
$-56$ $\pm 10$	-63.5	79	181	ABREU	95M	DLPH
$-13$ $\pm$ 5	-34.4	87.5	181	ABREU	95M	DLPH
$1.4~\pm~0.5$	1.57	91.2		ABREU	94	DLPH
$1.79\pm$ 0.61	1.57	91.2		ACCIARRI	94	L3
$0.99\pm$ 0.42	1.57	91.2		AKERS	94	OPAL
$1.46\pm$ 0.48	1.57	91.2		BUSKULIC	94	ALEP
$-29.0 \ + \ 5.0 \ \pm 0.5$	-32.1	56.9	182	ABE	901	VNS
$-$ 9.9 $\pm$ 1.5 $\pm$ 0.5	-9.2	35		HEGNER	90	JADE
$0.05\pm$ 0.22	0.026	91.14	183	ABRAMS	<b>89</b> D	MRK2
$-43.4 \pm 17.0$	-24.9	52.0	184	BACALA	89	AMY
$-11.0 \pm 16.5$	-29.4	55.0	184	BACALA	89	AMY
$-30.0 \pm 12.4$	-31.2	56.0	184	BACALA	89	AMY
$-46.2 \pm 14.9$	-33.0	57.0	184	BACALA	89	AMY
$-29 \pm 13$	-25.9	53.3		ADACHI	88C	TOPZ
$+$ 5.3 $\pm$ 5.0 $\pm$ 0.5	-1.2	14.0		ADEVA	88	MRKJ
$-10.4~\pm~1.3~\pm0.5$	-8.6	34.8		ADEVA	88	MRKJ
$-12.3~\pm~5.3~\pm0.5$	-10.7	38.3		ADEVA	88	MRKJ
$-15.6~\pm~3.0~\pm0.5$	-14.9	43.8		ADEVA	88	-
$-$ 1.0 $\pm$ 6.0	-1.2	13.9		BRAUNSCH	<b>88</b> D	TASS
$-$ 9.1 $\pm$ 2.3 $\pm$ 0.5	-8.6	34.5		BRAUNSCH	<b>88</b> D	TASS
$-10.6 \ + \ 2.2 \ \pm 0.5$	-8.9	35.0		BRAUNSCH	<b>88</b> D	TASS
$-17.6 \ + \ 4.4 \ \pm 0.5$	-15.2	43.6		BRAUNSCH	<b>88</b> D	TASS
$-$ 4.8 $\pm$ 6.5 $\pm 1.0$	-11.5	39		BEHREND	87C	CELL
$-18.8 ~\pm~ 4.5 ~\pm 1.0$	-15.5	44		BEHREND	87C	CELL
$+$ 2.7 $\pm$ 4.9	-1.2	13.9		BARTEL	86C	JADE
$-11.1~\pm~1.8~\pm1.0$	-8.6	34.4		BARTEL	86C	JADE
$-17.3$ $\pm$ 4.8 $\pm1.0$	-13.7	41.5		BARTEL	86C	JADE
$-22.8~\pm~5.1~\pm1.0$	-16.6	44.8		BARTEL	86C	JADE
$-$ 6.3 $\pm$ 0.8 $\pm$ 0.2	-6.3	29		ASH	85	MAC
$-$ 4.9 $\pm$ 1.5 $\pm$ 0.5	-5.9	29		DERRICK	85	HRS
$-$ 7.1 $\pm$ 1.7	-5.7	29		LEVI	83	MRK2
$-16.1~\pm~3.2$	-9.2	34.2		BRANDELIK	82C	TASS

<sup>179</sup> ABBIENDI 01A error is almost entirely on account of statistics. <sup>180</sup> BARATE 00C error is almost entirely on account of statistics.

<sup>181</sup>ABREU 95M perform this measurement using radiative muon-pair events associated with high-energy isolated photons. 182 ABE 901 measurements in the range  $50 \le \sqrt{s} \le 60.8 \text{ GeV}$ .

<sup>183</sup>ABRAMS 89D asymmetry includes both 9  $\mu^+\mu^-$  and 15  $\tau^+\tau^-$  events.

<sup>184</sup> BACALA 89 systematic error is about 5%.

HTTP://PDG.LBL.GOV Page 58 Created: 6/2/2003 17:56

-  $A_{FB}^{(0,\tau)}$  CHARGE ASYMMETRY IN  $e^+e^- \rightarrow \tau^+\tau^-$  -------

OUR FIT is obtained using the fit procedure and correlations as determined by the LEP Electroweak Working Group (see the "Note on the Z boson"). For the Z peak, we report the pole asymmetry defined by  $(3/4)A_eA_{\tau}$  as determined by the nine-parameter fit to cross-section and lepton forward-backward asymmetry data.

ASYMMETRY (%) 1.88± 0.17 OUR FIT	STD. MODEL	$\sqrt{s}$ (GeV)		DOCUMENT ID		TECN
$\begin{array}{rrrr} 1.45 \pm & 0.30 \\ 2.41 \pm & 0.37 \\ 2.60 \pm & 0.47 \\ 1.70 \pm & 0.28 \end{array}$	1.57 1.57 1.57 1.57	91.2 91.2 91.2 91.2	186	ABBIENDI ABREU ACCIARRI BARATE	00F 00C 00C	OPAL DLPH L3 ALEP
• • We do not use the follow $2.2 \pm 0.7$ $2.65\pm 0.88$ $2.05\pm 0.52$ $1.97\pm 0.56$	ving data for 1.57 1.57 1.57 1.57	averages, 91.2 91.2 91.2 91.2 91.2	, fits	, limits, etc. • • ABREU ACCIARRI AKERS BUSKULIC	94 94 94 94 94	DLPH L3 OPAL ALEP
$\begin{array}{rrrrrrrrrrrrrrrrrrrrrrrrrrrrrrrrrrrr$	-32.1 -9.2 -24.9 -29.4 -31.2 -33.0 -25.9 -8.5 -15.4 8.8	56.9 35 52.0 55.0 56.0 57.0 53.3 34.7 43.8 34.6	188 188 188	ABE HEGNER	90 89 89 89 88C 88 88 88 85F	VNS JADE AMY AMY AMY AMY TOPZ MRKJ MRKJ JADE
$\begin{array}{rrrrrrrrrrrrrrrrrrrrrrrrrrrrrrrrrrrr$	14.8 - 0.063 0.057 - 9.2 - 9.1	43.0 29.0 29 34.2 34.2		BARTEL FERNANDEZ LEVI BEHREND BRANDELIK	85 83 82	JADE MAC MRK2 CELL TASS

<sup>185</sup> ABBIENDI 01A error includes approximately 0.26 due to statistics and 0.14 due to event selection systematics.

<sup>186</sup> BARATE 00C error includes approximately 0.26 due to statistics and 0.11 due to experimental systematics.

<sup>187</sup>ABE 901 measurements in the range 50  $\leq \sqrt{s} \leq$  60.8 GeV.

<sup>188</sup> BACALA 89 systematic error is about 5%.

# — $A_{FB}^{(0,\ell)}$ CHARGE ASYMMETRY IN $e^+e^- \rightarrow \ell^+\ell^-$ —

For the Z peak, we report the pole asymmetry defined by  $(3/4)A_\ell^2$  as determined by the five-parameter fit to cross-section and lepton forwardbackward asymmetry data assuming lepton universality. For details see the "Note on the Z boson."

ASYMMETRY (%)	STD. MODEL	$\frac{\sqrt{s}}{(\text{GeV})}$	DOCUMENT ID	TECN
$1.71\pm0.10$ OUR FIT				
$1.45 \pm 0.17$	1.57	91.2 1	<sup>L89</sup> ABBIENDI	01A OPAL
$1.87 \pm 0.19$	1.57	91.2	ABREU	00F DLPH
$1.92 \pm 0.24$	1.57	91.2	ACCIARRI	00C L3
$1.73 \pm 0.16$	1.57	91.2 1	<sup>L90</sup> BARATE	00C ALEP
$\bullet \bullet \bullet$ We do not use the follo	wing data for	<sup>r</sup> averages, f	fits, limits, etc. •	• •
$1.77 \pm 0.37$	1.57	91.2	ABREU	94 DLPH
$1.84 \pm 0.45$	1.57	91.2	ACCIARRI	94 L3
$1.28 \pm 0.30$	1.57	91.2	AKERS	94 OPAL
$1.71 \pm 0.33$	1.57	91.2	BUSKULIC	94 ALEP

<sup>189</sup>ABBIENDI 01A error includes approximately 0.15 due to statistics, 0.06 due to event selection systematics, and 0.03 due to the theoretical uncertainty in *t*-channel prediction.  $^{190}$  BARATE 00C error includes approximately 0.15 due to statistics, 0.04 due to experimental systematics, and 0.02 due to the theoretical uncertainty in *t*-channel prediction.

systematics,	and	0.02	due	to	the	theoretical	uncertainty	ın	<i>t</i> -channel	prediction
							5			•

$ A_{FB}^{(0,u)} \text{ CHARGE ASYMMETRY IN } e^+ e^- \rightarrow u \overline{u}$									
ASYMMETRY (%)	STD. MODEL	$\sqrt{s}$ (GeV)	DOCUMENT ID	TECN					
4.0±6.7±2.8	7.2	91.2	<sup>191</sup> ACKERSTAFF 97	T OPAL					

 $^{191}$ ACKERSTAFF 97T measure the forward-backward asymmetry of various fast hadrons made of light quarks. Then using SU(2) isospin symmetry and flavor independence for down and strange quarks authors solve for the different quark types.

## $- A_{FB}^{(0,s)} \text{ CHARGE ASYMMETRY IN } e^+ e^- \rightarrow s\overline{s}$

The s-quark asymmetry is derived from measurements of the forwardbackward asymmetry of fast hadrons containing an *s* quark.

ASYMMETRY (%)	STD. MODEL	$\sqrt{s}$ (GeV)	DOCUMENT ID	TECN
9.8 $\pm$ 1.1 OUR AVERAGE				
$10.08\!\pm\!1.13\!\pm\!0.40$	10.1	91.2		00b DLPH
$6.8\ \pm 3.5\ \pm 1.1$	10.1	91.2	<sup>193</sup> ACKERSTAFF	97⊤ OPAL
$\bullet \bullet \bullet$ We do not use the follow	ving data for	averages,	fits, limits, etc. • •	•
$13.1 \pm 3.5 \pm 1.3$	10.1	91.2	<sup>194</sup> ABREU	95G DLPH

HTTP://PDG.LBL.GOV

*(***-** )

- <sup>192</sup> ABREU 00B tag the presence of an *s* quark requiring a high-momentum-identified charged kaon. The *s*-quark pole asymmetry is extracted from the charged-kaon asymmetry taking the expected *d* and *u*-quark asymmetries from the Standard Model and using the measured values for the *c* and *b*-quark asymmetries.
- <sup>193</sup> ACKERSTAFF 97T measure the forward-backward asymmetry of various fast hadrons made of light quarks. Then using SU(2) isospin symmetry and flavor independence for down and strange quarks authors solve for the different quark types. The value reported here corresponds then to the forward-backward asymmetry for "down-type" quarks.
- <sup>194</sup> ABREU 95G require the presence of a high-momentum charged kaon or  $\Lambda^0$  to tag the *s* quark. An unresolved *s* and *d*-quark asymmetry of  $(11.2 \pm 3.1 \pm 5.4)\%$  is obtained by tagging the presence of a high-energy neutron or neutral kaon in the hadron calorimeter. Superseded by ABREU 00B.

## — $A_{FB}^{(0,c)}$ CHARGE ASYMMETRY IN $e^+e^- \rightarrow c\overline{c}$ ———

OUR FIT, which is obtained by a simultaneous fit to several *c*- and *b*quark measurements as explained in the "Note on the *Z* boson," refers to the **Z pole** asymmetry. The experimental values, on the other hand, correspond to the measurements carried out at the respective energies. As a cross check we have also performed a weighted average of the "near peak" measurements taking into account the various common systematic errors. Applying to this combined "peak" measurement QED and energydependence corrections, our weighted average gives a pole asymmetry of  $(7.16 \pm 0.45)$ %, the Standard Model prediction being 7.25%.

ASYMMETRY (%)	STD. MODEL	$\sqrt{s}$ (GeV)	DOCUMENT ID	TECN
7.16 $\pm$ 0.36 OUR FIT 6.45 $\pm$ 0.57 $\pm$ 0.37 6.59 $\pm$ 0.94 $\pm$ 0.35 6.3 $\pm$ 0.9 $\pm$ 0.3 6.3 $\pm$ 1.2 $\pm$ 0.6 6.00 $\pm$ 0.67 $\pm$ 0.52 8.3 $\pm$ 2.2 $\pm$ 1.6 8.3 $\pm$ 3.8 $\pm$ 2.7	6.10 6.2 6.1 6.1 6.2 6.4 6.2	91.21 91.235 91.22 91.22 91.24 91.27 91.24	<ul> <li>195 HEISTER</li> <li>196 ABREU</li> <li>197 BARATE</li> <li>198 ALEXANDER</li> <li>199 ALEXANDER</li> <li>200 ABREU</li> <li>201 ADRIANI</li> </ul>	02H ALEP 99Y DLPH 980 ALEP 97C OPAL 96 OPAL 95K DLPH 92D L3
• • • We do not use the follow $-12.4 \pm 15.9 \pm 2.0$ $-2.3 \pm 2.6 \pm 0.2$ $-0.3 \pm 8.3 \pm 0.6$ $10.6 \pm 7.7 \pm 0.7$ $11.9 \pm 2.1 \pm 0.6$ $12.1 \pm 11.0 \pm 1.0$ $-4.96 \pm 3.68 \pm 0.53$ $11.80 \pm 3.18 \pm 0.62$ $-1.0 \pm 4.3 \pm 1.0$ $11.0 \pm 3.3 \pm 0.8$ $3.9 \pm 5.1 \pm 0.9$ $15.8 \pm 4.1 \pm 1.1$ $-7.5 \pm 3.4 \pm 0.6$	ving data for -9.6 -3.8 0.9 9.6 12.2 14.2 -3.5 12.3 -3.9 12.3 -3.9 12.3 -3.4 12.4 -3.0	averages, 88.38 90.21 92.05 92.94 93.90 89.434 92.990 89.37 92.96 89.45 93.00 89.52	fits, limits, etc. • • 195 HEISTER 195 HEISTER 195 HEISTER 195 HEISTER 195 HEISTER 195 HEISTER 196 ABREU 196 ABREU 197 BARATE 197 BARATE 198 ALEXANDER 198 ALEXANDER 199 ALEXANDER	02H       ALEP         99Y       DLPH         99Y       DLPH         980       ALEP         980       ALEP         97C       OPAL         97C       OPAL         96       OPAL
$\begin{array}{rrrrrrrrrrrrrrrrrrrrrrrrrrrrrrrrrrrr$	12.2 	92.94 35	<sup>199</sup> ALEXANDER BEHREND	96 OPAL 90D CELL

$7.7\ \pm 13.4\ \pm 5.0$	-22.1	43	BEHREND 90D (	CELL
$-12.8~\pm~4.4~\pm4.1$	-13.6	35	ELSEN 90	JADE
$-10.9 \ \pm 12.9 \ \pm 4.6$	-23.2	44	ELSEN 90	JADE
$-14.9~\pm~6.7$	-13.3	35	OULD-SAADA 89	JADE

<sup>195</sup> HEISTER 02H measure simultaneously b and c quark forward-backward asymmetries using their semileptonic decays to tag the quark charge. The flavor separation is obtained with a discriminating multivariate analysis.

<sup>196</sup>ABREU 99Y tag  $Z \rightarrow b\overline{b}$  and  $Z \rightarrow c\overline{c}$  events by an exclusive reconstruction of several D meson decay modes ( $D^{*+}$ ,  $D^0$ , and  $D^+$  with their charge-conjugate states).

<sup>197</sup> BARATE 980 tag  $Z \rightarrow c\overline{c}$  events requiring the presence of high-momentum reconstructed  $D^{*+}$ ,  $D^+$ , or  $D^0$  mesons.

<sup>198</sup>ALEXANDER 97C identify the *b* and *c* events using a  $D/D^*$  tag.

<sup>199</sup> ALEXANDER 96 tag heavy flavors using one or two identified leptons. This allows the simultaneous fitting of the *b* and *c* quark forward-backward asymmetries as well as the average  $B^0-\overline{B}^0$  mixing.

 $^{200}$  ABREU 95K identify c and b quarks using both electron and muon semileptonic decays.  $^{201}$  ADRIANI 92D use both electron and muon semileptonic decays.

## $----- A^{(0,b)}_{FB} \text{ CHARGE ASYMMETRY IN } e^+ e^- \rightarrow b\overline{b} -----$

OUR FIT, which is obtained by a simultaneous fit to several *c*- and *b*quark measurements as explained in the "Note on the *Z* boson," refers to the **Z** pole asymmetry. The experimental values, on the other hand, correspond to the measurements carried out at the respective energies. As a cross check we have also performed a weighted average of the "near peak" measurements taking into account the various common systematic errors. Applying to this combined "peak" measurement QED and energydependence corrections, our weighted average gives a pole asymmetry of  $(10.10 \pm 0.18)$ %, the Standard Model prediction being 10.15%. For the jet-charge measurements (where the QCD effects are included since they represent an inherent part of the analysis), we use the corrections given by the authors.

ASYMMETRY (%)	STD. MODEL	$\sqrt{s}$ (GeV)	DOCUMENT ID	TECN
9.99 $\pm$ 0.18 OUR FIT				
$9.77 \pm \ 0.36 \pm \ 0.18$	9.69	91.26	<sup>202</sup> ABBIENDI	021 OPAL
$9.52\pm~0.41\pm~0.17$	9.59	91.21	<sup>203</sup> HEISTER	02H ALEP
$10.00 \pm \ 0.27 \pm \ 0.11$	9.63	91.232	<sup>204</sup> HEISTER	01D ALEP
$9.82\pm~0.47\pm~0.16$	9.69	91.26	<sup>205</sup> ABREU	99м DLPH
$7.62 \pm \ 1.94 \pm \ 0.85$	9.64	91.235	<sup>206</sup> ABREU	99Y DLPH
$9.60\pm~0.66\pm~0.33$	9.69	91.26	<sup>207</sup> ACCIARRI	99d L3
$9.31 \pm \ 1.01 \pm \ 0.55$	9.65	91.24	<sup>208</sup> ACCIARRI	98∪ L3
9.4 $\pm$ 2.7 $\pm$ 2.2	9.61	91.22	<sup>209</sup> ALEXANDER	97c OPAL
$9.06\pm~0.51\pm~0.23$	9.65	91.24	<sup>210</sup> ALEXANDER	96 OPAL
10.4 $\pm$ 1.3 $\pm$ 0.5	9.70	91.27	<sup>211</sup> ABREU	95k DLPH

HTTP://PDG.LBL.GOV

• • • We do not use the following data for averages, fits, limits, etc. • • •

	ving uata ioi	averages,		•
$5.82 \pm \ 1.53 \pm \ 0.12$	5.9	89.50	<sup>202</sup> ABBIENDI	021 OPAL
$12.21 \pm \ 1.23 \pm \ 0.25$	12.0	92.91	<sup>202</sup> ABBIENDI	021 OPAL
$-13.1 \ \pm 13.5 \ \pm \ 1.0$	3.2	88.38	<sup>203</sup> HEISTER	02H ALEP
5.5 $\pm$ 1.9 $\pm$ 0.1	5.6	89.38	<sup>203</sup> HEISTER	02H ALEP
$-$ 0.4 $\pm$ 6.7 $\pm$ 0.8	7.5	90.21	<sup>203</sup> HEISTER	02H ALEP
11.1 $\pm$ 6.4 $\pm$ 0.5	11.0	92.05	<sup>203</sup> HEISTER	02H ALEP
10.4 $\pm$ 1.5 $\pm$ 0.3	12.0	92.94	<sup>203</sup> HEISTER	02H ALEP
13.8 $\pm$ 9.3 $\pm$ 1.1	12.9	93.90	<sup>203</sup> HEISTER	02H ALEP
$4.36 \pm \ 1.19 \pm \ 0.11$	5.8	89.472	<sup>204</sup> HEISTER	01D ALEP
$11.72\pm~0.97\pm~0.11$	12.0	92.950	<sup>204</sup> HEISTER	01D ALEP
$6.8~\pm~1.8~\pm~0.13$	6.0	89.55	<sup>205</sup> ABREU	99м DLPH
$12.3~\pm~1.6~\pm~0.27$	12.0	92.94	<sup>205</sup> ABREU	99м DLPH
$5.67 \pm \ 7.56 \pm \ 1.17$	5.7	89.434	<sup>206</sup> ABREU	99Y DLPH
$8.82\pm~6.33\pm~1.22$	12.1	92.990	<sup>206</sup> ABREU	99Y DLPH
$6.11\pm~2.93\pm~0.43$	5.9	89.50	<sup>207</sup> ACCIARRI	99d L3
$13.71\pm~2.40\pm~0.44$	12.2	93.10	<sup>207</sup> ACCIARRI	99d L3
$4.95\pm~5.23\pm~0.40$	5.8	89.45	<sup>208</sup> ACCIARRI	98∪ L3
$11.37 \pm \ 3.99 \pm \ 0.65$	12.1	92.99	<sup>208</sup> ACCIARRI	98∪ L3
$-$ 8.6 $\pm 10.8$ $\pm$ 2.9	5.8	89.45	<sup>209</sup> ALEXANDER	97c OPAL
$-$ 2.1 $\pm$ 9.0 $\pm$ 2.6	12.1	93.00	<sup>209</sup> ALEXANDER	97c OPAL
5.5 $\pm$ 2.4 $\pm$ 0.3	5.9	89.52	<sup>210</sup> ALEXANDER	96 OPAL
11.7 $\pm$ 2.0 $\pm$ 0.3	12.0	92.94	<sup>210</sup> ALEXANDER	96 OPAL
$-71$ $\pm 34$ $\begin{array}{c}+7\\-8\end{array}$	-58	58.3	SHIMONAKA	91 TOPZ
$-22.2~\pm~7.7~\pm~3.5$	-26.0	35	BEHREND	90D CELL
$-49.1 \ \pm 16.0 \ \pm \ 5.0$	- 39.7	43	BEHREND	90D CELL
$-28 \pm 11$	-23	35	BRAUNSCH	90 TASS
$-16.6$ $\pm$ 7.7 $\pm$ 4.8	-24.3	35	ELSEN	90 JADE
$-33.6 \pm 22.2 \pm 5.2$	-39.9	44	ELSEN	90 JADE
$3.4~\pm~7.0~\pm~3.5$	-16.0	29.0	BAND	89 MAC
$-72$ $\pm 28$ $\pm 13$	-56	55.2	SAGAWA	89 AMY

<sup>202</sup> ABBIENDI 02I tag  $Z^0 \rightarrow b\overline{b}$  decays using a combination of secondary vertex and lepton tags. The sign of the *b*-quark charge is determined using an inclusive tag based on jet, vertex, and kaon charges.

 $^{203}$  HEISTER 02H measure simultaneously *b* and *c* quark forward-backward asymmetries using their semileptonic decays to tag the quark charge. The flavor separation is obtained with a discriminating multivariate analysis.

<sup>204</sup> HEISTER 01D tag  $Z \rightarrow b\overline{b}$  events using the impact parameters of charged tracks complemented with information from displaced vertices, event shape variables, and lepton identification. The *b*-quark direction and charge is determined using the hemisphere charge method along with information from fast kaon tagging and charge estimators of primary and secondary vertices. The change in the quoted value due to variation of  $A_{FR}^c$ 

and  $R_b$  is given as +0.103 ( $A_{FB}^c$  - 0.0651) -0.440 ( $R_b$  - 0.21585).

- <sup>205</sup> ABREU 99M tag  $Z \rightarrow b\overline{b}$  events using lifetime and vertex charge. The original quark charge is obtained from the charge flow, the difference between the forward and backward hemisphere charges.
- <sup>206</sup> ABREU 99Y tag  $Z \rightarrow b\overline{b}$  and  $Z \rightarrow c\overline{c}$  events by an exclusive reconstruction of several D meson decay modes ( $D^{*+}$ ,  $D^0$ , and  $D^+$  with their charge-conjugate states).
- <sup>207</sup> ACCIARRI 99D tag  $Z \rightarrow b\overline{b}$  events using high p and p<sub>T</sub> leptons. The analysis determines simultaneously a mixing parameter  $\chi_b = 0.1192 \pm 0.0068 \pm 0.0051$  which is used to correct the observed asymmetry.

<sup>208</sup> ACCIARRI 98U tag  $Z \rightarrow b\overline{b}$  events using lifetime and measure the jet charge using the hemisphere charge.

<sup>209</sup>ALEXANDER 97C identify the *b* and *c* events using a  $D/D^*$  tag.

- <sup>210</sup> ALEXANDER 96 tag heavy flavors using one or two identified leptons. This allows the simultaneous fitting of the *b* and *c* quark forward-backward asymmetries as well as the average  $B^0-\overline{B}^0$  mixing.
- <sup>211</sup> ABREU 95K identify c and b quarks using both electron and muon semileptonic decays. The systematic error includes an uncertainty of  $\pm 0.3$  due to the mixing correction ( $\chi = 0.115 \pm 0.011$ ).

## CHARGE ASYMMETRY IN $e^+e^- \rightarrow q\overline{q}$

Summed over five lighter flavors.

Experimental and Standard Model values are somewhat event-selection dependent. Standard Model expectations contain some assumptions on  $B^0-\overline{B}^0$  mixing and on other electroweak parameters.

ASYMMETRY (%)	STD. MODEL	$\sqrt{s}$ (GeV)		DOCUMENT ID		TECN
$\bullet \bullet \bullet$ We do not use the follow	ving data for	averages,	fits	, limits, etc. • •	•	
$- 0.76 \!\pm\! 0.12 \!\pm\! 0.15$				ABREU	921	DLPH
$4.0 \pm 0.4 \pm 0.63$	4.0	91.3	213	ACTON	92L	OPAL
$9.1 \ \pm 1.4 \ \pm 1.6$	9.0	57.9		ADACHI	91	TOPZ
$- 0.84 \!\pm\! 0.15 \!\pm\! 0.04$		91		DECAMP	<b>91</b> B	ALEP
$8.3\ \pm 2.9\ \pm 1.9$	8.7	56.6		STUART	90	AMY
$11.4 \ \pm 2.2 \ \pm 2.1$	8.7	57.6		ABE	89L	VNS
$6.0 \pm 1.3$	5.0	34.8		GREENSHAW	89	JADE
8.2 ±2.9	8.5	43.6		GREENSHAW	89	JADE

 $^{212}$  ABREU 92I has 0.14 systematic error due to uncertainty of quark fragmentation.

<sup>213</sup> ACTON 92L use the weight function method on 259k selected  $Z \rightarrow$  hadrons events. The systematic error includes a contribution of 0.2 due to  $B^0-\overline{B}^0$  mixing effect, 0.4 due to Monte Carlo (MC) fragmentation uncertainties and 0.3 due to MC statistics. ACTON 92L derive a value of  $\sin^2 \theta_W^{\text{eff}}$  to be 0.2321  $\pm$  0.0017  $\pm$  0.0028.

## CHARGE ASYMMETRY IN $p \overline{p} \rightarrow Z \rightarrow e^+ e^-$

ASYMMETRY (%)	STD. MODEL	$\sqrt{s}$ (GeV)	DOCUMENT ID	TECN
$\bullet$ $\bullet$ We do not use the follow	ving data for	r averages, fit	s, limits, etc. •	• •
$5.2 {\pm} 5.9 {\pm} 0.4$		91	ABE	91e CDF

## ANOMALOUS $ZZ\gamma$ , $Z\gamma\gamma$ , AND ZZV COUPLINGS

Revised February 2002 by C. Caso (University of Genova) and A. Gurtu (Tata Institute).

In the reaction  $e^+e^- \to Z\gamma$ , deviations from the Standard Model for the  $Z\gamma\gamma^*$  and  $Z\gamma Z^*$  couplings may be described in terms of 8 parameters,  $h_i^V$   $(i = 1, 4; V = \gamma, Z)$  [1]. The parameters  $h_i^{\gamma}$  describe the  $Z\gamma\gamma^*$  couplings and the parameters  $h_i^Z$ the  $Z\gamma Z^*$  couplings. In this formalism  $h_1^V$  and  $h_2^V$  lead to CPviolating and  $h_3^V$  and  $h_4^V$  to CP-conserving effects. All these anomalous contributions to the cross section increase rapidly with center-of-mass energy. In order to ensure unitarity, these parameters are usually described by a form-factor representation,  $h_i^V(s) = h_{io}^V/(1 + s/\Lambda^2)^n$ , where  $\Lambda$  is the energy scale for the manifestation of a new phenomenon and n is a sufficiently large power. By convention one uses n = 3 for  $h_{1,3}^V$  and n = 4for  $h_{2,4}^V$ . Usually limits on  $h_i^V$ 's are put assuming some value of  $\Lambda$  (sometimes  $\infty$ ).

Above the  $e^+e^- \rightarrow ZZ$  threshold, deviations from the Standard Model for the  $ZZ\gamma^*$  and  $ZZZ^*$  couplings may be described by means of four anomalous couplings  $f_i^V$   $(i = 4, 5; V = \gamma, Z)$  [2]. As above, the parameters  $f_i^{\gamma}$  describe the  $Z\gamma\gamma^*$  couplings and the parameters  $f_i^Z$  the  $ZZZ^*$  couplings. The anomalous couplings  $f_5^V$  lead to violation of C and P symmetries while  $f_4^V$  introduces CP violation.

All these couplings  $h_i^V$  and  $f_i^V$  are zero at tree level in the Standard Model.

## References

- 1. U. Baur and E.L. Berger Phys. Rev. **D47**, 4889 (1993).
- 2. K. Hagiwara *et al.*, Nucl. Phys. **B282**, 253 (1987).

h<sup>V</sup>

Combining the LEP results properly taking into account the correlations the following 95% CL limits are derived:

(see http://lepewwg.web.cern.ch/LEPEWWG/lepww/tgc/summer02/gc\_main.ps)

$-0.13 < h_1^Z < +0.13$ ,	$-0.078 < h_2^Z < +0.071,$
$-0.20 < h_{ar{3}}^{ar{Z}} < +0.07$ ,	$-0.05 \ < \ h_4^{ar{Z}} < +0.12$ ,
$-0.056 < h_1^\gamma < +0.055$ ,	$-0.045 < h_2^\gamma < +0.025$ ,
$-0.049 < h_3^{\gamma} < -0.008$ ,	$-0.002 < h_4^{\gamma} < +0.034.$

VALUE

DOCUMENT ID TECN

• • We do not use the following data for averages, fits, limits, etc. • • •

<sup>214</sup> ABBIENDI,G	00c OPAL
<sup>215</sup> ACCIARRI	000 L3
<sup>216</sup> ABBOTT	98M D0
<sup>217</sup> ABREU	98k DLPH

- <sup>214</sup> ABBIENDI,G 00C study  $e^+e^- \rightarrow Z\gamma$  events (with  $Z \rightarrow q\overline{q}$  and  $Z \rightarrow \nu\overline{\nu}$ ) at 189 GeV to obtain the central values (and 95% CL limits) of these couplings:  $h_1^Z = 0.000 \pm 0.100 \ (-0.190, 0.190), \ h_2^Z = 0.000 \pm 0.068 \ (-0.128, 0.128), \ h_3^Z = -0.074^{+0.102}_{-0.103} \ (-0.269, 0.119), \ h_4^Z = 0.046 \pm 0.068 \ (-0.084, 0.175), \ h_1^\gamma = 0.000 \pm 0.061 \ (-0.115, 0.115), \ h_2^\gamma = 0.000 \pm 0.041 \ (-0.077, 0.077), \ h_3^\gamma = -0.080^{+0.039}_{-0.041} \ (-0.164, -0.006), \ h_4^\gamma = 0.064^{+0.033}_{-0.030} \ (+0.007, +0.134).$  The results are derived assuming that only one coupling at a time is different from zero.
- <sup>215</sup> ACCIARRI 000 study 189 GeV  $e^+e^- \rightarrow q \overline{q} \gamma$  and  $e^+e^- \rightarrow \nu \overline{\nu} \gamma$  events to derive 95% CL limits on  $h_i^V$ . For deriving each limit the others are fixed at zero. They report: -0.26  $< h_1^Z < 0.09, -0.10 < h_2^Z < 0.16, -0.26 < h_3^Z < 0.21, -0.11 < h_4^Z < 0.19, -0.20 < h_1^{\gamma} < 0.08, -0.11 < h_2^{\gamma} < 0.11, -0.11 < h_3^{\gamma} < 0.03, -0.02 < h_4^{\gamma} < 0.10.$
- <sup>216</sup> ABBOTT 98M study  $p\overline{p} \rightarrow Z\gamma + X$ , with  $Z \rightarrow e^+e^-$ ,  $\mu^+\mu^-$ ,  $\overline{\nu}\nu$  at 1.8 TeV, to obtain 95% CL limits at  $\Lambda = 750 \text{ GeV}$ :  $|h_{30}^Z| < 0.36$ ,  $|h_{40}^Z| < 0.05$  (keeping  $|h_{30}^\gamma| < 0.37$ ,  $|h_{40}^\gamma| < 0.05$  (keeping  $h_i^Z = 0$ ). Limits on the *CP*-violating couplings are  $|h_{10}^Z| < 0.36$ ,  $|h_{20}^Z| < 0.05$  (keeping  $h_i^\gamma = 0$ ), and  $|h_{10}^\gamma| < 0.37$ ,  $|h_{20}^\gamma| < 0.05$  (keeping  $h_i^Z = 0$ ).
- <sup>217</sup> ABREU 98K determine a 95% CL upper limit on  $\sigma(e^+e^- \rightarrow \gamma + \text{invisible particles}) < 2.5 \text{ pb using 161 and 172 GeV data}$ . This is used to set 95% CL limits on  $|h_{30}^{\gamma}| < 0.8$  and  $|h_{30}^{Z}| < 1.3$ , derived at a scale  $\Lambda=1$  TeV and with n=3 in the form factor representation.

 $f_i^V$ 

Combining the LEP results properly taking into account the correlations the following 95% CL limits are derived:

(see http://lepewwg.web.cern.ch/LEPEWWG/lepww/tgc/summer02/gc\_main.ps)

$$\begin{array}{ll} -0.31 < f_4^Z < +0.28, & -0.36 < f_5^Z < +0.39, \\ -0.17 < f_4^\gamma < +0.19, & -0.36 < f_5^\gamma < +0.40. \end{array}$$

VALUE	DOCUMENT ID	TECN
$\bullet$ $\bullet$ $\bullet$ We do not use the follow	ving data for average	es, fits, limits, etc. • • •
	<sup>218</sup> ABBIENDI	00N OPAL
	<sup>219</sup> ACCIARRI	990 L3

<sup>218</sup> ABBIENDI 00N study ZZ production in  $e^+e^-$  collisions at 183 and 189 GeV to derive 95% CL limits on the real and imaginary parts of  $f_i^V$  varying each one separately, keeping all others fixed to their Standard Model values. They report: -2.1 <Re  $f_4^Z$  < 2.1, -2.1 <Im  $f_4^Z$  < 2.1, -6.2 <Re  $f_5^Z$  < 4.4, -6.4 <Im  $f_5^Z$  < 6.4, -1.2 <Re  $f_4^\gamma$  < 1.2, -1.2 <Im  $f_4^\gamma$  < 1.2, -3.9 <Re  $f_5^\gamma$  < 3.6, -3.8 <Im  $f_5^\gamma$  < 3.9.

<sup>219</sup> ACCIARRI 990 study ZZ production in  $e^+e^-$  collisions at 183 and 189 GeV to derive 95%CL limits on  $f_i^V$ . For deriving each limit the others are fixed at zero. They report: -1.9  $< f_4^Z < 1.9, -5.0 < f_5^Z < 4.5, -1.1 < f_4^\gamma < 1.2, -3.0 < f_5^\gamma < 2.9.$ 

## ANOMALOUS W/Z QUARTIC COUPLINGS

Revised February 2002 by C. Caso (University of Genova) and A. Gurtu (Tata Institute).

The Standard Model predictions for WWWW, WWZZ,  $WWZ\gamma$ ,  $WW\gamma\gamma$ , and  $ZZ\gamma\gamma$  couplings are small at LEP, but expected to become important at a TeV Linear Collider. Outside the Standard Model framework such possible couplings,  $a_0, a_c, a_n$ , are expressed in terms of the following dimension-6 operators [1,2];

$$L_{6}^{0} = -\frac{e^{2}}{16\Lambda^{2}} a_{0} F^{\mu\nu} F_{\mu\nu} \vec{W}^{\alpha} \cdot \vec{W}_{\alpha}$$
$$L_{6}^{c} = -\frac{e^{2}}{16\Lambda^{2}} a_{c} F^{\mu\alpha} F_{\mu\beta} \vec{W}^{\beta} \cdot \vec{W}_{\alpha}$$
$$L_{6}^{n} = -i \frac{e^{2}}{16\Lambda^{2}} a_{n} \epsilon_{ijk} W_{\mu\alpha}^{(i)} W_{\nu}^{(j)} W^{(k)\alpha} F^{\mu\nu}$$

where F, W are photon and W fields,  $L_6^0$  and  $L_6^c$  conserve C, Pseparately and generate anomalous  $W^+W^-\gamma\gamma$  and  $ZZ\gamma\gamma$  couplings,  $L_6^n$  violates CP and generates an anomalous  $W^+W^-Z\gamma$ coupling, and  $\Lambda$  is a scale for new physics. For the  $ZZ\gamma\gamma$ coupling the CP-violating term represented by  $L_6^n$  does not contribute. These couplings are assumed to be real and to vanish at tree level in the Standard Model.

Within the same framework as above, a more recent description of the quartic couplings [3] treats the anomalous parts

HTTP://PDG.LBL.GOV Page 67 Created: 6/2/2003 17:56

of the  $WW\gamma\gamma$  and  $ZZ\gamma\gamma$  couplings separately leading to two sets parameterized as  $a_0^V/\Lambda^2$  and  $a_c^V/\Lambda^2$ , where V = W or Z.

At LEP the processes studied in search of these quartic couplings are  $e^+e^- \to WW\gamma$ ,  $e^+e^- \to \gamma\gamma\nu\overline{\nu}$ , and  $e^+e^- \to Z\gamma\gamma$  and limits are set on the quantities  $a_0^W/\Lambda^2$ ,  $a_c^W/\Lambda^2$ ,  $a_n/\Lambda^2$ . The characteristics of the first process depend on all the three couplings whereas those of the latter two depend only on the two *CP*-conserving couplings. The sensitive measured variables are the cross sections for these processes as well as the energy and angular distributions of the photon and recoil mass to the photon pair.

Different Monte Carlo descriptions of these couplings, *e.g.*, Ref. 2 and Ref. 4, do not agree, in particular for the  $Z\gamma\gamma$  final state. Therefore, for the purpose of combining LEP results, only the measurements on  $WW\gamma$  and  $\gamma\gamma\nu\overline{\nu}$  final states are used and the 95% CL limits [5] are:

$$\begin{split} -0.018 &< a_0^W/\Lambda^2 < 0.018, \\ -0.033 &< a_c^W/\Lambda^2 < 0.047, \\ -0.17 &< a_n/\Lambda^2 < 0.15. \end{split}$$

## References

- G. Belanger and F. Boudjema, Nucl. Phys. **B288**, 201 (1992).
- J.W. Stirling and A. Werthenbach, Eur. Phys. J. C14, 103 (2000);
   J.W. Stirling and A. Werthenbach, Phys. Lett. B466, 369 (1999).
- 3. G. Belanger *et al.*, Eur. Phys. J. C13, 103 (2000).
- 4. G. Montagna *et al.*, Phys. Lett. **B515**, 197 (2001).
- 5. The LEP Collaborations: ALEPH, DELPHI, L3, OPAL, the LEP Electroweak Working Group, and the SLD Heavy Flavour Group: CERN-EP/2001-098 (2001).

 $a_0/\Lambda^2$ ,  $a_c/\Lambda^2$ 

Combining published and unpublished preliminary LEP results the following 95% CL intervals for the QGCs associated with the  $ZZ\gamma\gamma$  vertex are derived:

(see http://lepewwg.web.cern.ch/LEPEWWG/lepww/tgc/summer02/gc\_main.ps)

$$\begin{array}{l} -0.009 <\!\! a_0^Z/\Lambda^2 <\!\! +0.026 \\ -0.033 <\!\! a_c^Z/\Lambda^2 <\!\! +0.046 \end{array}$$

VALUE

DOCUMENT ID TECN

• • We do not use the following data for averages, fits, limits, etc. • • •

### <sup>220</sup> ACHARD 02G L3

<sup>220</sup> ACHARD 02G study  $e^+e^- \rightarrow Z\gamma\gamma \rightarrow q\bar{q}\gamma\gamma$  events using data at center-of-mass energies from 200 to 209 GeV. The photons are required to be isolated, each with energy >5 GeV and  $|\cos\theta| < 0.97$ , and the di-jet invariant mass to be compatible with that of the Z boson (74–111 GeV). Cuts on Z velocity ( $\beta < 0.73$ ) and on the energy of the most energetic photon reduce the backgrounds due to non-resonant production of the  $q\bar{q}\gamma\gamma$  state and due to ISR respectively, yielding a total of 40 candidate events of which 8.6 are expected to be due to background. The energy spectra of the least energetic photon are fitted for all ten center-of-mass energy values from 130 GeV to 209 GeV (as obtained adding to the present analysis 130–202 GeV data of ACCIARRI 01E, for a total of 137 events with an expected background of 34.1 events) to obtain the fitted values  $a_0/\Lambda^2 = 0.00 + 0.02 \text{ GeV}^{-2}$  and  $a_c/\Lambda^2 = 0.03 + 0.01 \text{ GeV}^{-2}$ , where the other parameter is kept fixed to its Standard Model value (0). A simultaneous fit to both parameters yields the 95% CL limits  $-0.02 \text{ GeV}^{-2} < a_0/\Lambda^2 < 0.03 \text{ GeV}^{-2}$  and  $-0.07 \text{ GeV}^{-2} < a_c/\Lambda^2 < 0.05 \text{ GeV}^{-2}$ .

#### Z REFERENCES

ABBIENDI ABE ACHARD HEISTER HEISTER ABIENDI ABBIENDI ABBIENDI ABBIENDI ABBIENDI ABE ACCIARRI HEISTER HEISTER ABBIENDI ABBIENDI ABBIENDI ABBIENDI,G ABE	02I 02G 02B 02C 02H 01A 01G 01K 01N 01O 01B 01C 01D 00N 00C 00B	PL B546 29 PRL 88 151801 PL B540 43 PL B526 34 PL B528 19 EPJ C24 177 EPJ C19 587 EPJ C18 447 PL B516 1 EPJ C20 445 EPJ C21 1 PRL 86 1162 PR D63 032005 PL B505 47 EPJ C20 401 EPJ C22 201 PL B476 256 EPJ C17 553 PRL 84 5945	<ul> <li>G. Abbiendi et al.</li> <li>K. Abe et al.</li> <li>P. Achard et al.</li> <li>A. Heister et al.</li> <li>A. Heister et al.</li> <li>A. Heister et al.</li> <li>G. Abbiendi et al.</li> <li>K. Abe et al.</li> <li>K. Abe et al.</li> <li>A. Heister et al.</li> <li>A. Heister et al.</li> <li>G. Abbiendi et al.</li> <li>A. Heister et al.</li> <li>G. Abbiendi et al.</li> <li>G. Abbiendi et al.</li> <li>G. Abbiendi et al.</li> <li>G. Abbiendi et al.</li> <li>K. Abe et al.</li> </ul>	(OPAL Collab.) (SLD Collab.) (L3 Collab.) (ALEPH Collab.) (ALEPH Collab.) (ALEPH Collab.) (OPAL Collab.) (OPAL Collab.) (OPAL Collab.) (OPAL Collab.) (OPAL Collab.) (OPAL Collab.) (SLD Collab.) (SLD Collab.) (ALEPH Collab.) (ALEPH Collab.) (OPAL Collab.) (OPAL Collab.) (CPAL Collab.) (OPAL Collab.) (OPAL Collab.) (OPAL Collab.)
ABREU	000	EPJ C12 225	P. Abreu <i>et al.</i>	(DELPHI Collab.)
ABREU	00B	EPJ C14 613	P. Abreu <i>et al.</i>	(DELPHI Collab.)
ABREU	00E	EPJ C14 585	P. Abreu <i>et al.</i>	(DELPHI Collab.)
ABREU	00F 00P	EPJ C16 371	P. Abreu <i>et al.</i>	(DELPHI Collab.)
ABREU ACCIARRI	00P 00	PL B475 429 EPJ C13 47	P. Abreu <i>et al.</i> M. Acciarri <i>et al.</i>	(DELPHI Collab.) (L3 Collab.)
ACCIARRI	00 00C	EPJ C13 47	M. Acciarri <i>et al.</i>	(L3 Collab.)
ACCIARRI	00C	PL B479 79	M. Acciarri <i>et al.</i>	(L3 Collab.)
ACCIARRI	000	PL B489 55	M. Acciarri <i>et al.</i>	(L3 Collab.)
ACCIARRI	00Q	PL B489 93	M. Acciarri <i>et al.</i>	(L3 Collab.)
BARATE	00B	EPJ C16 597	R. Barate <i>et al.</i>	(ALEPH Collab.)

HTTP://PDG.LBL.GOV

Page 69

Created: 6/2/2003 17:56

BARATE	00C	EPJ C14 1	R. Barate <i>et al.</i>	(ALEPH Collab.)
BARATE	000	EPJ C16 613	R. Barate <i>et al.</i>	(ALEPH Collab.)
ABBIENDI	99B	EPJ C8 217	G. Abbiendi <i>et al.</i>	· · · · · · · · · · · · · · · · · · ·
				(OPAL Collab.)
ABBIENDI	99I	PL B447 157	G. Abbiendi <i>et al.</i>	(OPAL Collab.)
ABE	99E	PR D59 052001	K. Abe <i>et al.</i>	(SLD Collab.)
ABE	99L	PRL 83 1902	K. Abe <i>et al.</i>	(SLD Collab.)
ABE	990	PRL 83 3384	K. Abe <i>et al.</i>	(SLD Collab.)
ABREU	99	EPJ C6 19	P. Abreu <i>et al.</i>	(DELPHI Collab.)
ABREU	99B	EPJ C10 415	P. Abreu <i>et al.</i>	(DELPHI Collab.)
ABREU	99J	PL B449 364	P. Abreu <i>et al.</i>	(DELPHI Collab.)
ABREU	99M		P. Abreu <i>et al.</i>	(DELPHI Collab.)
ABREU	99U	PL B462 425	P. Abreu <i>et al.</i>	(DELPHI Collab.)
ABREU	99Y	EPJ C10 219	P. Abreu <i>et al.</i>	(DELPHI Collab.)
ACCIARRI	99D	PL B448 152	M. Acciarri <i>et al.</i>	(L3 Collab.)
ACCIARRI	99F	PL B453 94	M. Acciarri <i>et al.</i>	(L3 Collab.)
ACCIARRI	990	PL B465 363	M. Acciarri <i>et al.</i>	(L3 Collab.)
ABBOTT		PR D57 R3817	3. Abbott <i>et al.</i>	(D0 Collab.)
ABE	98D	PRL 80 660	K. Abe <i>et al.</i>	(SLD_Collab.)
ABE	981	PRL 81 942	K. Abe <i>et al.</i>	(SLD Collab.)
ABREU	98K	PL B423 194	P. Abreu <i>et al.</i>	(DELPHI Collab.)
ABREU	98L	EPJ C5 585	P. Abreu <i>et al.</i>	(DELPHI Collab.)
ACCIARRI	98G	PL B431 199	M. Acciarri <i>et al.</i>	(L3 Collab.)
ACCIARRI	98H	PL B429 387	M. Acciarri <i>et al.</i>	(L3 Collab.)
ACCIARRI	98U	PL B439 225	M. Acciarri <i>et al.</i>	(L3 Collab.)
ACKERSTAFF		EPJ C5 411	K. Ackerstaff <i>et al.</i>	(OPAL Collab.)
ACKERSTAFF		EPJ C1 439	K. Ackerstaff <i>et al.</i>	(OPAL Collab.)
ACKERSTAFF	980	PL B420 157	K. Ackerstaff <i>et al.</i>	(OPAL Collab.)
ACKERSTAFF	98Q	EPJ C4 19	K. Ackerstaff <i>et al.</i>	(OPAL Collab.)
BARATE	980	PL B434 415	R. Barate <i>et al.</i>	(ALEPH Collab.)
BARATE	98T	EPJ C4 557	R. Barate <i>et al.</i>	(ALEPH Collab.)
BARATE	98V	EPJ C5 205	R. Barate <i>et al.</i>	(ALEPH Collab.)
ABE	97	PRL 78 17	K. Abe <i>et al.</i>	(SLD Collab.)
ABE	97N	PRL 79 804	K. Abe <i>et al.</i>	(SLD Collab.)
ABREU	97C	ZPHY C73 243	P. Abreu <i>et al.</i>	(DELPHI Collab.)
ABREU	97E	PL B398 207	P. Abreu <i>et al.</i>	(DELPHI Collab.)
ABREU	97G	PL B404 194	P. Abreu <i>et al.</i>	(DELPHI Collab.)
ACCIARRI	97D	PL B393 465	M. Acciarri <i>et al.</i>	(L3 Collab.)
ACCIARRI	97J	PL B407 351	M. Acciarri <i>et al.</i>	(L3 Collab.)
ACCIARRI	97L	PL B407 389	M. Acciarri <i>et al.</i>	(L3 Collab.)
ACCIARRI	97R	PL B413 167	M. Acciarri <i>et al.</i>	(L3 Collab.)
ACKERSTAFF	97C	PL B391 221	K. Ackerstaff <i>et al.</i>	(OPAL Collab.)
ACKERSTAFF	97K	ZPHY C74 1	<ol> <li>Ackerstaff et al.</li> <li>Ackerstaff et al.</li> </ol>	(OPAL Collab.)
ACKERSTAFF		ZPHY C74 413	K. Ackerstaff <i>et al.</i>	(OPAL Collab.)
ACKERSTAFF	97S 97T	PL B412 210 ZPHY C76 387	K. Ackerstaff <i>et al.</i>	(OPAL Collab.) (OPAL Collab.)
ACKERSTAFF	97 T 97W		K. Ackerstaff <i>et al.</i>	(OPAL Collab.)
ACKERSTAFF ALEXANDER	97 VV 97 C	ZPHY C73 379	G. Alexander <i>et al.</i>	(OPAL Collab.)
ALEXANDER	97C 97D	ZPHY C73 569	G. Alexander <i>et al.</i>	(OPAL Collab.)
ALEXANDER	97D 97E	ZPHY C73 587	G. Alexander <i>et al.</i>	(OPAL Collab.)
BARATE	97L 97D	PL B405 191	R. Barate <i>et al.</i>	(ALEPH Collab.)
BARATE	97E	PL B401 150	R. Barate <i>et al.</i>	(ALEPH Collab.)
BARATE	97F	PL B401 163	R. Barate <i>et al.</i>	(ALEPH Collab.)
BARATE	97H	PL B402 213	R. Barate <i>et al.</i>	(ALEPH Collab.)
BARATE	97J	ZPHY C74 451	R. Barate <i>et al.</i>	(ALEPH Collab.)
ABE	96E	PR D53 1023	K. Abe <i>et al.</i>	(SLD Collab.)
ABREU	96	ZPHY C70 531	P. Abreu <i>et al.</i>	(DELPHI Collab.)
ABREU	96R	ZPHY C72 31	P. Abreu <i>et al.</i>	(DELPHI Collab.)
ABREU	96S	PL B389 405	P. Abreu <i>et al.</i>	(DELPHI Collab.)
ABREU	96U	ZPHY C73 61	P. Abreu <i>et al.</i>	(DELPHI Collab.)
ACCIARRI	96	PL B371 126	л. Acciarri <i>et al.</i>	(L3 Collab.)
ADAM	96	ZPHY C69 561	V. Adam <i>et al.</i>	(DELPHI Collab.)
ADAM	96B	ZPHY C70 371	V. Adam <i>et al.</i>	(DELPHI Collab.)
ALEXANDER	96	ZPHY C70 357	G. Alexander <i>et al.</i>	(OPAL Collab.)
ALEXANDER	96B	ZPHY C70 197	G. Alexander <i>et al.</i>	(OPAL Collab.)
ALEXANDER	96F	PL B370 185	G. Alexander <i>et al.</i>	(OPAL Collab.)
ALEXANDER	96N	PL B384 343	G. Alexander <i>et al.</i>	(OPAL Collab.)
ALEXANDER	96R	ZPHY C72 1	G. Alexander <i>et al.</i>	(OPAL Collab.)
ALEXANDER	96U	ZPHY C72 365	G. Alexander <i>et al.</i>	(OPAL Collab.)
BUSKULIC	96D	ZPHY C69 393	D. Buskulic <i>et al.</i>	(ALEPH Collab.)
BUSKULIC	96H	ZPHY C69 379	D. Buskulic <i>et al.</i>	(ALEPH Collab.)
ABE	95J	PRL 74 2880	K. Abe <i>et al.</i>	(SLD Collab.)
				```

HTTP://PDG.LBL.GOV Page 70

Created: 6/2/2003 17:56

ABE,K	95	PRL 75 3609	K. Abe <i>et al.</i>	(SLD Collab.)
ABREU	95 95	ZPHY C65 709 erratum		(DELPHI Collab.)
ABREU	95D	ZPHY C66 323	P. Abreu <i>et al.</i>	(DELPHI Collab.)
ABREU	95G	ZPHY C67 1	P. Abreu <i>et al.</i>	(DELPHI Collab.)
ABREU	95U 95I	ZPHY C67 183	P. Abreu <i>et al.</i>	(DELPHI Collab.)
ABREU	95K	ZPHY C65 569	P. Abreu <i>et al.</i>	(DELPHI Collab.)
ABREU	95K 95L	ZPHY C65 587	P. Abreu <i>et al.</i>	(DELPHI Collab.)
ABREU	95L 95M	ZPHY C65 603	P. Abreu <i>et al.</i>	(DELPHI Collab.)
ABREU	950	ZPHY C67 543	P. Abreu <i>et al.</i>	(DELPHI Collab.)
ABREU	950 95R	ZPHY C68 353	P. Abreu <i>et al.</i>	(DELPHI Collab.)
ABREU		PL B361 207	P. Abreu <i>et al.</i>	(DELPHI Collab.)
ABREU	95X	ZPHY C69 1	P. Abreu <i>et al.</i>	(DELPHI Collab.)
ACCIARRI	95B	PL B345 589	M. Acciarri <i>et al.</i>	(L3 Collab.)
ACCIARRI	95C	PL B345 609	M. Acciarri <i>et al.</i>	(L3 Collab.)
ACCIARRI	95G	PL B353 136	M. Acciarri <i>et al.</i>	(L3 Collab.)
AKERS	95C	ZPHY C65 47	R. Akers <i>et al.</i>	(OPAL Collab.)
AKERS	95O	ZPHY C67 27	R. Akers <i>et al.</i>	(OPAL Collab.)
AKERS	95U	ZPHY C67 389	R. Akers <i>et al.</i>	(OPAL Collab.)
AKERS		ZPHY C67 555	R. Akers <i>et al.</i>	(OPAL Collab.)
AKERS	95X	ZPHY C68 1	R. Akers <i>et al.</i>	(OPAL Collab.)
AKERS	95Z	ZPHY C68 203	R. Akers <i>et al.</i>	(OPAL Collab.)
ALEXANDER	95D	PL B358 162	G. Alexander <i>et al.</i>	(OPAL Collab.)
BUSKULIC	95Q	ZPHY C69 183	D. Buskulic <i>et al.</i>	(ALEPH Collab.)
BUSKULIC	95R	ZPHY C69 105	D. Buskulic <i>et al.</i>	(ALEPH Collab.)
MIYABAYASHI		PL B347 171	K. Miyabayashi <i>et al.</i>	(TOPAZ Collab.)
ABE	94C	PRL 73 25	K. Abe <i>et al.</i>	(SLD Collab.)
ABREU	94C	NP B418 403	P. Abreu <i>et al.</i>	(DELPHI Collab.)
ABREU	94B	PL B327 386	P. Abreu <i>et al.</i>	(DELPHI Collab.)
ABREU	94P	PL B341 109	P. Abreu <i>et al.</i>	(DELPHI Collab.)
ACCIARRI	94	ZPHY C62 551	M. Acciarri <i>et al.</i>	(L3 Collab.)
ACCIARRI	94E	PL B341 245	M. Acciarri <i>et al.</i>	(L3 Collab.)
AKERS	94	ZPHY C61 19	R. Akers <i>et al.</i>	(OPAL Collab.)
AKERS	94P	ZPHY C63 181	R. Akers <i>et al.</i>	(OPAL Collab.)
BUSKULIC	94	ZPHY C62 539	D. Buskulic <i>et al.</i>	(ALEPH Collab.)
BUSKULIC	94G	ZPHY C62 179	D. Buskulic <i>et al.</i>	(ALEPH Collab.)
BUSKULIC	94 J	ZPHY C62 1	D. Buskulic <i>et al.</i>	(ALEPH Collab.)
VILAIN	94	PL B320 203		CHARM II Collab.)
ABREU	93	PL B298 236	P. Abreu <i>et al.</i>	(DELPHI Collab.)
ABREU	93I	ZPHY C59 533	P. Abreu <i>et al.</i>	(DELPHI Collab.)
Also	95	ZPHY C65 709 erratum	P. Abreu <i>et al.</i>	(DELPHI Collab.)
ABREU	93L	PL B318 249	P. Abreu <i>et al.</i>	(DELPHI Collab.)
ACTON	93	PL B305 407	P.D. Acton <i>et al.</i>	(OPAL Collab.)
ACTON	93D	ZPHY C58 219	P.D. Acton <i>et al.</i>	(OPAL Collab.)
ACTON	93E	PL B311 391	P.D. Acton <i>et al.</i>	(OPAL Collab.)
ACTON	93F	ZPHY C58 405	P.D. Acton <i>et al.</i>	(OPAL Collab.)
ADRIANI	93	PL B301 136	O. Adriani <i>et al.</i>	(L3 Collab.)
ADRIANI	93I	PL B316 427	O. Adriani <i>et al.</i>	(L3 Collab.)
BUSKULIC	93L	PL B313 520	D. Buskulic <i>et al.</i>	(ALEPH Collab.)
NOVIKOV	93C	PL B298 453	V.A. Novikov, L.B. Okun, M.I. Vysotsky	
ABREU	921	PL B277 371	P. Abreu <i>et al.</i>	(DELPHI Collab.)
ABREU	92M	PL B289 199	P. Abreu <i>et al.</i>	(DELPHI Collab.)
ACTON	92B	ZPHY C53 539	D.P. Acton <i>et al.</i>	(OPAL Collab.)
ACTON	92L	PL B294 436	P.D. Acton <i>et al.</i>	(OPAL Collab.)
ACTON	92N	PL B295 357	P.D. Acton <i>et al.</i>	(OPAL Collab.)
ADEVA	92	PL B275 209	B. Adeva <i>et al.</i>	(L3 Collab.)
ADRIANI	92D	PL B292 454	O. Adriani <i>et al.</i>	(L3 Collab.)
ALITTI	92B	PL B276 354	J. Alitti <i>et al.</i>	(UA2 Collab.)
BUSKULIC	92D	PL B292 210	D. Buskulic <i>et al.</i>	(ALEPH Collab.)
BUSKULIC	92E	PL B294 145	D. Buskulic <i>et al.</i>	(ALEPH Collab.)
DECAMP	92	PRPL 216 253	D. Decamp <i>et al.</i>	(ALEPH Collab.)
	92 01 E	PL B276 247	LEP Collabs. (LEP, ALEPH, D F. Abe <i>et al.</i>	ELPHI, L3, OPAL)
	91E	PRL 67 1502		(CDF Collab.)
ABREU ACTON	91H 91B	ZPHY C50 185 PL B273 338	P. Abreu <i>et al.</i> D.P. Acton <i>et al.</i>	(DELPHI Collab.) (OPAL Collab.)
ADACHI	91D 91	PL B255 613	I. Adachi <i>et al.</i>	(TOPAZ Collab.)
ADEVA	91 91	PL B259 199	B. Adeva <i>et al.</i>	(L3 Collab.)
AKRAWY	91F	PL B257 531	M.Z. Akrawy <i>et al.</i>	(OPAL Collab.)
DECAMP	91B	PL B259 377	D. Decamp <i>et al.</i>	(ALEPH Collab.)
DECAMP	91J	PL B266 218	D. Decamp <i>et al.</i>	(ALEPH Collab.)
JACOBSEN	91	PRL 67 3347	R.G. Jacobsen <i>et al.</i>	(Mark II Collab.)
SHIMONAKA	91	PL B268 457	A. Shimonaka <i>et al.</i>	(TOPAZ Collab.)
				. ,

HTTP://PDG.LBL.GOV Page 71

Created: 6/2/2003 17:56

ABE ABRAMS AKRAWY BEHREND BRAUNSCH ELSEN HEGNER STUART ABE ABE ABE ABE ABE ABRAMS ALBAJAR BACALA BAND	901 90 90J 90 90 90 90 89 89C 89L 89B 89D 89 89 89 89 89 89 89 89	ZPHY C48 13 PRL 64 1334 PL B246 285 ZPHY C47 333 ZPHY C46 349 ZPHY C46 349 ZPHY C46 547 PRL 64 983 PRL 62 613 PRL 63 720 PL B232 425 PRL 63 2173 PRL 63 2780 ZPHY C44 15 PL B218 112 PL B218 360	<ul> <li>K. Abe et al.</li> <li>G.S. Abrams et al.</li> <li>M.Z. Akrawy et al.</li> <li>H.J. Behrend et al.</li> <li>W. Braunschweig et al.</li> <li>E. Elsen et al.</li> <li>S. Hegner et al.</li> <li>D. Stuart et al.</li> <li>F. Abe et al.</li> <li>K. Abe et al.</li> <li>G.S. Abrams et al.</li> <li>G.S. Abrams et al.</li> <li>C. Albajar et al.</li> <li>A. Bacala et al.</li> <li>H. B. Band et al.</li> </ul>	(VENUS Collab.) (Mark II Collab.) (OPAL Collab.) (TASSO Collab.) (JADE Collab.) (JADE Collab.) (JADE Collab.) (CDF Collab.) (CDF Collab.) (VENUS Collab.) (Mark II Collab.) (Mark II Collab.) (UA1 Collab.) (AMY Collab.) (MAC Collab.)
BAND	89	PL B218 369	H.R. Band et al.	(MAC Collab.)
GREENSHAW	89	ZPHY C42 1	T. Greenshaw <i>et al.</i>	(JADE Collab.)
OULD-SAADA	89	ZPHY C44 567	F. Ould-Saada <i>et al.</i>	(JADE Collab.)
SAGAWA ADACHI	89 88C	PRL 63 2341 PL B208 319	H. Sagawa <i>et al.</i> I. Adachi <i>et al.</i>	(AMY Collab.)
ADEVA	88	PR D38 2665	B. Adeva <i>et al.</i>	(TOPAZ Collab.) (Mark-J Collab.)
BRAUNSCH	88D	ZPHY C40 163	W. Braunschweig <i>et al.</i>	(TASSO Collab.)
ANSARI	87	PL B186 440	R. Ansari <i>et al.</i>	(UA2 Collab.)
BEHREND	87C	PL B191 209	H.J. Behrend <i>et al.</i>	(CELLO Collab.)
BARTEL	86C	ZPHY C30 371	W. Bartel et al.	(JADE Collab.)
Also	85B	ZPHY C26 507	W. Bartel <i>et al.</i>	(JADE Collab.)
Also	82	PL 108B 140	W. Bartel <i>et al.</i>	(JADE Collab.)
ASH	85	PRL 55 1831	W.W. Ash <i>et al.</i>	(MAC Collab.)
BARTEL	85F	PL 161B 188	W. Bartel <i>et al.</i>	(JADE Collab.)
DERRICK	85	PR D31 2352	M. Derrick <i>et al.</i>	(HRS Collab.)
FERNANDEZ LEVI	85 83	PRL 54 1624 PRL 51 1941	E. Fernandez <i>et al.</i> M.E. Levi <i>et al.</i>	(MAC Collab.)
BEHREND	os 82	PRL 51 1941 PL 114B 282	H.J. Behrend <i>et al.</i>	(Mark II Collab.) (CELLO Collab.)
BRANDELIK	82C	PL 110B 173	R. Brandelik <i>et al.</i>	(TASSO Collab.)