# $K^{\pm}$ – THIS IS PART 1 OF 3

To reduce the size of this section's PostScript file, we have divided it into three PostScript files. We present the following index:

| Page # | Section name |
|--------|--------------|
| 1      | Mass         |
| 7      | Mean life    |
| 9      | Decay modes  |
| 19     | Decay rates  |

| PART | 1 |
|------|---|
|------|---|

## PART 2

| Page #   | Section name  |
|----------|---|
| 21<br>36 | Branching ratios Longitudinal polarization of emitted $\mu^+$ |

## PART 3

| Page # | Section name                                     |
|--------|--|
| 37     | Dalitz Plot Parameters for $K \to 3\pi$ Decay    |
| 38     | Energy dependence of $K^{\pm}$ Dalitz plot       |
| 43     | $K_{\ell 3}^{\pm}$ form factors                  |
| 53     | $K^{\pm} \to \ell^{\pm} \nu \gamma$ form factors |
| 54     | References                                       |



$$I(J^P) = \frac{1}{2}(0^-)$$

## THE CHARGED KAON MASS

Revised 1994 by T.G. Trippe, (LBNL).

The average of the six charged kaon mass measurements which we use in the Particle Listings is

$$m_{K^{\pm}} = 493.677 \pm 0.013 \text{ MeV} (S = 2.4) ,$$
 (1)

where the error has been increased by the scale factor S. The large scale factor indicates a serious disagreement between different input data. The average before scaling the error is

$$m_{K^{\pm}} = 493.677 \pm 0.005 \text{ MeV},$$
  
 $\chi^2 = 22.9 \text{ for 5 D.F., Prob.} = 0.04\%,$  (2)

where the high  $\chi^2$  and correspondingly low  $\chi^2$  probability further quantify the disagreement.

The main disagreement is between the two most recent and precise results,

$$m_{K^{\pm}} = 493.696 \pm 0.007$$
 MeV DENISOV 91  
 $m_{K^{\pm}} = 493.636 \pm 0.011$  MeV (S = 1.5) GALL 88

 $\text{Average}=\!\!493.679\pm0.006~\text{MeV}$ 

$$\chi^2 = 21.2$$
 for 1 D.F., Prob. = 0.0004%, (3)

both of which are measurements of x-ray energies from kaonic atoms. Comparing the average in Eq. (3) with the overall average in Eq. (2), it is clear that DENISOV 91 and GALL 88 dominate the overall average, and that their disagreement is responsible for most of the high  $\chi^2$ .

HTTP://PDG.LBL.GOV Page 1 Created: 6/29/1998 12:12

The GALL 88 measurement was made using four different kaonic atom transitions,  $K^- \text{Pb} (9 \rightarrow 8)$ ,  $K^- \text{Pb} (11 \rightarrow 10)$ ,  $K^- W (9 \rightarrow 8)$ , and  $K^- W (11 \rightarrow 10)$ . The  $m_{K^{\pm}}$  values they obtain from each of these transitions is shown in the Particle Listings and in Fig. 1Their  $K^- \text{Pb} (9 \rightarrow 8) m_{K^{\pm}}$  is below and somewhat inconsistent with their other three transitions. The average of their four measurements is

$$m_{K^{\pm}} = 493.636 \pm 0.007$$
,  
 $\chi^2 = 7.0$  for 3 D.F., Prob. = 7.2%. (4)

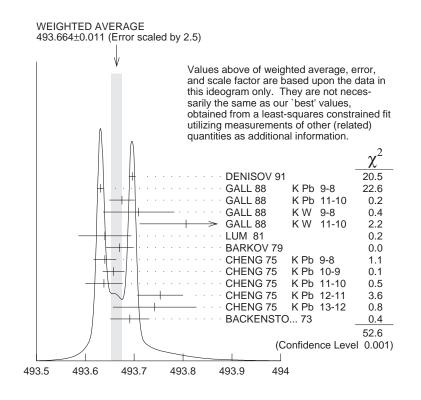
This is a low but acceptable  $\chi^2$  probability so, to be conservative, GALL 88 scaled up the error on their average by S=1.5 to obtain their published error  $\pm 0.011$  shown in Eq. (3) above and used in the Particle Listings average.

The ideogram in Fig. 1 shows that the DENISOV 91 measurement and the GALL 88  $K^-$  Pb (9  $\rightarrow$  8) measurement yield two well-separated peaks. One might suspect the GALL 88  $K^-$  Pb (9  $\rightarrow$  8) measurement since it is responsible both for the internal inconsistency in the GALL 88 measurements and the disagreement with DENISOV 91.

To see if the disagreement could result from a systematic problem with the  $K^-$  Pb (9  $\rightarrow$  8) transition, we have separated the CHENG 75 data, which also used  $K^-$  Pb, into its separate transitions. Fig. 1shows that the CHENG 75 and GALL 88  $K^-$  Pb (9  $\rightarrow$  8) values are consistent, suggesting the possibility of a common effect such as contaminant nuclear  $\gamma$  rays near the  $K^-$  Pb (9  $\rightarrow$  8) transition energy, although the CHENG 75 errors are too large to make a strong conclusion. The average of all 13 measurements has a  $\chi^2$  of 52.6 as shown in Fig. 1and the first line of Table 1, yielding an unacceptable  $\chi^2$  probability of 0.00005%. The second line of Table 1

HTTP://PDG.LBL.GOV

Created: 6/29/1998 12:12



 $m_{\mathbf{K}^{\pm}}$  (MeV)

**Figure 1:** Ideogram of  $m_{K^{\pm}}$  mass measurements. GALL 88 and CHENG 75 measurements are shown separately for each transition they measured.

excludes both the GALL 88 and CHENG 75 measurements of the  $K^-$  Pb (9  $\rightarrow$  8) transition and yields a  $\chi^2$  probability of 43%. The third [fourth] line of Table 1 excludes only the GALL 88  $K^-$  Pb (9  $\rightarrow$  8) [DENISOV 91] measurement and yields a  $\chi^2$  probability of 20% [8.6%]. Table 1 shows that removing both measurements of the  $K^-$  Pb (9  $\rightarrow$  8) transition produces the most consistent set of data, but that excluding

HTTP://PDG.LBL.GOV Page 3 Created: 6/29/1998 12:12

only the GALL 88  $K^-$  Pb (9  $\rightarrow$  8) transition or DENISOV 91 also produces acceptable probabilities.

**Table 1:**  $m_{K^{\pm}}$  averages for some combinations of Fig. 1data.

| $m_{K^{\pm}}$ (MeV)              | $\chi^2$ | D.F. | Prob. ( $^{\circ}_{\prime}$ | %)  | Measurements used                                |
|----------------------------------|----------|------|-----------------------------|-----|--|
| $493.664 \pm 0.004$              | 52.6     | 12   | 0.00005                     | all | 13 measurements                                  |
| $493.690 \pm 0.006$              | 10.1     | 10   | 43                          | no  | $K^- \operatorname{Pb}(9 \rightarrow 8)$         |
| $493.687 \pm 0.006$              | 14.6     | 11   | 20                          | no  | GALL 88 $K^- \operatorname{Pb}(9 \rightarrow 8)$ |
| $\frac{493.642 \pm 0.006}{1000}$ | 17.8     | 11   | 8.6                         | no  | DENISOV 91                                       |

Yu.M. Ivanov, representing DENISOV 91, has estimated corrections needed for the older experiments because of improved <sup>192</sup>Ir and <sup>198</sup>Au calibration  $\gamma$ -ray energies. He estimates that CHENG 75 and BACKENSTOSS 73  $m_{K^{\pm}}$  values could be raised by about 15 keV and 22 keV, respectively. With these estimated corrections, Table 1 becomes Table 2. The last line of Table 2 shows that if such corrections are assumed, then GALL 88  $K^-$  Pb (9  $\rightarrow$  8) is inconsistent with the rest of the data even when DENISOV 91 is excluded. Yu.M. Ivanov warns that these are rough estimates. Accordingly, we do not use Table 2 to reject the GALL 88  $K^-$  Pb (9  $\rightarrow$  8) transition, but we note that a future reanalysis of the CHENG 75 data could be useful because it might provide supporting evidence for such a rejection.

The GALL 88 measurement uses a Ge semiconductor spectrometer which has a resolution of about 1 keV, so they run the risk of some contaminant nuclear  $\gamma$  rays. Studies of  $\gamma$  rays following stopped  $\pi^-$  and  $\Sigma^-$  absorption in nucleii (unpublished) do not show any evidence for contaminants according to GALL 88 spokesperson, B.L. Roberts. The DENISOV 91

**Table 2:**  $m_{K^{\pm}}$  averages for some combinations of Fig. 1data after raising CHENG 75 and BACKENSTOSS 73 values by 0.015 and 0.022 MeV respectively.

| $m_{K^{\pm}}$ (MeV)             | $\chi^2$ | D.F. | Prob. ( $^{\circ}_{\prime}$ | %)  | Measurements used                                |
|---------------------------------|----------|------|-----------------------------|-----|--|
| $493.666 \pm 0.004$             | 53.9     | 12   | 0.00003                     | all | 13 measurements                                  |
| $493.693 \pm 0.006$             | 9.0      | 10   | 53                          | no  | $K^- \operatorname{Pb}(9 \rightarrow 8)$         |
| $493.690 \pm 0.006$             | 11.5     | 11   | 40                          | no  | GALL 88 $K^- \operatorname{Pb}(9 \rightarrow 8)$ |
| $\underline{493.645 \pm 0.006}$ | 23.0     | 11   | 1.8                         | no  | DENISOV 91                                       |

measurement uses a crystal diffraction spectrometer with a resolution of 6.3 eV for radiation at 22.1 keV to measure the 4f-3d transition in  $K^{-12}$ C. The high resolution and the light nucleus reduce the probability for overlap by contaminant  $\gamma$  rays, compared with the measurement of GALL 88. The DENISOV 91 measurement is supported by their high-precision measurement of the 4d-2p transition energy in  $\pi^{-12}$ C, which is good agreement with the calculated energy.

While we suspect that the GALL 88  $K^-$  Pb (9  $\rightarrow$  8) measurements could be the problem, we are unable to find clear grounds for rejecting it. Therefore, we retain their measurement in the average and accept the large scale factor until further information can be obtained from new measurements and/or from reanalysis of GALL 88 and CHENG 75 data.

We thank B.L. Roberts (Boston Univ.) and Yu.M. Ivanov (Petersburg Nuclear Physics Inst.) for their extensive help in understanding this problem.

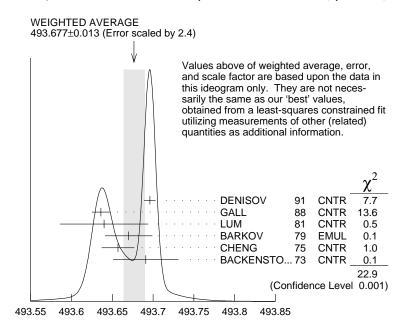
| VALUE (MeV)                           | DOCUMENT ID          |         | TECN       | CHG     | COMMENT                                     |
|---------------------------------------|----------------------|---------|------------|---------|---|
| 493.677±0.016 OUR FIT Error i         | ncludes scale facto  | or of   | 2.8.       |         |   |
| 493.677±0.013 OUR AVERAGE             | below.               | le fa   | ctor of 2  | 2.4. Se | e the ideogram                              |
| $493.696 \pm 0.007$                   | <sup>1</sup> DENISOV | 91      | CNTR       | _       | Kaonic atoms                                |
| $493.636 \!\pm\! 0.011$               | <sup>2</sup> GALL    | 88      | CNTR       | _       | Kaonic atoms                                |
| 493.640±0.054                         | LUM                  | 81      | CNTR       | _       | Kaonic atoms                                |
| 493.670±0.029                         | BARKOV               | 79      | EMUL       | ±       | $e^+e^- \rightarrow K^+K^-$                 |
| $493.657 \pm 0.020$                   | <sup>2</sup> CHENG   | 75      | CNTR       | _       | Kaonic atoms                                |
| $493.691 \pm 0.040$                   | BACKENSTO.           | 73      | CNTR       | _       | Kaonic atoms                                |
| • • • We do not use the following     | data for averages    | s, fits | s, limits, | etc. •  | • •   |
| 493.631±0.007                         | GALL                 | 88      | CNTR       | _       | $K^- \operatorname{Pb} (9 \rightarrow 8)$   |
| $493.675 \pm 0.026$                   | GALL                 | 88      | CNTR       | _       | $K^- \operatorname{Pb}(11 \rightarrow 10)$  |
| $493.709 \pm 0.073$                   | GALL                 | 88      | CNTR       | _       | $K^-W$ (9 $\rightarrow$ 8)                  |
| $493.806 \pm 0.095$                   | GALL                 | 88      | CNTR       | _       | $K^-$ W (11 $ ightarrow$ 10)                |
| $493.640 \pm 0.022 \pm 0.008$         | <sup>3</sup> CHENG   | 75      | CNTR       | _       | $K^- \operatorname{Pb} (9 \rightarrow 8)$   |
| $493.658 \!\pm\! 0.019 \!\pm\! 0.012$ | <sup>3</sup> CHENG   | 75      | CNTR       | _       | $K^- \operatorname{Pb} (10 \rightarrow 9)$  |
| $493.638 \!\pm\! 0.035 \!\pm\! 0.016$ | <sup>3</sup> CHENG   | 75      | CNTR       | _       | $K^-$ Pb (11 $ ightarrow$ 10)               |
| $493.753 \!\pm\! 0.042 \!\pm\! 0.021$ | <sup>3</sup> CHENG   | 75      | CNTR       | _       | $K^-$ Pb (12 $\rightarrow$ 11)              |
| $493.742 \!\pm\! 0.081 \!\pm\! 0.027$ | <sup>3</sup> CHENG   | 75      | CNTR       | _       | $K^- \operatorname{Pb} (13 \rightarrow 12)$ |
| 493.662±0.19                          | KUNSELMAN            | 74      | CNTR       | _       | Kaonic atoms                                |
| 493.78 ±0.17                          | GREINER              | 65      | EMUL       | +       |   |
| 493.7 ±0.3                            | BARKAS               | 63      | EMUL       | _       |   |
| 493.9 ±0.2                            | COHEN                | 57      | RVUE       | +       |   |

# $\kappa^{\pm}$ MASS

 $^1\,{\rm Error}$  increased from 0.0059 based on the error analysis in IVANOV 92.

 $^{2}$  This value is the authors' combination of all of the separate transitions listed for this paper.

<sup>3</sup> The CHENG 75 values for separate transitions were calculated from their Table 7 transition energies. The first error includes a 20% systematic error in the noncircular contaminant shift. The second error is due to a  $\pm 5$  eV uncertainty in the theoretical transition energies.



 $m_{K^{\pm}}$  (MeV)

 $m_{K^+} - m_{K^-}$ 

Test of CPT.

| VALUE (MeV)                   | EVTS           | DOCUMENT ID       |    | TECN | CHG |
|-------------------------------|----------------|-------------------|----|------|-----|
| $-0.032 \pm 0.090$            | 1.5M           | <sup>4</sup> FORD | 72 | ASPK | ±   |
| $^4$ FORD 72 uses $m_{\pi^+}$ | $-m_{\pi^{-}}$ | $=+28\pm70$ keV.  |    |      |     |

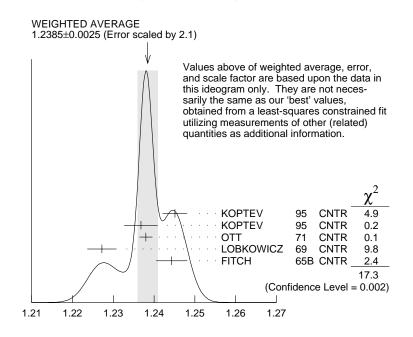
### $K^{\pm}$ MEAN LIFE

| <u>VALUE</u> $(10^{-8} s)$ | EVTS         | DOCUMENT ID                  | TECN          | CHG     | COMMENT                         |
|----------------------------|--------------|------------------------------|---------------|---------|---------------------------------|
| $1.2386 \pm 0.0024$ OUR    | FIT Error in | ncludes scale fact           | or of 2.0.    |         |                                 |
| 1.2385±0.0025 OUR          | AVERAGE      | Error includes sca<br>below. | ale factor of | 2.1. Se | e the ideogram                  |
| $1.2451 \!\pm\! 0.0030$    | 250k         | KOPTEV                       | 95 CNTR       |         | <i>K</i> at rest, U tar-<br>get |
| $1.2368 \pm 0.0041$        | 150k         | KOPTEV                       | 95 CNTR       |         | K at rest, Cu tar-<br>get       |
| $1.2380 \pm 0.0016$        | 3M           | OTT                          | 71 CNTR       | +       | K at rest                       |
| $1.2272 \!\pm\! 0.0036$    |              | LOBKOWICZ                    | 69 CNTR       | +       | K in flight                     |
| $1.2443 \!\pm\! 0.0038$    |              | FITCH                        | 65B CNTR      | +       | K at rest                       |

 $\bullet$   $\bullet$   $\bullet$  We do not use the following data for averages, fits, limits, etc.  $\bullet$   $\bullet$ 

| 1.2415= | ±0.0024        | 400k 5 | , KOPTEV  | 95          | CNTR |   | K at rest |
|---------|----------------|--------|-----------|-------------|------|---|-----------|
| 1.221 = | $\pm 0.011$    |        | FORD      | 67          | CNTR | ± |           |
| 1.231 = | $\pm 0.011$    |        | BOYARSKI  | 62          | CNTR | + |           |
| 1.25    | +0.22<br>-0.17 |        | BARKAS    | 61          | EMUL |   |           |
| 1.27    | +0.36<br>-0.23 | 51     | BHOWMIK   | 61          | EMUL |   |           |
| 1.31 =  | $\pm 0.08$     | 293    | NORDIN    | 61          | HBC  | _ |           |
| 1.24 =  | $\pm 0.07$     |        | NORDIN    | 61          | RVUE | _ |           |
| 1.38 =  | ±0.24          | 33     | FREDEN    | <b>60</b> B | EMUL |   |           |
| 1.21 =  | $\pm 0.06$     |        | BURROWES  | 59          | CNTR |   |           |
| 1.60 =  | ±0.3           | 52     | EISENBERG | 58          | EMUL |   |           |
| 0.95    | +0.36<br>-0.25 |        | ILOFF     | 56          | EMUL |   |           |

<sup>5</sup> KOPTEV 95 report this weighted average of their U-target and Cu-target results, where they have weighted by  $1/\sigma$  rather than  $1/\sigma^2$ .



 $K^{\pm}$  mean life (10<sup>-8</sup> s)

# $(\tau_{K^+} - \tau_{K^-}) / \tau_{average}$

This quantity is a measure of CPT invariance in weak interactions.

| VALUE (%)                   | DOCUMENT ID          |       | TECN       |
|-----------------------------|----------------------|-------|------------|
| 0.11 $\pm$ 0.09 OUR AVERAGE | Error includes scale | facto | or of 1.2. |
| $0.090 \pm 0.078$           | LOBKOWICZ            | 69    | CNTR       |
| $0.47 \pm 0.30$             | FORD                 | 67    | CNTR       |
|                             |                      |       |            |

## RARE KAON DECAYS

Revised November 1997 by L. Littenberg (BNL) and G. Valencia (Iowa State University)

**A.** *Introduction*: There are several useful reviews on rare kaon decays and related topics [1–10]. The current activity in rare kaon decays can be divided roughly into four categories:

- 1. Searches for explicit violations of the Standard Model
- 2. Measurements of Standard Model parameters
- 3. Searches for CP violation
- 4. Studies of strong interactions at low energy.

The paradigm of Category 1 is the lepton flavor violating decay  $K_L \to \mu e$ . Category 2 includes processes such as  $K^+ \to \pi^+ \nu \overline{\nu}$ , which is sensitive to  $|V_{td}|$ . Much of the interest in Category 3 is focussed on the decays  $K_L \to \pi^0 \ell \overline{\ell}$ , where  $\ell \equiv e, \mu, \nu$ . Category 4 includes reactions like  $K^+ \to \pi^+ \ell^+ \ell^-$  which constitute a testing ground for the ideas of chiral perturbation theory. Other reactions of this type are  $K_L \to \pi^0 \gamma \gamma$ , which also scales a *CP*-conserving background to *CP* violation in  $K_L \to \pi^0 \ell^+ \ell^-$  and  $K_L \to \gamma \ell^+ \ell^-$ , which could possibly shed light on long distance contributions to  $K_L \to \mu^+ \mu^-$ .

**B.** Explicit violations of the Standard Model: Most of the activity here is in searches for lepton flavor violation (LFV). This is motivated by the fact that many extensions of the minimal Standard Model violate lepton flavor and by the potential to access very high energy scales. For example, the tree-level exchange of a LFV vector boson of mass  $M_X$  that couples to left-handed fermions with electroweak strength and without mixing angles yields  $B(K_L \to \mu e) = 3.3 \times 10^{-11} (91 \text{ TeV}/M_X)^4$  [5]. This simple dimensional analysis may be used to read from Table 1 that the reaction  $K_L \to \mu e$  is already probing scales of

nearly 100 TeV. Table 1 summarizes the present experimental situation vis a vis LFV, along with the expected near-future progress. The decays  $K_L \rightarrow \mu^{\pm} e^{\mp}$  and  $K^+ \rightarrow \pi^+ e^{\mp} \mu^{\pm}$  (or  $K_L \rightarrow \pi^0 e^{\mp} \mu^{\pm}$ ) provide complementary information on potential family number violating interactions since the former is sensitive to axial-vector (or pseudoscalar) couplings and the latter is sensitive to vector (or scalar) couplings.

**Table 1:** Searches for lepton flavor violation inK decay

|  | 90% CL               |          |         | (Near-)                              |
|--|----------------------|----------|---------|--------------------------------------|
| Mode   | upper limit          | Exp't    | Yr./Ref | future aim                           |
| $\overline{K^+ \!\rightarrow\! \pi^+ e \mu}$ | $2.1 \cdot 10^{-10}$ | BNL-777  | 90/11   | $3 \cdot 10^{-12} \text{ (BNL-865)}$ |
|  |                      |          |         | $3 \cdot 10^{-12}$ (BNL-871)         |
| $K_L \rightarrow \pi^0 e \mu$                | $3.2 \cdot 10^{-9}$  | FNAL-799 | 94/13   | $5 \cdot 10^{-11} (\text{KTeV})$     |

Another forbidden decay currently being pursued is  $K^+ \rightarrow \pi^+ X^0$ , where  $X^0$  is a very light, noninteracting particle (*e.g.* hyperphoton, axion, familon, etc.). Recently the upper limit on this process has been improved to  $3 \times 10^{-10}$  [15]. Data already collected by BNL-787 are expected to yield a further factor in sensitivity to this process.

C. Measurements of Standard Model parameters: Until recently, searches for  $K^+ \to \pi^+ \nu \overline{\nu}$  have been motivated by the possibility of observing non-SM physics because the sensitivity attained was far short of the SM prediction for this decay [16] and long-distance contributions were known to be negligible [2]. However, BNL-787 has attained the sensitivity at which the observation of an event can no longer be unambiguously attributed to non-SM physics. The previous 90% CL upper limit [14] is  $2.4 \times 10^{-9}$ , but running with an upgraded beam and detector

HTTP://PDG.LBL.GOV Page 10 Created: 6/29/1998 12:12

BNL-787 recently observed one candidate event, corresponding to a branching ratio of  $(4.2^{+9.7}_{-3.5}) \times 10^{-10}$  [15]. Further data already collected are expected to increase the sensitivity by more than a factor 2, and there are plans to collect data representing a further large increase in sensitivity. This reaction is now interesting from the point of view of constraining SM parameters. The branching ratio can be written in terms of the very well-measured rate of  $K_{e3}$  as [2]:

$$B(K^+ \to \pi^+ \nu \overline{\nu}) = \frac{\alpha^2 B(K^+ \to \pi^o e^+ \nu)}{V_{us}^2 2\pi^2 \sin^4 \theta_W}$$
$$\times \sum_{l=e,\mu,\tau} |V_{cs}^* V_{cd} X_{NL}^\ell + V_{ts}^* V_{td} X(m_t)|^2 \qquad (1)$$

to eliminate the *a priori* unknown hadronic matrix element. Isospin breaking corrections to the ratio of matrix elements reduce this rate by 10% [17]. In Eq. (1) the Inami-Lim function  $X(m_t)$  is of order 1 [18], and  $X_{NL}^{\ell}$  is several hundred times smaller. This form exhibits the strong dependence of this branching ratio on  $|V_{td}|$ . QCD corrections, which are contained in  $X_{NL}^{\ell}$ , are relatively small and now known [10] to  $\leq 10\%$ . Evaluating the constants in Eq. (1) with  $m_t = 175$  GeV, one can cast this result in terms of the CKM parameters A,  $\rho$  and  $\eta$ (see our Section on "The Cabibbo-Kobayashi-Maskawa mixing matrix") [10]

$$B(K^+ \to \pi^+ \nu \overline{\nu}) \approx 1.0 \times 10^{-10} A^4 [\eta^2 + (\rho_o - \rho)^2]$$
 (2)

where  $\rho_o \equiv 1 + (\frac{2}{3}X_{NL}^e + \frac{1}{3}X_{NL}^{\tau})/(A^2 V_{us}^4 X(m_t)) \approx 1.4$ . Thus,  $B(K^+ \to \pi^+ \nu \overline{\nu})$  determines a circle in the  $\rho$ ,  $\eta$  plane with center  $(\rho_o, 0)$  and radius  $\approx \frac{1}{A^2} \sqrt{\frac{B(K^+ \to \pi^+ \nu \overline{\nu})}{1.0 \times 10^{-10}}}$ .

HTTP://PDG.LBL.GOV Page 11 Created: 6/29/1998 12:12

The decay  $K_L \to \mu^+ \mu^-$  also has a short distance contribution sensitive to the CKM parameter  $\rho$ . For  $m_t = 175$  GeV it is given by [10]:

$$B_{SD}(K_L \to \mu^+ \mu^-) \approx 1.7 \times 10^{-9} A^4 (\rho'_o - \rho)^2$$
 (3)

where  $\rho'_o$  depends on the charm quark mass and is around 1.2. This decay, however, is dominated by a long-distance contribution from a two-photon intermediate state. The absorptive (imaginary) part of the long-distance component is calculated in terms of the measured rate for  $K_L \to \gamma \gamma$  to be  $B_{abs}(K_L \to \gamma \gamma)$  $\mu^{+}\mu^{-}$ ) = (7.07 ± 0.18) × 10<sup>-9</sup>; and it almost completely saturates the observed rate  $B(K_L \rightarrow \mu^+ \mu^-) = (7.2 \pm 0.5) \times 10^{-9}$ listed in the current edition. The difference between the observed rate and the absorptive component can be attributed to the (coherent) sum of the short-distance amplitude and the real part of the long-distance amplitude. In order to use this mode to constrain  $\rho$  it is, therefore, necessary to know the real part of the long-distance contribution. Unlike the absorptive part, the real part of the long-distance contribution cannot be derived from the measured rate for  $K_L \to \gamma \gamma$ . At present, it is not possible to compute this long-distance component reliably and, therefore, it is not possible to constrain  $\rho$  from this mode. It is expected that studies of the reactions  $K_L \to \ell^+ \ell^- \gamma$ , and  $K_L \to \ell^+ \ell^- \ell'^+ \ell'^-$  for  $\ell, \ell' = e$  or  $\mu$  will improve our understanding of the long distance effects in  $K_L \to \mu^+ \mu^-$  (the current data is parameterized in terms of  $\alpha_K^*$ , discussed on page 24 of the  $K_L^0$  Particle Properties Listing in our 1997 WWW update).

**D.** Searches for CP violation: The mode  $K_L \to \pi^0 \nu \overline{\nu}$  is dominantly CP-violating and free of hadronic uncertainties [2,19]. The Standard Model predicts a branching ratio

HTTP://PDG.LBL.GOV Page 12

 $\sim 10^{-11} - 10^{-10}$ ; for  $m_t = 175$  GeV it is given approximately by [10]:

$$\mathcal{B}(K_L \to \pi^0 \nu \overline{\nu}) \approx 4.1 \times 10^{-10} A^4 \eta^2 .$$
(4)

The current published upper bound is  $B(K_L \to \pi^0 \nu \overline{\nu}) \leq 5.8 \times 10^{-5}$  [20] and KTeV (FNAL799II) is expected to place a bound of order  $10^{-8}$  [21]. The KTeV group has recently quoted a preliminary result of  $1.8 \times 10^{-6}$  [22]. If lepton flavor is conserved, the 90% CL bound on  $K^+ \to \pi^+ \nu \overline{\nu}$  provides the model independent bound  $B(K_L \to \pi^0 \nu \overline{\nu}) < 1.1 \times 10^{-8}$  [23]. A recent proposal, BNL-926 [24], aims to make a ~ 15% measurement of  $B(K_L \to \pi^0 \nu \overline{\nu})$ . There is also a Fermilab EOI [25] with comparable goals.

The decay  $K_L \to \pi^0 e^+ e^-$  also has sensitivity to the product  $A^4 \eta^2$ . It has a direct *CP*-violating component that depends on the value of the top-quark mass, and that for  $m_t = 175$  GeV is given by [10]:

$$B_{dir}(K_L \to \pi^0 e^+ e^-) \approx 6.7 \times 10^{-11} A^4 \eta^2$$
. (5)

However, like  $K_L \rightarrow \mu^+ \mu^-$  this mode suffers from large theoretical uncertainties due to long distance strong interaction effects. It has an indirect *CP*-violating component given by:

$$B_{\rm ind}(K_L \to \pi^0 e^+ e^-) = |\epsilon|^2 \frac{\tau_{K_L}}{\tau_{K_S}} B(K_S \to \pi^0 e^+ e^-) , \qquad (6)$$

that has been estimated to be less than  $10^{-12}$  [26], but that will not be known precisely until a measurement of  $K_S \to \pi^0 e^+ e^$ is available [4,27]. There is also a *CP*-conserving component dominated by a two-photon intermediate state that cannot be computed reliably at present. This component has an absorptive part that can be, in principle, determined from a detailed analysis of  $K_L \to \pi^0 \gamma \gamma$ .

HTTP://PDG.LBL.GOV Page 13 Created: 6/29/1998 12:12

An analysis of  $K_L \to \pi^0 \gamma \gamma$  within chiral perturbation theory has been carried out in terms of a parameter  $a_V$  [28] that determines both the rate and the shape of the distribution  $d\Gamma/dm_{\gamma\gamma}$ . A fit to the distribution has given  $-0.32 < a_V < 0.19$  [29]; a value that suggests that the absorptive part of the *CP*conserving contribution to  $K_L \to \pi^0 e^+ e^-$  is significantly smaller than the direct *CP*-violating component [29]. However, there remains some uncertainty in the interpretation of  $K_L \to \pi^0 \gamma \gamma$ in terms of  $a_V$ . Analyses that go beyond chiral perturbation theory have found larger values of  $a_V$ , helping with understanding the rate in that process [30]. This would indicate a sizeable *CP*-conserving component to  $K_L \to \pi^0 e^+ e^-$ . The real part of the *CP*-conserving contribution to  $K_L \to \pi^0 \gamma e^+ e^-$ , is an additional background in some region of phase space [31].

Finally, BNL-845 observed a potential background to  $K_L \rightarrow \pi^0 e^+ e^-$  from the decay  $K_L \rightarrow \gamma \gamma e^+ e^-$  [32]. This was later confirmed with an order of magnitude larger sample by FNAL-799 [33], which measured additional kinematic quantities. It has been estimated that this background will enter at the level of  $10^{-11}$  [34], comparable to the signal level. Because of this, the observation of  $K_L \rightarrow \pi^0 e^+ e^-$  will depend on background subtraction with good statistics.

The current upper bound for the process  $K_L \to \pi^0 e^+ e^-$  is  $4.3 \times 10^{-9}$  [35]. For the closely related muonic process, the upper bound is  $B(K_L \to \pi^0 \mu^+ \mu^-) \leq 5.1 \times 10^{-9}$  [36]. KTeV expects to reach a sensitivity of roughly  $10^{-11}$  for both reactions [21].

**E.** Other long distance dominated modes: The decays  $K^+ \to \pi^+ \ell^+ \ell^-$  ( $\ell = e \text{ or } \mu$ ) are described by chiral perturbation theory in terms of one parameter,  $\omega^+$  [37]. This parameter determines both the rate and distribution  $d\Gamma/dm_{\ell\ell}$  for these

HTTP://PDG.LBL.GOV Page 14 Created: 6/29/1998 12:12

processes. A careful study of these two reactions can provide a measurement of  $\omega^+$  and a test of the chiral perturbation theory description. A simultaneous fit to the rate and spectrum of  $K^+ \to \pi^+ e^+ e^-$  gives:  $\omega^+ = 0.89^{+0.24}_{-0.14}$ ;  $B(K^+ \to \pi^+ e^+ e^-) =$  $(2.99 \pm 0.22) \times 10^{-7}$  [38]. These two results satisfy the prediction of chiral perturbation theory within two standard deviations [4]. Improved statistics for this mode and a measurement of the mode  $K^+ \to \pi^+ \mu^+ \mu^-$  are thus desired. BNL-787 has recently measured  $B(K^+ \to \pi^+ \mu^+ \mu^-) = (5.0 \pm 1.0) \times 10^{-8}$  [39] which is at about the predicted level, but the result is not yet accurate enough to provide additional constraints.

## References

- 1. D. Bryman, Int. J. Mod. Phys. A4, 79 (1989).
- J. Hagelin and L. Littenberg, Prog. in Part. Nucl. Phys. 23, 1 (1989).
- 3. R. Battiston *et al.*, Phys. Reports **214**, 293 (1992).
- L.Littenberg and G. Valencia, Ann. Rev. Nucl. and Part. Sci. 43, 729 (1993).
- J. Ritchie and S. Wojcicki, Rev. Mod. Phys. 65, 1149 (1993).
- B. Winstein and L. Wolfenstein, Rev. Mod. Phys. 65, 1113 (1993).
- 7. N. Bilic and B. Guberina, Fortsch. Phys. 42, 209 (1994).
- G. D'Ambrosio, G. Ecker, G. Isidori and H. Neufeld, *Radiative Non-Leptonic Kaon Decays*, in The DAΦNE Physics Handbook (second edition), eds. L. Maiani, G. Pancheri and N. Paver (Frascati), Vol. I, 265 (1995).
- 9. A. Pich, Rept. on Prog. in Phys. 58, 563 (1995).
- A.J. Buras and R. Fleischer, TUM-HEP-275-97, hepph/9704376, *Heavy Flavours II*, World Scientific, eds. A.J.Buras and M. Linder (1997), to be published.
- 11. A. M Lee *et al.*, Phys. Rev. Lett. **64**, 165 (1990).

- 12. K. Arisaka *et al.*, Phys. Rev. Lett. **70**, 1049 (1993).
- 13. K. Arisaka *et al.*, EFI-95-08, submitted to Phys. Rev. Lett.
- 14. S. Adler *et al.*, Phys. Rev. Lett. **76**, 1421 (1996).
- 15. S. Adler *et al.*, Phys. Rev. Lett. **79**, 2204 (1997).
- 16. I. Bigi and F. Gabbiani, Nucl. Phys. **B367**, 3 (1991).
- 17. W. Marciano and Z. Parsa, Phys. Rev. **D53**, 1 (1996).
- T. Inami and C.S. Lim, Prog. Theor. Phys. 65, 297 (1981); erratum Prog. Theor. Phys. 65, 172 (1981).
- 19. L. Littenberg, Phys. Rev. **D39**, 3322 (1989).
- 20. M. Weaver *et al.*, Phys. Rev. Lett. **72**, 3758 (1994).
- 21. S. Schnetzer, Proceedings of the Workshop on K Physics,ed.L. Iconomidou-Fayard, 285 (1997).
- 22. R. Ben-David, XVI International Workshop on Weak Interactions and Neutrinos, Capri (1997).
- 23. Y. Grossman and Y. Nir, Phys. Lett. **B398**, 163 (1997).
- 24. I-H. Chiang, *et al.*, "Measurement of  $K_L \to \pi^0 \nu \bar{\nu}$ ", AGS Proposal 926 (1996).
- 25. E. Chen *et al.*, "An Expression of Intent to Detect and Measure the Direct *CP*-Violating Decay  $K_L \to \pi^0 \nu \bar{\nu}$  and other Rare Decays at Fermilab Using the Main Injector", FERMILAB-PUB-97-321-E, hep-ex/9709026 (1997).
- G. Ecker, A. Pich and E. de Rafael, Nucl. Phys. B303, 665 (1988).
- J.F. Donoghue and F. Gabbiani, Phys. Rev. D51, 2187 (1995).
- 28. G. Ecker, A. Pich and E. de Rafael, Phys. Lett. 189B, 363 (1987);
  G. Ecker, A. Pich and E. de Rafael, Phys. Lett. 237B, 481 (1990).
- 29. G.D. Barr *et al.*, Phys. Lett. **242B**, 523 (1990);
  G.D. Barr *et al.*, Phys. Lett. **284B**, 440 (1992).
- A.G. Cohen, G. Ecker, and A. Pich, Phys. Lett. 304B, 347 (1993).

- J. Donoghue and F. Gabbiani, Phys. Rev. D56, 1605 (1997).
- 32. W.M. Morse *et al.*, Phys. Rev. **D45**, 36 (1992).
- 33. T. Nakaya *et al.*, Phys. Rev. Lett. **73**, 2169 (1994).
- 34. H.B. Greenlee, Phys. Rev. **D42**, 3724 (1990).
- 35. D.A. Harris *et al.*, Phys. Rev. Lett. **71**, 3918 (1993).
- 36. D.A. Harris *et al.*, Phys. Rev. Lett. **71**, 3914 (1993).
- G. Ecker, A. Pich and E. de Rafael, Nucl. Phys. B291, 692 (1987).
- 38. C. Alliegro *et al.*, Phys. Rev. Lett. **68**, 278 (1992).
- 39. S. Adler *et al.*, Phys. Rev. Lett. **79**, 4756 (1997).

### **K<sup>+</sup> DECAY MODES**

 $K^-$  modes are charge conjugates of the modes below.

|                 | Mode                                | Fraction $(\Gamma_i/\Gamma)$               | Scale factor/<br>Confidence level |
|-----------------|-------------------------------------|--|-----------------------------------|
| $\Gamma_1$      | $\mu^+  u_{\mu}$                    | $(63.51 \pm 0.18)$ %                       | S=1.3                             |
| Г2              | $e^+ \nu_e$                         | $(1.55\pm0.07)	imes10^{-1}$                | 5                                 |
|                 | $\pi^+\pi^0$                        | (21.16±0.14) %                             | S=1.1                             |
| Γ4              | $\pi^+\pi^+\pi^-$                   | ( 5.59±0.05) %                             | S=1.8                             |
|                 | $\pi^{+}\pi^{0}\pi^{0}$             | ( 1.73±0.04) %                             | S=1.2                             |
| Г <sub>6</sub>  | $\pi^0 \mu^+  u_\mu$                | ( 3.18±0.08) %                             | S=1.5                             |
|                 | Called $K_{\mu3}^+$ .               |  |                                   |
| Γ <sub>7</sub>  | $\pi^0 e^+ \nu_e$                   | ( 4.82±0.06) %                             | S=1.3                             |
|                 | Called $K_{e3}^+$ .                 |  |                                   |
| Г <sub>8</sub>  | $\pi^{0}\pi^{0}e^{+}\nu_{e}$        | ( 2.1 $\pm 0.4$ ) $	imes 10^-$             | 5                                 |
| Гg              | $\pi^+\pi^-e^+\nu_e$                | $(3.91 \pm 0.17) 	imes 10^{-1}$            | 5                                 |
|                 | $\pi^+\pi^-\mu^+ u_\mu$             | ( 1.4 $\pm 0.9$ ) $	imes 10^-$             | 5                                 |
| $\Gamma_{11}$   | $\pi^{0}\pi^{0}\pi^{0}e^{+\nu_{e}}$ | $< 3.5 \times 10^{-1}$                     | 6 CL=90%                          |
| $\Gamma_{12}$   | $\pi^+ \gamma \gamma$               | [a] ( $1.10\pm0.32)	imes10^{-1}$           | 6                                 |
| Γ <sub>13</sub> | $\pi^+$ 3 $\gamma$                  | $[a] < 1.0 	imes 10^-$                     | 4 CL=90%                          |
| $\Gamma_{14}$   | $\mu^+ \nu_\mu \nu \overline{\nu}$  | $< 6.0 \times 10^{-1}$                     | 6 CL=90%                          |
| $\Gamma_{15}$   | $e^+ \nu_e \nu \overline{\nu}$      | $< 6 \times 10^{-1}$                       | 5 CL=90%                          |
| $\Gamma_{16}$   | $\mu^+  u_\mu  { m e}^+  { m e}^-$  | ( 1.3 $\pm 0.4$ ) $	imes 10^-$             | 7                                 |
| Γ <sub>17</sub> | $e^+  u_e e^+ e^-$                  | ( 3.0 $^{+3.0}_{-1.5}$ ) $	imes$ 10 $^{-}$ | 8                                 |
| Γ <sub>18</sub> | $\mu^+ \nu_\mu \mu^+ \mu^-$         | $< 4.1 \times 10^{-1}$                     | 7 CL=90%                          |

|                 | $\mu^+  u_\mu \gamma$           | [a,b] ( 5.50±0.28) × 10 <sup>-3</sup>               |   |
|-----------------|---------------------------------|---|---|
| Γ <sub>20</sub> | $\pi^+ \pi^0 \gamma$            | $[a,b]$ ( 2.75 $\pm$ 0.15) $	imes$ 10 <sup>-4</sup> |   |
| Γ <sub>21</sub> | $\pi^+\pi^0\gamma$ (DE)         | [a,c] ( 1.8 $\pm 0.4$ ) $	imes 10^{-5}$             |   |
| Γ <sub>22</sub> | $\pi^+\pi^+\pi^-\gamma$         | $[a,b]$ ( $1.04\pm0.31)	imes10^{-4}$                |   |
| Γ <sub>23</sub> | $\pi^+ \pi^0 \pi^0 \gamma$      | [a,b] ( 7.5 $^{+5.5}_{-3.0}$ ) $	imes$ 10 $^{-6}$   |   |
| Γ <sub>24</sub> | $\pi^{0}\mu^{+}\nu_{\mu}\gamma$ | $[a,b] < 6.1 \times 10^{-5} $ CL=90%                | ó |
|                 | $\pi^0 e^+ \nu_e \gamma$        | $[a,b]$ ( 2.62 $\pm$ 0.20) $	imes$ 10 <sup>-4</sup> |   |
|                 | $\pi^0 e^+ \nu_e \gamma(SD)$    | $[d] < 5.3 \times 10^{-5} $ CL=90%                  | ó |
| Г <sub>27</sub> | $\pi^0 \pi^0 e^+ \nu_e \gamma$  | $< 5 \times 10^{-6} CL=90\%$                        | ó |

Lepton Family number (*LF*), Lepton number (*L*),  $\Delta S = \Delta Q$  (*SQ*) violating modes, or  $\Delta S = 1$  weak neutral current (*S1*) modes

| Γ <sub>28</sub> | $\pi^+\pi^+e^-\overline{\nu}_e$    | SQ         | < 1.2  | imes 10 <sup>-8</sup>  | CL=90% |
|-----------------|------------------------------------|------------|--|------------------------|--------|
| Γ <sub>29</sub> | $\pi^+\pi^+\mu^-\overline{ u}_\mu$ | SQ         | < 3.0  | imes 10 <sup>-6</sup>  | CL=95% |
| 00              | $\pi^+ e^+ e^-$                    | S1         | $(2.74\pm0.2)$   | 3) $\times 10^{-7}$    |        |
| Г <sub>31</sub> | $\pi^+ \mu^+ \mu^-$                | S1         | ( 5.0 $\pm 1.0$  | ) × 10 <sup>-8</sup>   |        |
| Г <sub>32</sub> | $\pi^+ \nu \overline{\nu}$         | <i>S</i> 1 | $(\begin{array}{c} 4.2 \begin{array}{c} +9.7 \\ -3.5 \end{array})$ | $) 	imes 10^{-10}$     |        |
| Г <sub>33</sub> | $\mu^- \nu e^+ e^+$                | LF         | < 2.0  | imes 10 <sup>-8</sup>  | CL=90% |
| Г <sub>34</sub> | $\mu^+ \nu_e$                      | LF         | [e] < 4  | imes 10 <sup>-3</sup>  | CL=90% |
| Г <sub>35</sub> | $\pi^+ \mu^+ e^-$                  | LF         | < 2.1  | imes 10 <sup>-10</sup> | CL=90% |
| Г <sub>36</sub> | $\pi^+ \mu^- e^+$                  | LF         | < 7  | imes 10 <sup>-9</sup>  | CL=90% |
| Γ <sub>37</sub> | $\pi^- \mu^+ e^+$                  | L          | < 7  | imes 10 <sup>-9</sup>  | CL=90% |
| 00              | $\pi^- e^+ e^+$                    | L          | < 1.0  | imes 10 <sup>-8</sup>  | CL=90% |
| Г <sub>39</sub> | $\pi^- \mu^+ \mu^+$                | L          | [e] < 1.5  | imes 10 <sup>-4</sup>  | CL=90% |
| Γ <sub>40</sub> | $\mu^+ \overline{\nu}_e$           | L          | [e] < 3.3  | imes 10 <sup>-3</sup>  | CL=90% |
| $\Gamma_{41}$   | $\pi^0 e^+ \overline{\nu}_e$       | L          | < 3  | imes 10 <sup>-3</sup>  | CL=90% |
| Γ <sub>42</sub> | $\pi^+\gamma$                      |            |  |                        |        |

- [a] See the Particle Listings below for the energy limits used in this measurement.
- [b] Most of this radiative mode, the low-momentum  $\gamma$  part, is also included in the parent mode listed without  $\gamma$ 's.
- [c] Direct-emission branching fraction.
- [d] Structure-dependent part.
- [e] Derived from an analysis of neutrino-oscillation experiments.

#### CONSTRAINED FIT INFORMATION

An overall fit to the mean life, 2 decay rate, and 20 branching ratios uses 60 measurements and one constraint to determine 8 parameters. The overall fit has a  $\chi^2 = 78.1$  for 53 degrees of freedom.

The following off-diagonal array elements are the correlation coefficients  $\langle \delta p_i \delta p_j \rangle / (\delta p_i \cdot \delta p_j)$ , in percent, from the fit to parameters  $p_i$ , including the branching fractions,  $x_i \equiv \Gamma_i / \Gamma_{\text{total}}$ . The fit constrains the  $x_i$  whose labels appear in this array to sum to one.

| <i>x</i> 3     |           | -58   |            |                       |    |    |         |                      |                      |              |
|----------------|-----------|---|------------|-----------------------|----|----|---------|----------------------|----------------------|--------------|
| ×4             | ĺ         | -41   | -12        |                       |    |    |         |                      |                      |              |
| ×5             |           | -27   | -4         | 21                    |    |    |         |                      |                      |              |
| ×6             |           | -48   | -17        | 14                    | 2  |    |         |                      |                      |              |
| ×7             |           | -50   | -16        | 34                    | 6  | 39 |         |                      |                      |              |
| ×8             |           | -3  | -1         | 2                     | 0  | 2  | 6       |                      |                      |              |
| Г              | L         | 7   | 2          | -18                   | -4 | -2 | -6      | 0                    |                      |              |
|                |           | $x_1$   | <i>x</i> 3 | <i>x</i> <sub>4</sub> | ×5 | ×6 | ×7      | ×8                   |                      |              |
|                | M         | ode   |            |                       |    |    | Rate (1 | $0^8  {\rm s}^{-1})$ | c.                   | Scale factor |
| $\Gamma_1$     | $\mu^{-}$ | $^+ u_{\mu}$  |            |                       |    |    | 0.5128  | $\pm 0.0018$         |                      | 1.5          |
| Γ <sub>3</sub> | $\pi$     | $^{+}\pi^{0}$<br>$^{+}\pi^{+}\pi^{-}$<br>$^{+}\pi^{0}\pi^{0}$ |            |                       |    |    | 0.1708  | $\pm 0.0012$         |                      | 1.1          |
| Γ <sub>4</sub> | $\pi$     | $+\pi^{+}\pi^{-}$   |            |                       |    |    | 0.0452  | $\pm 0.0004$         |                      | 1.8          |
| Г <sub>5</sub> | $\pi$     | $+\pi^{0}\pi^{0}$   |            |                       |    |    | 0.0139  | $9 \pm 0.00032$      | 2                    | 1.2          |
| Г <sub>6</sub> | $\pi^{0}$ | $^{D}\mu^{+}\nu_{\mu}$  |            |                       |    |    | 0.0257  | $\pm 0.0006$         |                      | 1.5          |
|                | Ca        | lled $K^+_{\mu3}$   |            |                       |    |    |         |                      |                      |              |
| $\Gamma_7$     | $\pi^{0}$ | $r^{0}e^{+}\nu_{e}$   |            |                       |    |    | 0.0389  | $\pm 0.0005$         |                      | 1.3          |
| •              | Ca        | lled $K_{e3}^+$   |            |                       |    |    |         |                      |                      |              |
|                |           | $^{0}\pi^{0}e^{+}\nu$   |            |                       |    |    | (1.69   | $^{+0.34}_{-0.29}$   | ) × 10 <sup>-5</sup> |              |

#### $K^{\pm}$ DECAY RATES

| $\Gamma(\mu^+ u_\mu)$           |                             |        |      |     |
|---------------------------------|-----------------------------|--------|------|-----|
| VALUE $(10^{6} \text{ s}^{-1})$ | DOCUMENT ID                 |        | TECN | CHG |
| 51.28 $\pm$ 0.18 OUR FIT        | Error includes scale factor | of 1.5 |      |     |
| 51.2 ±0.8                       | FORD                        | 67     | CNTR | ±   |

HTTP://PDG.LBL.GOV

Γ1

| $(\pi^{+}\pi^{+}\pi^{-})$   |  |  |   |   |   | Г4  |
|---|--|--|---|---|---|---|
| $ALUE (10^6 \text{ s}^{-1})$  | EVTS   | DOCUMENT ID  |   | TECN  | CHG   |   |
|   | <b>FIT</b> Error in  | cludes scale factor  |   |   |   |   |
| $4.511 \pm 0.024$   | usa tha fallowin   | <sup>6</sup> FORD  |   | ASPK  | ata e   |   |
|   |  | ng data for average<br><sup>6</sup> FORD   |   |   | etc.  | ••  |
| 4.529±0.032<br>4.496±0.030  | 3.2M   | <sup>6</sup> FORD  |   | ASPK<br>CNTR  | +   |   |
|   | value is secon   | d FORD 70 combi  | •••   |   |   |   |
|   |  | $(K^+) - \Gamma(K^-))$   |   |   |   |   |
|   | •  | . , . ,,   |   | (^)   |   |   |
| $K^{+} \rightarrow \mu^{+} \nu_{\mu} H$ Test of CPT   | CONSERVATION.  | RENCE/AVERA  | AGE   |   |   |   |
| VALUE (%)   |  | DOCUMENT ID  |   | TECN  |   |   |
| -0.54±0.41  |  | FORD   | 67  | CNTR  |   |   |
| $K^{\pm} \rightarrow \pi^{\pm} \pi^{+} \pi^{+}$   | τ <sup>–</sup> RATE DI   | FFERENCE/AV  | <b>ERA</b>  | GE  |   |   |
| Test of CP c<br>VALUE (%)   | conservation.<br>EVTS  | DOCUMENT ID  |   | TECN  | СНG   |   |
| 0.07±0.12 OUR   |  | DOCOMENTID   |   | TLCN  | 0110  |   |
| $0.08 \pm 0.12$   |  | <sup>7</sup> FORD  | 70  | ASPK  |   |   |
| $-0.50 \pm 0.90$  |  | FLETCHER   | 67  | OSPK  |   |   |
|   |  |  | <i>c</i> .  | 12  | oto •   |   |
| • • • We do not u   | ise the followir   | ng data for average  | s, fits   | , limits,   | elc.  | • •   |
|   | ise the followir   | ng data for average<br><sup>8</sup> SMITH  |   | ASPK  |   | • •   |
|   | use the followir<br>3.2M   | <sup>8</sup> SMITH<br><sup>7</sup> FORD  | 73  |   |   | ••  |
| $-0.02 \pm 0.16$<br>$0.10 \pm 0.14$<br>$-0.04 \pm 0.21$   | 3.2M   | <sup>8</sup> SMITH<br>7 FORD<br>7 FORD   | 73<br>70<br>67  | ASPK<br>ASPK<br>CNTR  | ±   |   |
| $-0.02 \pm 0.16$<br>$0.10 \pm 0.14$<br>$-0.04 \pm 0.21$<br><sup>7</sup> First FORD 70<br><sup>8</sup> SMITH 73 values<br>of $K^{\pm} \rightarrow \pi^{\pm}$   | 3.2M value is second use of $K^{\pm} \rightarrow 2\pi^0$ rate different  | <sup>8</sup> SMITH<br><sup>7</sup> FORD<br><sup>7</sup> FORD<br>d FORD 70 combi<br>$\pi^{\pm}\pi^{+}\pi^{-}$ rate dif  | 73<br>70<br>67<br>ned w<br>ferenc   | ASPK<br>ASPK<br>CNTR<br>with FOF<br>the is deri   | ±   | • •<br>om SMITH 73 value  |
| $-0.02\pm0.16$ $0.10\pm0.14$ $-0.04\pm0.21$ <sup>7</sup> First FORD 70 <sup>8</sup> SMITH 73 values of $K^{\pm} \rightarrow \pi^{\pm}$ <b>K</b> <sup>±</sup> $\rightarrow \pi^{\pm}\pi^{0}\pi$ Test of <i>CP</i> or <i>VALUE</i> (%)  | 3.2M<br>value is secon<br>ue of $K^{\pm} \rightarrow 2\pi^{0}$ rate differ<br><b>0 RATE DIF</b><br>conservation.   | <sup>8</sup> SMITH<br>7 FORD<br>7 FORD<br>d FORD 70 combi<br>$\pi^{\pm} \pi^{+} \pi^{-}$ rate dif<br>rence.  | 73<br>70<br>67<br>ned w<br>ference  | ASPK<br>ASPK<br>CNTR<br>rith FOF<br>re is deri  | ±<br>RD 67.<br>ived fro                         |   |
| $-0.04 \pm 0.21$ <sup>7</sup> First FORD 70 <sup>8</sup> SMITH 73 values of $K^{\pm} \rightarrow \pi^{\pm}$<br><b>K^{\pm} \rightarrow \pi^{\pm} \pi^{0} \pi<br/>Test of <i>CP</i> of <i></i></b> | 3.2M<br>value is secon<br>ue of $K^{\pm} \rightarrow 2\pi^{0}$ rate differ<br><b>0 RATE DIF</b><br>conservation.   | <sup>8</sup> SMITH<br>7 FORD<br>7 FORD<br>d FORD 70 combin<br>$\pi^{\pm}\pi^{+}\pi^{-}$ rate difference.<br>FERENCE/AVE  | 73<br>70<br>67<br>ned w<br>ference  | ASPK<br>ASPK<br>CNTR<br>ith FOF<br>ith FOF<br>ith FOF   | ±<br>RD 67.<br>ived fro                         |   |
| $-0.02 \pm 0.16$ $0.10 \pm 0.14$ $-0.04 \pm 0.21$ <sup>7</sup> First FORD 70 <sup>8</sup> SMITH 73 valu<br>of $K^{\pm} \rightarrow \pi^{\pm}$ <b>K</b> <sup>±</sup> $\rightarrow \pi^{\pm} \pi^{0} \pi$ Test of <i>CP</i> c<br><u>VALUE (%)</u> <b>0.0 ±0.6 OUR</b><br>0.08 ± 0.58  | 3.2M<br>value is secon<br>ue of $K^{\pm} \rightarrow 2\pi^{0}$ rate differ<br><b>0 RATE DIF</b><br>conservation.   | <sup>8</sup> SMITH<br>7 FORD<br>7 FORD<br>d FORD 70 combint<br>$\pi^{\pm}\pi^{+}\pi^{-}$ rate difference.  | 73<br>70<br>67<br>ned w<br>ference<br><b>RAC</b><br>73  | ASPK<br>ASPK<br>CNTR<br>rith FOF<br>re is deri  | ±<br>RD 67.<br>ived fro                         |   |
| $-0.02 \pm 0.16$ $0.10 \pm 0.14$ $-0.04 \pm 0.21$ <sup>7</sup> First FORD 70 <sup>8</sup> SMITH 73 values of $K^{\pm} \rightarrow \pi^{\pm}$ <b>K</b> <sup>±</sup> $\rightarrow \pi^{\pm} \pi^{0} \pi$ Test of <i>CP</i> of <i>CNLUE</i> (%) <b>0.0 ± 0.6 OUR</b> $0.08 \pm 0.58$ $-1.1 \pm 1.8$ <b>K</b> <sup>±</sup> $\rightarrow \pi^{\pm} \pi^{0}$ First of <i>CP</i> of                        | 3.2M<br>value is secon<br>ue of $K^{\pm} \rightarrow \infty$<br>$2\pi^0$ rate differ<br>on <b>RATE DIF</b><br>conservation.<br><u>EVTS</u><br><b>AVERAGE</b><br>1802   | <sup>8</sup> SMITH<br>7 FORD<br>7 FORD<br>d FORD 70 combin<br>$\pi^{\pm}\pi^{+}\pi^{-}$ rate difference.<br>FERENCE/AVE<br>SMITH<br>HERZO<br>ERENCE/AVERA  | 73<br>70<br>67<br>med w<br>ference<br><b>RAG</b><br>73<br>69  | ASPK<br>ASPK<br>CNTR<br>with FOF<br>the is derived<br><b>E</b><br><u>TECN</u><br>ASPK<br>OSPK   | ±<br>RD 67.<br>ived fro                         |   |
| $-0.02 \pm 0.16$ $0.10 \pm 0.14$ $-0.04 \pm 0.21$ <sup>7</sup> First FORD 70 <sup>8</sup> SMITH 73 valu<br>of $K^{\pm} \rightarrow \pi^{\pm}$ <b>K</b> <sup>±</sup> $\rightarrow \pi^{\pm} \pi^{0} \pi$ Test of <i>CP</i> of<br><i>VALUE</i> (%) <b>0.0 ±0.6 OUR</b><br>0.08 \pm 0.58<br>-1.1 ±1.8 <b>K</b> <sup>±</sup> $\rightarrow \pi^{\pm} \pi^{0}$ F<br>Test of <i>CPT VALUE</i> (%)  | 3.2M<br>value is secon<br>ue of $K^{\pm} \rightarrow \infty$<br>$2\pi^0$ rate differ<br>onservation.<br><u>EVTS</u><br>AVERAGE<br>1802<br>RATE DIFFE   | <sup>8</sup> SMITH<br><sup>7</sup> FORD<br><sup>7</sup> FORD<br><sup>d</sup> FORD 70 combin<br>$\pi^{\pm}\pi^{+}\pi^{-}$ rate difference.<br><b>FERENCE/AVER</b><br><u>DOCUMENT ID</u><br>SMITH<br>HERZO<br><b>ERENCE/AVER</b><br><u>DOCUMENT ID</u>   | 73<br>70<br>67<br>med w<br>ference<br><b>ERAC</b><br>73<br>69   | ASPK<br>ASPK<br>CNTR<br>rith FOF<br>the is derived<br>SE<br><u>TECN</u><br>ASPK<br>OSPK   | ±<br>RD 67.<br>ived fro                         |   |
| $-0.02 \pm 0.16$ $0.10 \pm 0.14$ $-0.04 \pm 0.21$ <sup>7</sup> First FORD 70 <sup>8</sup> SMITH 73 values of $K^{\pm} \rightarrow \pi^{\pm}$ <b>K</b> <sup>±</sup> → $\pi^{\pm}\pi^{0}\pi$ Test of <i>CP</i> of <i>CNLUE</i> (%) <b>0.0 ± 0.6 OUR</b> 0.08 ± 0.58 $-1.1 \pm 1.8$ <b>K</b> <sup>±</sup> → $\pi^{\pm}\pi^{0}$ F   | 3.2M<br>value is secon<br>ue of $K^{\pm} \rightarrow \infty$<br>$2\pi^0$ rate differ<br>onservation.<br><u>EVTS</u><br>AVERAGE<br>1802<br>RATE DIFFE   | <sup>8</sup> SMITH<br>7 FORD<br>7 FORD<br>d FORD 70 combin<br>$\pi^{\pm}\pi^{+}\pi^{-}$ rate difference.<br>FERENCE/AVE<br>SMITH<br>HERZO<br>ERENCE/AVERA  | 73<br>70<br>67<br>med w<br>ference<br><b>ERAC</b><br>73<br>69   | ASPK<br>ASPK<br>CNTR<br>with FOF<br>the is derived<br><b>E</b><br><u>TECN</u><br>ASPK<br>OSPK   | ±<br>RD 67.<br>ived fro                         |   |
| $\begin{array}{c} -0.02 \pm 0.16 \\ 0.10 \pm 0.14 \\ -0.04 \pm 0.21 \end{array}$<br>7 First FORD 70<br>8 SMITH 73 valued of $K^{\pm} \rightarrow \pi^{\pm} \pi^{0} \pi$<br>Test of CP of  | 3.2M<br>value is secon<br>ue of $K^{\pm} \rightarrow 2\pi^{0}$ rate differ<br><b>0</b> RATE DIF<br>conservation.<br><u>EVTS</u><br>AVERAGE<br>1802<br>RATE DIFFE<br>conservation.  | <sup>8</sup> SMITH<br><sup>7</sup> FORD<br><sup>7</sup> FORD<br><sup>d</sup> FORD 70 combin<br>$\pi^{\pm}\pi^{+}\pi^{-}$ rate difference.<br><b>FERENCE/AVER</b><br><u>DOCUMENT ID</u><br>SMITH<br>HERZO<br><b>ERENCE/AVER</b><br><u>DOCUMENT ID</u>   | 73<br>70<br>67<br>med w<br>ference<br><b>ERAC</b><br>73<br>69<br><b>AGE</b><br>69                                       | ASPK<br>ASPK<br>CNTR<br>rith FOF<br>the is derived<br>SE<br><u>TECN</u><br>ASPK<br>OSPK   | ±<br>RD 67.<br>ived fro                         |   |
| $-0.02 \pm 0.16$ $0.10 \pm 0.14$ $-0.04 \pm 0.21$ <sup>7</sup> First FORD 70 <sup>8</sup> SMITH 73 value<br>of $K^{\pm} \rightarrow \pi^{\pm}$<br><b>K</b> <sup>±</sup> $\rightarrow \pi^{\pm} \pi^{0} \pi$<br>Test of <i>CP</i> c<br><u>VALUE (%)</u><br><b>0.0 ± 0.6 OUR</b><br>0.08 \pm 0.58<br>-1.1 ± 1.8<br><b>K</b> <sup>±</sup> $\rightarrow \pi^{\pm} \pi^{0}$ F<br>Test of <i>CPT</i><br><u>VALUE (%)</u><br><b>0.8 ± 1.2</b><br><b>K</b> <sup>±</sup> $\rightarrow \pi^{\pm} \pi^{0} \gamma$<br>Test of <i>CP</i> c   | 3.2M<br>value is secon<br>ue of $K^{\pm} \rightarrow 2\pi^{0}$ rate differ<br><b>0</b> RATE DIF<br>conservation.<br><u>EVTS</u><br>AVERAGE<br>1802<br>RATE DIFFE<br>conservation.  | <sup>8</sup> SMITH<br>7 FORD<br>7 FORD<br>d FORD 70 combin<br>$\pi^{\pm}\pi^{+}\pi^{-}$ rate difference.<br>FERENCE/AVER<br><u>DOCUMENT ID</u><br>SMITH<br>HERZO<br>ERENCE/AVERA<br><u>DOCUMENT ID</u><br>HERZO  | 73<br>70<br>67<br>ned w<br>ference<br><b>RAG</b><br>73<br>69<br><b>AGE</b><br>69<br><b>RAGE</b>                         | ASPK<br>ASPK<br>CNTR<br>with FOF<br>the is derived<br>TECN<br>ASPK<br>OSPK<br>TECN<br>OSPK  | ±<br>RD 67.<br>ived fro<br><u>CHG</u><br>±      | om SMITH 73 value   |
| $\begin{array}{c} -0.02 \pm 0.16 \\ 0.10 \pm 0.14 \\ -0.04 \pm 0.21 \end{array}^{7} First FORD 70 \\ {}^{8} SMITH 73 valued of K^{\pm} \rightarrow \pi^{\pm} \pi^{0} \pi \\ Test of CP control CP $  | 3.2M<br>value is secon<br>ue of $K^{\pm} \rightarrow \infty$<br>$2\pi^{0}$ rate differ<br><b>0 RATE DIF</b><br>conservation.<br><u>EVTS</u><br><b>AVERAGE</b><br>1802<br><b>RATE DIFFE</b><br>conservation.<br><b>RATE DIFFE</b><br>conservation.<br><u>EVTS</u>                   | <sup>8</sup> SMITH<br>7 FORD<br>7 FORD<br>d FORD 70 combin<br>$\pi^{\pm}\pi^{+}\pi^{-}$ rate difference.<br>FERENCE/AVE<br><u>DOCUMENT ID</u><br>SMITH<br>HERZO<br>ERENCE/AVER<br>DOCUMENT ID<br>HERZO   | 73<br>70<br>67<br>ned w<br>ference<br><b>RAG</b><br>73<br>69<br><b>AGE</b><br>69<br><b>RAGE</b>                         | ASPK<br>ASPK<br>CNTR<br>ith FOF<br>is deri<br><b>E</b><br><u>TECN</u><br>ASPK<br>OSPK<br><u>TECN</u>  | ±<br>2D 67.<br>ived fro<br><u>CHG</u><br>±      | om SMITH 73 value   |
| $\begin{array}{c} -0.02 \pm 0.16 \\ 0.10 \pm 0.14 \\ -0.04 \pm 0.21 \end{array}^{7} \text{ First FORD 70} \\ ^{8} \text{ SMITH 73 valued for } \pi^{\pm} \rightarrow \pi^{\pm} \pi^{0} \pi \\ \text{ Test of } CP \text{ centre } \pi^{\pm} \\ \mathbf{K}^{\pm} \rightarrow \pi^{\pm} \pi^{0} \pi \\ \text{ Test of } CP \text{ centre } \pi^{0} \\ 0.0 \pm 0.6 \text{ OUR} \\ 0.08 \pm 0.58 \\ -1.1 \pm 1.8 \\ \mathbf{K}^{\pm} \rightarrow \pi^{\pm} \pi^{0} \\ \text{ Test of } CP \\ \text{ VALUE (\%)} \\ \mathbf{0.8 \pm 1.2} \\ \mathbf{K}^{\pm} \rightarrow \pi^{\pm} \pi^{0} \\ \mathbf{\chi}_{LUE (\%)} \\ \mathbf{0.9 \pm 3.3 \text{ OUR AV}} \\ 0.8 \pm 5.8 \\ \end{array}$   | 3.2M<br>value is secon<br>ue of $K^{\pm} \rightarrow \infty$<br>$2\pi^{0}$ rate differ<br>onservation.<br><u>EVTS</u><br><b>AVERAGE</b><br>1802<br><b>RATE DIFFE</b><br>conservation.<br><b>EVTS</b><br><b>FRATE DIFFE</b><br>conservation.<br><u>EVTS</u><br><b>FRAGE</b><br>2461 | <sup>8</sup> SMITH<br><sup>7</sup> FORD<br><sup>7</sup> FORD<br><sup>1</sup> FORD 70 combin<br>$\pi^{\pm} \pi^{+} \pi^{-}$ rate difference.<br><b>FERENCE/AVER</b><br><u>DOCUMENT ID</u><br>SMITH<br>HERZO<br><b>FERENCE/AVER</b><br><u>DOCUMENT ID</u><br>HERZO<br><b>FERENCE/AVER</b><br><u>DOCUMENT ID</u><br>SMITH | 73<br>70<br>67<br>ned w<br>ference<br><b>ERAC</b><br>73<br>69<br><b>AGE</b><br>69<br><b>RAGE</b><br>76                  | ASPK<br>ASPK<br>CNTR<br>ith FOF<br>is deri<br><b>E</b><br><u>TECN</u><br>OSPK<br><u>TECN</u><br>OSPK  | ±<br>RD 67.<br>ived fro<br><u>CHG</u><br>±      | om SMITH 73 value<br><u>COMMENT</u><br>Ε <sub>π</sub> 55–90 MeV |
| $-0.02 \pm 0.16$ $0.10 \pm 0.14$ $-0.04 \pm 0.21$ <sup>7</sup> First FORD 70 <sup>8</sup> SMITH 73 valu<br>of $K^{\pm} \rightarrow \pi^{\pm}$<br><b>K</b> <sup>\pm</sup> $\rightarrow \pi^{\pm} \pi^{0} \pi$<br>Test of <i>CP</i> of<br><u>VALUE (%)</u><br><b>0.0 \pm 0.6 OUR</b><br>$0.08 \pm 0.58$<br>$-1.1 \pm 1.8$<br><b>K</b> <sup>\pm</sup> $\rightarrow \pi^{\pm} \pi^{0}$ F<br>Test of <i>CPT</i><br><u>VALUE (%)</u><br><b>0.8 \pm 1.2</b><br><b>K</b> <sup>\pm</sup> $\rightarrow \pi^{\pm} \pi^{0} \gamma$<br>Test of <i>CP</i> of<br><u>VALUE (%)</u><br><b>0.9 \pm 3.3 OUR AV</b>   | 3.2M<br>value is secon<br>ue of $K^{\pm} \rightarrow \infty$<br>$2\pi^{0}$ rate differ<br>onservation.<br><u>EVTS</u><br><b>AVERAGE</b><br>1802<br><b>RATE DIFFE</b><br>conservation.<br><b>EVTS</b><br><b>CRATE DIFFE</b><br>conservation.  | <sup>8</sup> SMITH<br><sup>7</sup> FORD<br><sup>7</sup> FORD<br><sup>d</sup> FORD 70 combin<br>$\pi^{\pm}\pi^{+}\pi^{-}$ rate difference.<br><b>FERENCE/AVER</b><br><u>DOCUMENT ID</u><br>SMITH<br>HERZO<br><b>ERENCE/AVER</b><br><u>DOCUMENT ID</u><br>HERZO<br><b>ERENCE/AVER</b>                                    | 73<br>70<br>67<br>ned w<br>ference<br><b>RAC</b><br>73<br>69<br><b>AGE</b><br>69<br><b>RAGE</b><br>76<br>73<br>76<br>73 | ASPK<br>ASPK<br>CNTR<br>ith FOF<br>is deri<br><b>E</b><br><u>TECN</u><br>ASPK<br>OSPK<br><u>TECN</u><br>OSPK<br><u>TECN</u><br>WIRE<br>ASPK | ±<br>RD 67.<br>ived fro<br><u>CHG</u><br>±<br>± | om SMITH 73 value   |